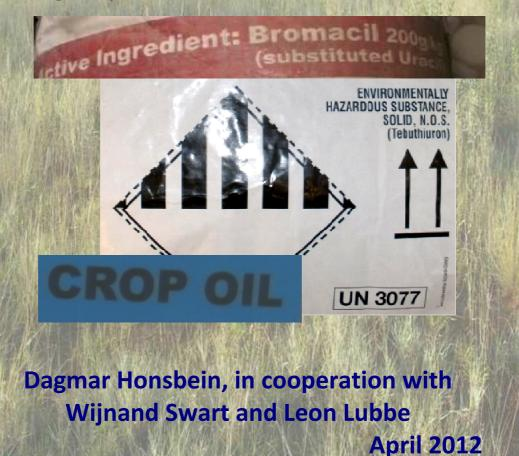
Meat Board of Namibia

## Evaluation on possible environmental effects of the generic arboricides Tebuthiuron and Bromacil under Namibian conditions

**Desktop Study** 



## **Final Report**

### **Desk Top Study on the**

Evaluation of studies previously conducted on possible environmental effects of the arboricides *Tebuthiuron* and *Bromacil* the applicability of results of such studies to Namibian conditions and recommendations for future research interventions.

#### A study conducted on behalf of the Meat Board of Namibia.

### Disclaimer

This work is a product of the authors of the report carried out on behalf of the Meat Board of Namibia. The findings, interpretations and conclusions expressed in the this report do not necessarily reflect the views of the Meat Board of Namibia.

### **Rights and Permissions**

This work is licensed under a Creative Commons License. Any part of this publication may be reproduced for educational or non-commercial purposes provided the source is acknowledged. No part of this publication may be used in any form for commercial purposes with the prior written consent of the copyright holder.

> Prepared by Dagmar Honsbein (author and editor) in cooperation with Prof. Wijnand Swart and Leon Lubbe

### April 2012

Desk Top Study on the "Evaluation of studies previously conducted on possible environmental effects of the arboricides *Tebuthiuron* and *Bromacil* the applicability of results of such studies to Namibian conditions and recommendations for future research interventions."

#### PURPOSE

Evaluation of studies previously conducted on possible environmental effects of the arboricides *Tebuthiuron* and *Bromacil* the applicability of results of such studies to Namibian conditions and recommendations for future research interventions.

#### **OBJECTIVE**

To evaluate and analyse Environmental Impact Assessments, Ecological Impact Assessments and similar studies conducted elsewhere in the world of both chemicals with focus on results that are transferable to Namibian conditions. Based on the outcome, specific research and investigation approaches are to be recommended to the Meat Board in order to obtain in the shortest possible time and cost efficient manner a clear picture of the environmental effects of arboricides containing the active ingredients *Tebuthiuron* and *Bromacil*.

#### **TARGET REGIONS**

Bush thickening / encroachment mainly occurs in the higher rainfall areas of the country, where livestock production is dominant. The livestock industry, the main economic driver of the Namibian agricultural economy is under threat from continued bush encroachment. While measures to counter bush encroachment are being carried out, the effects of these measures are insufficiently understood. A specific concern is raised with regard to the use of commercially available pesticides, equally when applied manually or by aerial spraying.

#### **CO-ORDINATION OF THE CONSULTANCY:**

The consultancy is co-ordinated by Mrs Dagmar Honsbein, PhD Candidate for Chemical Engineering and Applied Sciences at Aston University, Birmingham, UK. Thesis submitted in December 2011.

Furthermore, Prof. Wijnand Swart, Plant Pathology from the University of the Free State (South Africa) and Mr Leon Lubbe, Chief Researcher of the Ministry of Agriculture, Water and Forestry served as resource persons on environmental and agro-ecological assessment and socio-economic comparisons with other debushing initiatives and rangeland management assessments, respectively.

#### **CONTACT DETAILS:**

Mrs. Dagmar HonsbeinPostal Address:Physical Address:Postal Address:Orion Park No. 8PO Box 86324Klein WindhoekWindhoekTel:+264 81 149 1086 (w) / (0)61 24 2086 (h)Fax:+264 886 34372Email:honsbein@gmail.com

#### **DURATION OF PROJECT:**

Two (2) working months from date of assignment.

## **Table of Contents**

Table of Contents
ABBREVIATIONS AND CONVERSIONS AS WELL AS EXPLANATIONS OF TERMS USED IN THIS STUDY
NAMES OF BUSH, TREE AND PLANT SPECIES USED IN THIS STUDY 12
TABLES
FIGURES
FOREWORD 14
1. EXECUTIVE SUMMARY 15
2. INTRODUCTION AND PURPOSE
3. BACKGROUND AND RELEVANCE
4. OBJECTIVES, BENEFICIARIES AND TERMS OF REFERENCE
4.1. Methodology 20
4.1.1. Specific actions/interventions
5. EFFECTIVENESS OF ARBORICIDE USE IN THE NAMBIA 22
5.1. The bush encroachment problem in Namibia
5.2. Arboricides used prior to 2000
5.2.1. Forms in which arbrocides were available
5.2.2. Methods of application of arbrocides
5.3. Arboricides commonly available currently and their effectiveness
5.4. The effectiveness of "Chinese Arboricide" with active Ingredients – <i>Tebuthiuron</i> , <i>Bromacil</i> and a combination of <i>Tebuthiuron</i> and <i>Bromacil</i>
5.5. Lessons learnt on chosing the active ingredient, and/or mixture of components to treat encroachment bush

6. A	SSESSING THE ENVIRONMENTAL IMPACT CAUSED BY PESTICIDES
6.1.	Description of <i>Tebuthiuron</i>
6.2.	Description of <i>Bromacil</i>
	The long term effects of selected arboricides on non-target plant species, ially grass and protected bush or tree species
6.4.	The effects of selected arboricides on livestock (namely cattle, sheep and goats) 36
6.5.	The long term effects of selected arboricides on wild mammals
	The effects of selected arboricides on birds and non-target animals (e.g., ts, carnivores, insects, aquatic organisms)
	The mid to long term accumulation of the active ingredients of selected cides in surface and/or groundwater
arbori	The mid to long term accumulation of the active ingredients of selected cides on non-target plant species, especially grass and protected bush/ tree es
7. TI 4(	HE EFFECT OF THE ACTIVE INGREDIENTS OF SELECTED ARBORICIDES IN SOIL
7.1.	Edaphic Factors Affecting Herbicides 41
7.1.1.	Physico-chemical properties
7.1.2.	Soil texture and structure
7.1.3.	Soil water 42
7.1.4.	Organic matter and clay content 43
7.1.5.	Aeration and porosity 44
7.1.6.	Temperature
7.1.7.	Soil acidity and alkalinity
7.2.	Biological properties of soil
7.2.1.	Microbial Diversity
7.2.2.	Microbial biomass
7.2.3.	Microbial metabolism
7.3.	Degradation of herbicides
7.4.	Persistence of herbicides 51

8. THE EFFECT OF THE ACTIVE INGREDIENTS OF SELECTED ARBORICIDES ON SOIL MICROBIAL ACTIVITY
8.1. Decomposition of organic matter
8.2. Aggregation
8.3. Nitrogen dynamics
8.3.1. Nitrogen fixation
8.3.2. Nitrification and denitrification
8.4. Effect of Pesticides on Soil Enzymes
8.4.1. Dehydrogenase
8.4.2. Phosphatase
8.4.3. Urease
8.4.4. ß-Glucosidase
9. THE EFFECT OF THE ACTIVE INGREDIENTS OF SELECTED ARBORICIDES ON BIOLOGICAL DIVERSITY
9.1. Microbial Community Structure
9.1.1. Impact of pesticides on soil bacteria
9.1.2. Impact of pesticides on fungi
9.1.2.1. Mycorrhizae
9.1.2.2. Pathogens
9.2. Impact of pesticides on soil arthropods
10. BIO-INDICATORS OF THE EFFECTS OF HERBICIDES ON SOIL QUALITY 72
10.1. Soil Enzymes
10.2. Sole Carbon source utilisation patterns / community level physiological profiling 74
10.3. Phospho-lipid Fatty Acid analysis (PLFA) or Fatty Acid Methyl Ester (FAME) analysis 74
10.4. PCR-based methods
10.4.1. Denaturing gradient gel electrophoresis (DGGE) analysis
10.4.2. Terminal restriction fragment length polymorphism - (T-RFLP) analysis76
10.5. Ergosterol

11. THE IMPACT OF SELECTED ARBORICIDES ON AIR QUALITY
12. TOXICITY LEVELS OF SELECTED ARBORICIDES TO OTHER CHEMICALS USED IN AGRICULTURE
13. SOCIO-ECONOMIC IMPACT ASSESSMENT IN THE AGRICULTURAL SECTOR . 79
14. SUMMARY OF RESULTS, CONCLUSIONS AND RECOMMENDATIONS ON A WAY FORWARD
15. RISKS FROM PESTICIDE / ARBORICIDE USE
15.1. Effect on non-target species
15.2. Occupational and residential exposure; Human risk assessment
15.3. Safety Precautions
15.3.1. Protective precaution for workers
15.3.2. Medical treatment procedures (antidotes) 88
15.3.3. Handling, storage and disposal 88
15.4. Environmental
16. ASSUMPTIONS UNDERPINNING THE RESULTS OF THE DESKTOP STUDY 89
16.1. Data Accuracy
17. EXPECTED IMPACT
18. RELEVANT REFERENCES
18.1. Publications relating to bush encroachment, ecological systems and treatment of bush encroachment in Namibia
18.2. Publications relating to the effect of arboricides on soil health and microbial diversity
18.3. Publications and references relating to the use of pesticides, their active ingredients and the impact on the environment

# ABBREVIATIONS AND CONVERSIONS AS WELL AS EXPLANATIONS OF TERMS USED IN THIS STUDY

- EC European Commission or Council
- EU Directive European Union Directive 91/414 and product withdrawal process: the directive regulates the registration, sale and approval of plant protection products in the European Union. This directive is in accordance with EC directive 91/414/EEC (Directive) (1) and regulates (through EU Regulation 304/2003) the use of active ingredients in pesticides for their risk or harm to human health and the environment. Through Regulation 304/2003 certain active ingredients will come off the EU market according to a three pronged classification system, i.e. essential use exemptions, actives not supported by pesticide industry and superseded and obsolete. Bromacil is classified as 'essential use exempted [1]'. However, Tebuthiuron is classified as 'actives not supported by pesticide industry [1]'.
- Essential Uses EC has granted a 'derogation' or exemption for what farmers and growers in the EU convinced the regulators are essential uses.
- [1] = Hazard Tebuthiuron and bromacil according to EC Regulation 304/2003 are hazard flagged active chemical ingredients due to their registration for use in countries outside the EU. These pesticides are hazardous according to the government and institutional sources as noted in the PAN North American database (<u>www.pesticideinfo.org</u>) or are WHO Class I pesticides.
- UN United Nations
- WHO World Health Organisation of the UN
- FAO Food and Agricultural Organisation of the UN
- SANAS South African National Accreditation System: is recognised as the South African single national accreditation body that give formal recognition that laboratories, certification bodies, inspection bodies, proficiency testing scheme providers and good laboratory practice test facilities are competent to carry out specific tests. Accreditation is done according to various ISO standards.
- SABS South African Bureau of Standards: is a South African statutory body for the promotion and maintenance of standardisation and quality in connection with commodities and rendering of commercial services, among others, with regard to tests and certifies products and services to standards.
- ISO International Standards Organisation

- IUPAC International Union of Pure and Applied Chemistry: the world authority on chemical nomenclature, terminology, standardised methods for measurement, atomic weights and other critically evaluated data.
- VTT Technical Research Centre of Finland
- EPA Environmental Protection Agency: protects the environment through licensing, enforcement and monitoring activities; most European countries and the USA have such EPA to classify hazards and concerns for human health and the environment when pesticides, inert ingredients or chemical substances are deployed, irrespective of the country where it is or will be deployed.
- Inerts Commercial pesticides / herbicide products generally contain one or more ingredients. An inert ingredient or inert is anything added to the product other than an active ingredient or substance. According to EPA, also inerts are classified. Inerts of toxicological concern were placed on List 1. Potentially toxic inerts / high priority for testing were placed on List 2. Inerts of unknown toxicity were placed on List 3, and inerts of minimal concern were placed on List 4.
- PLFA Phospho-lipid Fatty Acid: are the main components of the membrane (essentially the skin) of all microbes; PLFA analysis provides direct information on the entire microbial community in three key areas, i.e. viable (living) biomass, community composition or population 'fingerprint', and microbial activity
- FAME Fatty Acid Methyl Ester: every micro-organism has its specific FAME profile (microbial 'fingerprint'); FAME analysis is used as a tool for microbial source tracking
- CLPP Community Level Physiological Profile: a method used for assessing relative change in microbial communities in specific substrates by e.g. measuring the microbial O<sub>2</sub> consumption or CO<sub>2</sub> production
- DGGE Denaturing Gradient Gel Electrophoresis: is a DNA-based technique which generates a genetic profile or 'fingerprint' of the microbial community; in this way the dominant members of the microbial population can also be established
- VAM Vesicular arbuscular mycorrhizae: specific fungi species which may influence the growth and nutrient uptake of rootstocks of plant and/or cultivar species
- PCA principal component analysis: is a useful statistical technique, based on specified mathematical procedures, for finding patterns in data of high dimension, like microbial life
- PCR Polymerase Chain Reaction: is a scientific technique in molecular biology to amplify a single or a few copies of a piece of DNA across several orders of magnitude, generating thousands to millions of copies of particular DNA sequence.

- T-RFLP Terminal Restriction Fragment Length Polymorphism: is a molecular biology technique for profiling of microbial communities based on a position of a restriction site closest to a labelled end of an amplified gene. The method is based on digesting a mixture of PCR amplified variants of a single gene using one or more restriction enzymes and detecting the size of each of the individual resulting terminal fragments using a DNA sequencer. The result is a graph image where the X-axis represents the sizes of the fragment and the Y-axis represents their fluorescence intensity.
- DHA Dehydrogenase Activity: enzymatic catalysis whereby hydrogen is removed from a substrate and the transfer of hydrogen to an acceptor in an oxidation-reduction reaction.
- LD<sub>50</sub> lethal dose 50% or sometimes also referred to as the 'median lethal dose': is essentially the amount that can be expected to cause death in half (i.e. 50%) of a group of some particular animal species when entering the animal's body by a particular route through swallowing, skin absorbtion or injection. When quoting an LD50 the information must include the substance, the route of entry and the animal species, e.g. Bromocil has an oral LD<sub>50</sub> of >193.3 µg/bee over 48 hours.
- LC<sub>50</sub> lethal concentration 50%: is a measure for acute toxicity by inhalation; the LC<sub>50</sub> is essentially the concentration of a substance that can be expected to cause death in half (i.e. 50%) of a group of some particular species when entering the body over a specified period of time, through breathing it in. It is reported as milligrammes of a substance per cubic metre (or litre) of the atmosphere to which the animal is exposed for the specified time. Generally, no account is taken of body weight when comparing values for different species. The LC<sub>50</sub> of a substance should state the duration and species, e.g. Bromocil LC<sub>50</sub> (rainbow trout 96-hour) 36 mg/l.
- t <sup>1</sup>/<sub>2</sub> or DT50 half-life: is the period of time it takes for the amount of substance (in this case the active ingredient) undergoing decay to decrease by half through natural processes
- TE/ha Tree Equivalent unit per hectare; 1 TE is a bush of 1.5m high, with a stem diameter at knee-height of 15 cm; thus, a bush of 3m height is 2 TEs.
- EoP End of Period: denotes the end of a field research period for statisital purposes
- lb/ac pound per acre
- kg/ha kilogramme per hectare
- 1.12 kg/ha = 1 lb/ac
- $1 \text{ lb/ac} = \frac{1}{2} \text{ x ppm}$

- ppm parts per million (an expression of chemical concentration on volumetric basis); may also be expressed as mg/l
- g/g and mg/l gramme per litre and milligramme per litre

ppm x 2 = 1 lb/ac

- ppb parts per billion; an expression of chemical concentration on volumetric basis
- cm centimetre
- mg/kg milligramme active ingredient (e.g. tebuthiuron or bromacil) per kilogramme of body weight
- mg/kg/day milligramme active ingredient (e.g. tebuthiuron or bromacil) per kilogramme of body weight fed or ingested per day
- μg g<sup>-1</sup> microgramme active ingredient (e.g. tebuthiuron or bromacil) per gramme of soil; an expression of concentration on weight basis
- C carbon
- P phosphorus
- S sulphur
- N nitrogen
- K potassium
- O / O<sub>2</sub> oxygen
- CO<sub>2</sub> carbon dioxide

# NAMES OF BUSH, TREE AND PLANT SPECIES USED IN THIS STUDY

Acacia reficiens       Red thorn         Acacia melifiera subsp. detinens       Black thorn         Acacia rubescens       Blue thorn, Yellow bark Acacia, withaak         Acacia fleckii       Sand-veld Acacia, geelhaak         Acacia luederitzii       Kalahari Acacia         Acacia hebeclada ssp. hebeclada       Candle-pod Acacia         Acacia hereroensis       Mountain thorn         Acacia baltrunca *       Shepherd's tree (protected specie)         Boscia albitrunca *       Shepherd's tree (protected specie)         Combretum apiculatum       Kudu bush         Combretum hereroense       Mouse eared Combretum         Combretum imberbe *       Leadwood (protected specie)         Corton spp.       Groton species, typically the lavender Croton and Rough-leaved Croton         Dichrostachys cinerea       Sickle thorn         Erethia alba       White puzzle bush         Euclea undulate <td< th=""><th>Botanical Name</th><th>Common Name used in Namibia</th></td<>	Botanical Name	Common Name used in Namibia
Acacia erubescensBlue thorn, Yellow bark Acacia, withaakAcacia fleckiiSand-veld Acacia, geelhaakAcacia fleckiiKalahari AcaciaAcacia newbrowniiWater thorn, soetdoringAcacia nebeclada ssp. hebecladaCandle-pod AcaciaAcacia hebeclada ssp. hebecladaCandle-pod AcaciaAcacia hereroensisMountain thornAcacia hereroensisMountain thornAcacia hereroensisMountain thornAcacia tortilisUmbrella thornBurkea africana *Burkea, Sandsering (protected specie)Boscia albitrunca *Shepherd's tree (protected specie)Colophospermum mopane *Mopane (protected)Combretum apiculatumKudu bushCombretum apiculatumKudu bushCombretum imberbe *Leadwood (protected specie)Consp.Gur bearing bush; Balsambaum speciesCroton spp.Gur bearing bush; Balsambaum speciesCroton spp.Goron and Rough-leaved CrotonDichapetalum cymosumPoison Leaf / GifblaarDichrostachys cinereaSickle thornErethia albaWhite puzzle bushEuclea undulateMountain ebony, common guarriGrewia flavaWild rasinMundula sericeaSilvebushNicotiana glaucumWild TobaccoOlea europaea ssp. AfricanaWild olive (protected specie)Phaeoptilum spinosumBritte thornProsopis spp.Mesquite speciesRhigozum trichotomumThree thornMundulea sericeaSilverbushNicotiana glaucumWil	Acacia reficiens	Red thorn
Acacia fleckiiSand-veld Acacia, geelhaakAcacia luederitziiKalahari AcaciaAcacia luederitziiWater thorn, soetdoringAcacia hebeclada ssp. hebecladaCandle-pod AcaciaAcacia hereroensisMountain thornAcacia hereroensisMountain thornAcacia karooSweet thornAcacia hereroensisUmbrella thornBurkea africana*Burkea, Sandsering (protected specie)Boscia albitrunca*Shepherd's tree (protected specie)Catophractes alexandriTrumpet thorn, rattlepod, GhabbabosColophospermum mopane*Moyane (protected specie)Combretum apiculatumKudu bushCombretum imberbe*Leadwood (protected specie)Commiphora spp.Gum bearing bush; Balsambaum speciesCroton spp.Croton species, typically the lavender Croton and Rough-leaved CrotonDichostachys cinereaSickle thornErethia albaWhite puzzle bushEuclea undulateMountain ebony, common guarriGrewia flavaWild rasinGrewia flavaWild rasinMundulea sericeaSilverbushNicotiana glaucumWild olive (protected specie)Olea europaea ssp. africanaWild olive (protected specie)Piasopii spp.Mesquite speciesRhayten senegalensisConfetti spike thornFurtia albaWhite puzzle bushEuclea undulateMountain ebony, common guarriGrewia flavaWild rasinGrewia flavaWild robaccoOlea europaea ssp. africanaWild vild olive (prot	Acacia mellifera subsp. detinens	Black thorn
Acacia luederitziiKalahari AcaciaAcacia newbrowniiWater thorn, soetdoringAcacia hebeclada ssp. hebecladaCandle-pod AcaciaAcacia hereroensisMountain thornAcacia karooSweet thornAcacia tortilisUmbrella thornBurkea africana *Burkea, Sandsering (protected specie)Boscia albitrunca *Shepherd's tree (protected specie)Catophractes alexandriTrumpet thorn, rattlepod, GhabbabosColophospermum mopane *Mopane (protected)Combretum apiculatumKudu bushCombretum imberbe *Leadwood (protected specie)Contrating and the speciesGum bearing bush; Balsambaum speciesCroton spp.Gum bearing bush; Balsambaum speciesCroton spp.Croton species, typically the lavender Croton and Rough-leaved CrotonDichapetalum cymosumPoison Leaf / GifblaarDichrostachys cinereaSickle thornErethia albaWhite puzzle bushEuclea undulateMountain ebony, common guarriGrewia flavascensRough-leaved raisinLycium spp.Honey thorn speciesMaytenus senegalensisConfetti spike thornMundulea sericeaSilverbushNicotana glaucumWild TobaccoOlea europaea ssp. africanaWild TobaccoPhaeopitium spinosumBrittle thornProsopis spp.Mesquite speciesRhigozum trichotomumThree thornRhus andothiiBitter KareeTarchonanthus camphoratusCanphor bushTerminalia sericeaSilver clust	Acacia erubescens	Blue thorn, Yellow bark Acacia, withaak
Acacia newbrowniiWater thorn, soetdoringAcacia hebeclada ssp. hebecladaCandle-pod AcaciaAcacia hereroensisMountain thornAcacia karooSweet thornAcacia tortilisUmbrella thornBurkea africana *Burkea, Sandsering (protected specie)Boscia albitrunca *Shepherd's tree (protected specie)Catophractes alexandriTrumpet thorn, rattlepod, GhabbabosColophospermum mopane *Mopane (protected)Combretum apiculatumKudu bushCombretum hereroenseMouse eared CombretumCombretum imberbe *Leadwood (protected specie)Conspertum composeGum bearing bush; Balsambaum speciesCroton spp.Croton species, typically the lavender Croton and Rough-leaved CrotonDichapetalum cymosumPoison Leaf / GifblaarDichostachys cinereaSickle thornEuclea undulateMountain ebony, common guarriGrewia flavaWild rasinGrewia flavaWild rasinLycium spp.Honey thorn speciesMundula sericeaSilverbushNicotiana glaucumWild TobaccoOlea europaea ssp. africanaBiftet thornProsopis spp.Mesquit speciesPhaeoptilum spinosumBiftet KareePhaeoptilum spinosumBifter KareeRhigozum trichotomumThree thornRhigozum trichotomumThree thornRhigozum trichotomumThree thornRhugu and thiBifter KareeTarchonanthus camphoratusCale purple pod terminalia	Acacia fleckii	Sand-veld Acacia, geelhaak
Acacia hebeclada ssp. hebeclada       Candle-pod Acacia         Acacia hereroensis       Mountain thorn         Acacia karoo       Sweet thorn         Acacia tortilis       Umbrella thorn         Burkea africana *       Burkea, Sandsering (protected specie)         Boscia albitrunca *       Shepherd's tree (protected specie)         Catophractes alexandri       Trumpet thorn, rattlepod, Ghabbabos         Colophospermum mopane *       Mopane (protected)         Combretum hereroense       Mouse eared Combretum         Combretum imberbe *       Leadwood (protected specie)         Corton spp.       Groton species, typically the lavender Croton and Rough-leaved Croton         Dichapetalum cymosum       Poison Leaf / Gifblaar         Dichrostachys cinerea       Sickle thorn         Euclea undulate       Mountain ebony, common guarri         Grewia flava       Wild rasin         Grewia flava       Wild rasin         Mytenus senegalensis       Confetti spike thorn         Nicotiana glaucum       Wild Tobacco         Olea europaea ssp. africana       Wild Tobacco         Phaeoptilum spinosum       Brittle thorn         Prosopis spp.       Mesquite species         Rhigozum trichotomum       Three thorn         Rhigozum trichotomum	Acacia luederitzii	Kalahari Acacia
Acacia hereroensisMountain thornAcacia karooSweet thornAcacia karooSweet thornAcacia tortilisUmbrella thornBurkea africana *Burkea, Sandsering (protected specie)Boscia albitrunca *Shepherd's tree (protected specie)Catophractes alexandriTrumpet thorn, rattlepod, GhabbabosColophospermum mopane *Mopane (protected)Combretum apiculatumKudu bushCombretum imberbe *Leadwood (protected specie)Commiphora spp.Gum bearing bush; Balsambaum speciesCroton spp.Croton species, typically the lavender Croton and Rough-leaved CrotonDichapetalum cymosumPoison Leaf / GifblaarDichostachys cinereaSickle thornErethia albaWhite puzzle bushEuclea undulateMountain ebony, common guarriGrewia flavaWild rasinGrewia flavescensRough-leaved raisinLycium spp.Honey thorn speciesMundulea sericeaSilverbushMicotiana glaucumWild TobaccoOlea europaea ssp. africanaWild TobaccoOlea europaea ssp. africanaWild olive (protected specie)Phaeoptilum spinosumBrittle thornProsopis spp.Mesquite speciesRhus marlothiiBitter KareeTarchonanthus camphoratusCamphor bushErerninalia sericeaSilver cluster terminaliaTerminalia sericeaSilver cluster terminaliaTerminalia sericeaSilver cluster terminalia	Acacia newbrownii	Water thorn, soetdoring
Acacia karooSweet thornAcacia tortilisUmbrella thornBurkea africana *Burkea, Sandsering (protected specie)Boscia albitrunca *Shepherd's tree (protected specie)Catophractes alexandriTrumpet thorn, rattlepod, GhabbabosColophospermum mopane *Mopane (protected)Combretum apiculatumKudu bushCombretum inberbe *Leadwood (protected specie)Commiphora spp.Gum bearing bush; Balsambaum speciesCroton spp.Croton species, typically the lavender CrotonDichapetalum cymosumPoison Leaf / GifblaarDichostachys cinereaSickle thornErethia albaWhite puzzle bushEuclea undulateMountain ebony, common guarriGrewia flavaWild rasinMundulea sericeaSilverbushMucotana glaucumWild TobaccoOlea europaea ssp.Mesquite speciesProsopis spp.Mesquite speciesMundulea sericeaSilverbushMicotiana glaucumWild robaccoOlea europaea ssp. africanaWild olive (protected specie)Phaeoptilum spinosumBrittle thornProsopis spp.Mesquite speciesRhus marlothiiBitter KareeTarchonanthus camphoratusCamphor terminaliaTerminalia sericeaSilver cluster terminaliaTerminalia sericeaSilver cluster terminaliaTerminalia prunioidesPurple pod terminalia	Acacia hebeclada ssp. hebeclada	Candle-pod Acacia
Acacia tortilisUmbrella thornBurkea africana *Burkea, Sandsering (protected specie)Boscia albitrunca *Shepherd's tree (protected specie)Catophractes alexandriTrumpet thorn, rattlepod, GhabbabosColophospermum mopane *Mopane (protected)Combretum apiculatumKudu bushCombretum inberbe *Leadwood (protected specie)Commiphora spp.Gum bearing bush; Balsambaum speciesCroton spp.Croton species, typically the lavender Croton and Rough-leaved CrotonDichapetalum cymosumPoison Leaf / GifblaarDichrostachys cinereaSickle thornErethia albaWhite puzzle bushEuclea undulateMountain ebony, common guarriGrewia flavascensRough-leaved raisinMundulea sericeaSilverbushMucotiana glaucumWild TobaccoOlea europaea ssp. africanaWild olive (protected specie)Phaeoptilum spinosumBrittle thornProsopis spp.Mesquite speciesRhus marlothiiBitter KareeTarchonanthus camphoratusCampler bushThree thornThree tornRus marlothiiBitter KareeTarchonanthus camphoratusCampler bushFurninalia sericeaSilver cluster terminaliaTuronalia prunioidesPurple pod terminalia	Acacia hereroensis	Mountain thorn
Burkea africana *Burkea, Sandsering (protected specie)Boscia albitrunca *Shepherd's tree (protected specie)Catophractes alexandriTrumpet thorn, rattlepod, GhabbabosColophospermum mopane *Mopane (protected)Combretum apiculatumKudu bushCombretum imberbe *Leadwood (protected specie)Commiphora spp.Gum bearing bush; Balsambaum speciesCroton spp.Croton species, typically the lavender CrotonDichapetalum cymosumPoison Leaf / GifblaarDichrostachys cinereaSickle thornErethia albaWhite puzzle bushEuclea undulateMough-leaved raisinLycium spp.Honey thorn speciesMaytenus senegalensisConfetti spike thornMundulea sericeaSilverbushNicotiana glaucumWild TobaccoOlea europaea ssp. africanaWild olive (protected specie)Phaeoptilum spinosumBrittle thornProsopis spp.Mesquite speciesRhigozum trichotomumThree thornAndulate sericeaSilverbushNicotiana glaucumWild olive (protected specie)Phaeoptilum spinosumBrittle thornProsopis spp.Mesquite speciesRhigozum trichotomumThree thornRhus marlothiiBitter KareeTarchonanthus camphoratusCamphor bushTerminalia sericeaSilver cluster terminaliaTerminalia prunioidesPurple pod terminalia	Acacia karoo	Sweet thorn
Boscia albitrunca *Shepherd's tree (protected specie)Catophractes alexandriTrumpet thorn, rattlepod, GhabbabosColophospermum mopane *Mopane (protected)Combretum apiculatumKudu bushCombretum inberbe *Leadwood (protected specie)Commiphora spp.Gum bearing bush; Balsambaum speciesCroton spp.Croton species, typically the lavender CrotonDichapetalum cymosumPoison Leaf / GifblaarDichrostachys cinereaSickle thornErethia albaWhite puzzle bushEuclea undulateMountain ebony, common guarriGrewia flavascensRough-leaved raisinLycium spp.Honey thorn speciesMaytenus senegalensisConfetti spike thornMundulea sericeaSilverbushNicotiana glaucumWild TobaccoOlea europaea ssp. africanaWild olive (protected specie)Phaeoptilum spinosumBrittle thornProsopis spp.Mesquite speciesRhigozum trichotomumThree thornRhus marlothiiBitter KareeTarchonanthus camphoratusCamphor bushTerminalia sericeaSilver cluster terminaliaTerminalia prunioidesPurple pod terminalia	Acacia tortilis	Umbrella thorn
Catophractes alexandriTrumpet thorn, rattlepod, GhabbabosColophospermum mopane *Mopane (protected)Combretum apiculatumKudu bushCombretum hereroenseMouse eared CombretumCombretum imberbe *Leadwood (protected specie)Commiphora spp.Gum bearing bush; Balsambaum speciesCroton spp.Croton species, typically the lavender Croton and Rough-leaved CrotonDichapetalum cymosumPoison Leaf / GifblaarDichrostachys cinereaSickle thornErethia albaWhite puzzle bushEuclea undulateMountain ebony, common guarriGrewia flavaWild rasinGrewia flavaSilverbushMundulea sericeaSilverbushNicotiana glaucumWild TobaccoOlea europaea ssp. africanaWild olive (protected specie)Phaeoptilum spinosumBrittle thornProsopis spp.Mesquite speciesRhigozum trichotomumThree thornRhus marlothiiBitter KareeTarchonanthus camphoratusCamphor bushTerminalia sericeaSilver cluster terminaliaType pod terminaliaPurple pod terminalia	Burkea africana *	Burkea, Sandsering (protected specie)
Colophospermum mopane *Mopane (protected)Combretum apiculatumKudu bushCombretum hereroenseMouse eared CombretumCombretum imberbe *Leadwood (protected specie)Commiphora spp.Gum bearing bush; Balsambaum speciesCroton spp.Croton species, typically the lavender Croton and Rough-leaved CrotonDichapetalum cymosumPoison Leaf / GifblaarDichrostachys cinereaSickle thornErethia albaWhite puzzle bushEuclea undulateMountain ebony, common guarriGrewia flavaWild rasinGrewia flavaConfetti spike thornMundulea sericeaSilverbushNicotiana glaucumWild TobaccoOlae europaea ssp. africanaWild olive (protected specie)Phaeoptilum spinosumBrittle thornProsopis spp.Mesquite speciesRhigozum trichotomumThree thornRhus mariothiiBitter KareeTarchonanthus camphoratusCamphor bushTerminalia sericeaSilver cluster terminaliaTerminalia prunioidesPurple pod terminalia	Boscia albitrunca *	Shepherd's tree (protected specie)
Combretum apiculatumKudu bushCombretum hereroenseMouse eared CombretumCombretum imberbe *Leadwood (protected specie)Commiphora spp.Gum bearing bush; Balsambaum speciesCroton spp.Croton species, typically the lavender Croton and Rough-leaved CrotonDichapetalum cymosumPoison Leaf / GifblaarDichrostachys cinereaSickle thornErethia albaWhite puzzle bushEuclea undulateMountain ebony, common guarriGrewia flavescensRough-leaved raisinLycium spp.Honey thorn speciesMaytenus senegalensisConfetti spike thornMundulea sericeaSilverbushNicotiana glaucumWild TobaccoOlea europaea ssp. africanaWild olive (protected specie)Phaeoptilum spinosumBrittle thornProsopis spp.Mesquite speciesRhigozum trichotomumThree thornRhus marlothiiBitter KareeTarchonanthus camphoratusCamphor bushTerminalia sericeaSilver cluster terminaliaTerminalia prunioidesPurple pod terminalia	Catophractes alexandri	Trumpet thorn, rattlepod, Ghabbabos
Combretum imberbeMouse eared CombretumCombretum imberbe *Leadwood (protected specie)Commiphora spp.Gum bearing bush; Balsambaum speciesCroton spp.Croton species, typically the lavender Croton and Rough-leaved CrotonDichapetalum cymosumPoison Leaf / GifblaarDichrostachys cinereaSickle thornErethia albaWhite puzzle bushEuclea undulateMountain ebony, common guarriGrewia flavaWild rasinGrewia flavaConfetti spike thornLycium spp.Honey thorn speciesMaytenus senegalensisConfetti spike thornNicotiana glaucumWild TobaccoOlea europaea ssp. africanaWild olive (protected specie)Phaeoptilum spinosumBrittle thornProsopis spp.Mesquite speciesRhigozum trichotomumThree thornRhus marlothiiBitter KareeTarchonanthus camphoratusCamphor bushTerminalia sericeaSilver cluster terminaliaTerminalia prunioidesPurple pod terminalia	Colophospermum mopane *	Mopane (protected)
Combretum imberbe *Leadwood (protected specie)Commiphora spp.Gum bearing bush; Balsambaum speciesCroton spp.Croton species, typically the lavender Croton and Rough-leaved CrotonDichapetalum cymosumPoison Leaf / GifblaarDichrostachys cinereaSickle thornErethia albaWhite puzzle bushEuclea undulateMountain ebony, common guarriGrewia flavaWild rasinGrewia flavescensRough-leaved raisinLycium spp.Honey thorn speciesMaytenus senegalensisConfetti spike thornNicotiana glaucumWild TobaccoOlea europaea ssp. africanaWild olive (protected specie)Phaeoptilum spinosumBrittle thornProsopis spp.Mesquite speciesRhigozum trichotomumThree thornRhus marlothiiBitter KareeTarchonanthus camphoratusCamphor bushTerminalia sericeaSilver cluster terminaliaTerminalia prunioidesPurple pod terminalia	Combretum apiculatum	Kudu bush
Commiphora spp.Gum bearing bush; Balsambaum speciesCroton spp.Croton species, typically the lavender Croton and Rough-leaved CrotonDichapetalum cymosumPoison Leaf / GifblaarDichrostachys cinereaSickle thornErethia albaWhite puzzle bushEuclea undulateMountain ebony, common guarriGrewia flavaWild rasinGrewia flavascensRough-leaved raisinLycium spp.Honey thorn speciesMaytenus senegalensisConfetti spike thornNicotiana glaucumWild olive (protected specie)Phaeoptilum spinosumBrittle thornProsopis spp.Mesquite speciesRhigozum trichotomumThree thornRhus marlothiiBitter KareeTarchonanthus camphoratusCamphor bushTerminalia sericeaSilver cluster terminaliaTerminalia prunioidesPurple pod terminalia	Combretum hereroense	Mouse eared Combretum
Croton spp.Croton species, typically the lavender Croton and Rough-leaved CrotonDichapetalum cymosumPoison Leaf / GifblaarDichrostachys cinereaSickle thornErethia albaWhite puzzle bushEuclea undulateMountain ebony, common guarriGrewia flavaWild rasinGrewia flavescensRough-leaved raisinLycium spp.Honey thorn speciesMaytenus senegalensisConfetti spike thornNicotiana glaucumWild TobaccoOlea europaea ssp. africanaWild olive (protected specie)Phaeoptilum spinosumBrittle thornProsopis spp.Mesquite speciesRhigozum trichotomumThree thornRhus marlothiiBitter KareeTarchonanthus camphoratusCamphor bushTerminalia sericeaSilver cluster terminaliaTerminalia prunioidesPurple pod terminalia	Combretum imberbe *	Leadwood (protected specie)
And Rough-leaved CrotonDichapetalum cymosumPoison Leaf / GifblaarDichrostachys cinereaSickle thornErethia albaWhite puzzle bushEuclea undulateMountain ebony, common guarriGrewia flavaWild rasinGrewia flavescensRough-leaved raisinLycium spp.Honey thorn speciesMaytenus senegalensisConfetti spike thornNicotiana glaucumWild TobaccoOlea europaea ssp. africanaWild olive (protected specie)Phaeoptilum spinosumBrittle thornProsopis spp.Mesquite speciesRhigozum trichotomumThree thornRhus marlothiiBitter KareeTarchonanthus camphoratusCamphor bushTerminalia sericeaSilver cluster terminaliaTerminalia prunioidesPurple pod terminalia	<i>Commiphora</i> spp.	Gum bearing bush; Balsambaum species
Dichapetalum cymosumPoison Leaf / GifblaarDichrostachys cinereaSickle thornErethia albaWhite puzzle bushEuclea undulateMountain ebony, common guarriGrewia flavaWild rasinGrewia flavescensRough-leaved raisinLycium spp.Honey thorn speciesMaytenus senegalensisConfetti spike thornNicotiana glaucumWild TobaccoOlea europaea ssp. africanaWild olive (protected specie)Phaeoptilum spinosumBrittle thornProsopis spp.Mesquite speciesRhigozum trichotomumThree thornRhus marlothiiBitter KareeTarchonanthus camphoratusCamphor bushTerminalia sericeaSilver cluster terminaliaTerminalia prunioidesPurple pod terminalia	Croton spp.	
Dichrostachys cinereaSickle thornErethia albaWhite puzzle bushEuclea undulateMountain ebony, common guarriGrewia flavaWild rasinGrewia flavescensRough-leaved raisinLycium spp.Honey thorn speciesMaytenus senegalensisConfetti spike thornMundulea sericeaSilverbushNicotiana glaucumWild TobaccoOlea europaea ssp. africanaWild olive (protected specie)Phaeoptilum spinosumBrittle thornProsopis spp.Mesquite speciesRhus marlothiiBitter KareeTarchonanthus camphoratusCamphor bushTerminalia sericeaSilver cluster terminaliaTerminalia prunioidesPurple pod terminalia	Disbanatalum sumasum	-
Erethia albaWhite puzzle bushEuclea undulateMountain ebony, common guarriGrewia flavaWild rasinGrewia flavescensRough-leaved raisinLycium spp.Honey thorn speciesMaytenus senegalensisConfetti spike thornMundulea sericeaSilverbushNicotiana glaucumWild TobaccoOlea europaea ssp. africanaWild olive (protected specie)Phaeoptilum spinosumBrittle thornProsopis spp.Mesquite speciesRhigozum trichotomumThree thornRhus marlothiiBitter KareeTarchonanthus camphoratusCamphor bushTerminalia sericeaSilver cluster terminaliaTerminalia prunioidesPurple pod terminalia		•
Euclea undulateMountain ebony, common guarriGrewia flavaWild rasinGrewia flavescensRough-leaved raisinLycium spp.Honey thorn speciesMaytenus senegalensisConfetti spike thornMundulea sericeaSilverbushNicotiana glaucumWild TobaccoOlea europaea ssp. africanaWild olive (protected specie)Phaeoptilum spinosumBrittle thornProsopis spp.Mesquite speciesRhigozum trichotomumThree thornRhus marlothiiBitter KareeTarchonanthus camphoratusCamphor bushTerminalia sericeaSilver cluster terminaliaPurple pod terminaliaPurple pod terminalia	-	
Grewia flavaWild rasinGrewia flavescensRough-leaved raisinLycium spp.Honey thorn speciesMaytenus senegalensisConfetti spike thornMundulea sericeaSilverbushNicotiana glaucumWild TobaccoOlea europaea ssp. africanaWild olive (protected specie)Phaeoptilum spinosumBrittle thornProsopis spp.Mesquite speciesRhigozum trichotomumThree thornRhus marlothiiBitter KareeTarchonanthus camphoratusCamphor bushTerminalia sericeaSilver cluster terminaliaTerminalia prunioidesPurple pod terminalia		•
Grewia flavescensRough-leaved raisinLycium spp.Honey thorn speciesMaytenus senegalensisConfetti spike thornMundulea sericeaSilverbushNicotiana glaucumWild TobaccoOlea europaea ssp. africanaWild olive (protected specie)Phaeoptilum spinosumBrittle thornProsopis spp.Mesquite speciesRhigozum trichotomumThree thornRhus marlothiiBitter KareeTarchonanthus camphoratusCamphor bushTerminalia sericeaSilver cluster terminaliaPurple pod terminaliaPurple pod terminalia		
Lycium spp.Honey thorn speciesMaytenus senegalensisConfetti spike thornMundulea sericeaSilverbushNicotiana glaucumWild TobaccoOlea europaea ssp. africanaWild olive (protected specie)Phaeoptilum spinosumBrittle thornProsopis spp.Mesquite speciesRhigozum trichotomumThree thornRhus marlothiiBitter KareeTarchonanthus camphoratusCamphor bushTerminalia sericeaSilver cluster terminaliaTerminalia prunioidesPurple pod terminalia		
Maytenus senegalensisConfetti spike thornMundulea sericeaSilverbushNicotiana glaucumWild TobaccoOlea europaea ssp. africanaWild olive (protected specie)Phaeoptilum spinosumBrittle thornProsopis spp.Mesquite speciesRhigozum trichotomumThree thornRhus marlothiiBitter KareeTarchonanthus camphoratusCamphor bushTerminalia sericeaSilver cluster terminaliaTerminalia prunioidesPurple pod terminalia		-
Mundulea sericeaSilverbushNicotiana glaucumWild TobaccoOlea europaea ssp. africanaWild olive (protected specie)Phaeoptilum spinosumBrittle thornProsopis spp.Mesquite speciesRhigozum trichotomumThree thornRhus marlothiiBitter KareeTarchonanthus camphoratusCamphor bushTerminalia sericeaSilver cluster terminaliaTerminalia prunioidesPurple pod terminalia		, ,
Nicotiana glaucumWild TobaccoOlea europaea ssp. africanaWild olive (protected specie)Phaeoptilum spinosumBrittle thornProsopis spp.Mesquite speciesRhigozum trichotomumThree thornRhus marlothiiBitter KareeTarchonanthus camphoratusCamphor bushTerminalia sericeaSilver cluster terminaliaTerminalia prunioidesPurple pod terminalia		•
Olea europaea ssp. africanaWild olive (protected specie)Phaeoptilum spinosumBrittle thornProsopis spp.Mesquite speciesRhigozum trichotomumThree thornRhus marlothiiBitter KareeTarchonanthus camphoratusCamphor bushTerminalia sericeaSilver cluster terminaliaTerminalia prunioidesPurple pod terminalia		
Phaeoptilum spinosumBrittle thornProsopis spp.Mesquite speciesRhigozum trichotomumThree thornRhus marlothiiBitter KareeTarchonanthus camphoratusCamphor bushTerminalia sericeaSilver cluster terminaliaTerminalia prunioidesPurple pod terminalia		
Prosopis spp.Mesquite speciesRhigozum trichotomumThree thornRhus marlothiiBitter KareeTarchonanthus camphoratusCamphor bushTerminalia sericeaSilver cluster terminaliaTerminalia prunioidesPurple pod terminalia	·····	
Rhigozum trichotomumThree thornRhus marlothiiBitter KareeTarchonanthus camphoratusCamphor bushTerminalia sericeaSilver cluster terminaliaTerminalia prunioidesPurple pod terminalia		
Rhus marlothiiBitter KareeTarchonanthus camphoratusCamphor bushTerminalia sericeaSilver cluster terminaliaTerminalia prunioidesPurple pod terminalia		• •
Tarchonanthus camphoratusCamphor bushTerminalia sericeaSilver cluster terminaliaTerminalia prunioidesPurple pod terminalia	-	
Terminalia sericeaSilver cluster terminaliaTerminalia prunioidesPurple pod terminalia		
Terminalia prunioides     Purple pod terminalia	-	
	Ziziphus mucronata	Buffalo thorn

\* - means these species are protected under Forest Ordinance of 1952 and Forest Act No. 72 of 1968

### TABLES

- Table 1.Approximate area covered by different dominant bush species in<br/>commercial and communal agricultural areas (Zimmermann and Joubert,<br/>2002-)
- Table 2.Arboricide Types available in Namibia.
- Table 3. Arboricide Applications.
- Table 4.Selected tradenames and active ingredients of arboricides mostly sold in<br/>Namibia.
- Table 5.Effectiveness of selected types of arboricides to contain *Dichrostachys*<br/>cinerea in northern Namibia (adapted from Error! Bookmark not<br/>defined.); trials were conducted in the period 2001 2006
- Table 6.Sensitivity of microorganisms to herbicides with respect to losses of<br/>organisms or functions (Domsch *et al.*, 1983).
- Table 7.Characteristics and effect of *Tebuthiuron* and *Bromacil*.

#### **FIGURES**

- Figure 1. Dominant invader bush species and bush densities in different parts of affected areas (commercial and communal agricultural areas; description of areas follow in Table 1) (Bester, 1981 & 1999 , )
- Figure 2. Herbicide dissipation over time.
- Figure 3. Effect of herbicide concentration on half-life. (Devlin *et al.*, 1992)
- Figure 4. Factors affecting persistence of herbicides applied to crops.
- Figure 5. Effect of herbicide on microbial populations over a period of time. (a) shows microbial populations returning to original level after herbicide is decomposed; (b) shows microbial population stabilising at a level greater than before herbicide application. (Devlin *et al.*, 1992).
- Figure 6. Relationship between clay content and microbial biomass in coarsetexture agricultural soils.
- Figure 7. Schematic representation of possible herbicide plant pathogen interactions. **(Altman & Campbell, 1977)**
- Figure 8. Flow diagram of the steps for microibial community analysis using polymerase chain reaction denaturing gradient gel electrophoresis (PCR-DGGE).
- Figure 9. Distribution Map of Bush Encroachment in Namibia (2010). []

### FOREWORD

To be supplied by Meat Board of Namibia

#### **1. EXECUTIVE SUMMARY**

One of the key objectives of this desktop study is to review the active substances used in generic pesticides deployed in Namibia to determine the risk or harm to human health (directly or indirectly) and the environment. The active chemical ingredients in the generic pesticides sold by the Meat Board of Namibia are tebuthiuron and bromacil.

However, the responsibility for conducting health and safety testing lies with the producer of the active chemical ingredient. It would be proper to expect that whoever sponsors the active chemical ingredient must provide data and information on the following endpoints – identity, physical and chemical properties, impact on human and animal health, fate and behaviour in the environment, ecotoxicology, and residues.

In Namibia the latter data and analysis seem to be avail to a limited extend only. Therefore, as the main importer of generic pesticides, the Meat Board of Namibia has initiated a desktop study to determine the hazard to human health (direct nationally through occupational hazard; and indirect internationally through meat production systems) and the environment in Namibia.

Chemicals can be applied selectively by manually applying them to the roots of target plants. Alternatively, chemicals can be applied from the air in a non-selective manner over large areas. Occupational hazards exist if pesticides are not deployed according to directions for use. Residues of active chemical ingredients of generic pesticides deployed in Namibia in meat produced on Namibian rangelands could not be established to give cause for concern.

Environmental fate through the possible loss of biological diversity due to the perpetual use of pesticides in general, regardless of their producer or tradenames, is a risk to the environment over the medium to long term.

Mobility of pesticides in semi-arid soils (such as the ones found in Namibia) is characteristically higher and prolonged persistence of certain pesticide residues in semi-arid soils is therefore also higher.

Risk of loss of soil microbial biomass by addition of bromacil over extended periods is recognised, even long after bromacil application was suspended.

In the case of tebuthiuron little or no degradation takes place in semi-arid soil and that it is not lost by volatilisation at normal soil temperatures and is not decomposed by sunlight. Tebuthiuron may however be lost from soils by microbial decomposition, leaching, and uptake by plants. Microbial decomposition is however not considered a predominant mode of degradation.

In addition, the toxicity of pesticides to soil micro-organisms may be markedly reduced in soils containing large amounts of organic matter or amendments (i.e. any material added to a soil to improve its properties).

Caution must be applied when deploying pesticides on Namibian rangelands. Surveillance and monitoring systems are recommended to be established to safeguard socio-economic interests and the environment.

### 2. INTRODUCTION AND PURPOSE

While this desktop study is a useful tool for identifying relative risks from the range of arboricides, and tebuthiuron and bromacil specifically, it does not purport to represent a complete assessment of all quantitative and qualitative risks of use in Namibia.

The purpose of the desktop study is to build upon the prior work listed above. Furthermore, to review and analyse the effects of deploying chemical substances targeted at destructing encroachment bush to improve rangeland management from other sources. The effects to be studied relate to especially animal (birds and commercial livestock) health and the immediate environment. It also incorporates an evaluation of best practices to minimise future bush encroachment events and possible negative environmental impact induced by the use of toxic chemical substances of which the effects are not sufficiently understood to date. The latter is based on publicly accessible information and documentation.

#### **3. BACKGROUND AND RELEVANCE**

Namibia has been independent since 1990 and has a surface area of approximately 824,000 km<sup>2</sup>. Of that area, some 60% are desert or semi-arid areas which allows no or only limited levels of intensive agriculture.

Due to uncontrolled overgrazing seemingly caused by steady increases of the number of domesticated animals and long term severe droughts over decades, the grass component which makes up approximately 20% (von Wendorff, 1985) of the biomass produced on the area suitable for animal farming, has been overexploited. Partially as a result of grazing pressure, bush thickening/bush encroachment has dramatically increased in the last century. A loss of job opportunities and a total collapse of many farming enterprises are directly linked to this situation. The standard of living in Namibia varies widely, based on the per capita income. The average per capita income is approximately USD 4,000.00 per annum. Additionally, based on the skewed income distribution amongst the population, the majority of the people living in rural areas make use of subsistence farming to sustain their livelihoods, adding further ecological pressure on land suitable for animal husbandary.

Namibia is endowed with abundant natural resources, including a large biodiversity. Due to the necessity to convert these resources at affordable prices, the Government of Namibia and its implementation agencies, like the Meat Board of Namibia has considered various options to improve commercial livestock production, including improved rangeland management through the deployment of commercially available, registered chemical substances (mainly arboricides) which aid the process.

Furthermore and in the context of the bush encroachment problem, various studies were carried out over the past thirty years or so on the potential for the utilisation of woody biomass to assist in recouping the costs of deploying arboricides or other methods to curb bush encroachment. The area of interest concentrates among the commercial farming areas. In 'communal' land bush encroachment has been reported but not to the same extend as in commercial farming areas.

To date, a number of projects to combat further bush encroachment in the commercial farming areas concentrate on large scale arboricide spraying or manual application of arboricides. For communal farmland areas no large scale arboricide application projects where noted to date.

The Government of the Republic of Namibia (GRN) and its implementing agencies in the agricultural sector has recognised the opportunities and constraints in deploying large scale use of chemical substances to curb bush encroachment in Namibia. The opportunities include the development of new areas of agricultural potential, improved rangeland management, new economic and technological opportunities and scientific innovation introduced through the Kyoto Protocol. The constraint is that the effects of large scale deployment of arborcides are insufficiently understood under Namibia's climatic conditions and their potential effects on improving the agricultural potential in Namibia, especially relating to water-resource and biodiversity constraints. Potential production areas are remote from Windhoek and Walvis Bay, the economic hubs of Namibia. The aforementioned constraints make the consultancy and its outcome relevant, considering that the livestock is produced in rural areas (including commercial farmland) and value is added before marketing of the livestock products.

The direct beneficiaries of a focused desktop study which at least identifies impending commercial risks of arboricide application are the producers and processors (small and large scale) in the areas with high agricultural potential. The desktop study is also aimed at interested parties and the government highlighting the pros and cons of arboricide deployment in environmental and socio-economic terms, taking into account the unique characteristics and drawing upon international experience in the use of arboricides.

#### 4. OBJECTIVES, BENEFICIARIES AND TERMS OF REFERENCE

To date and even though a number of extensive studies have been carried out over the past 30 years on how to deal with bush encroachment in Namibia's rangeland, there is still no coherent summary of the full socio-economic and ecological impact assessment on diminishing and/or eradication of encroachment bush by mechanical or chemical means . Specifically, the effects of large scale deployment of arboricides, possibly containing harmful substances which fall below the minimum allowable concentrations, are not sufficiently documented and understood. A review of relevant literature is thus undertaken to source information to map a way forward for in-depth investigation on the "possible environmental effects of the arboricides *Tebuthiuron* and *Bromacil* the applicability of results of such studies to Namibian conditions and recommendations for future research interventions".

Especially commercial livestock farmers utilise registered arboricides. However, with a new programme on the drawing board of the Ministry of Agriculture, Water and Forestry to curb bush encroachment nationally, communal farmers may also start to deploy the use of arboricides to achieve improved rangelands which is in favour of livestock production.

But, as alluded to in the Terms of Reference, the effects of using such arboricides are to date not documented, nor has an investigation or analysis taken place on recognition of prior knowledge.

Thus, the desktop study should render mainly policy makers, *inter alia* the Meat Board of Namibia with sufficient information and guidelines on how to go about a coherent and comprehensive field research in this regard. It is understood that the Meat Board of Namibia will be the focal point to lead the way forward.

The potential, advantages and disadvantages for bush encroachment control by using arboricides in a wide range of scenarios needs to be carefully costed and described and presented as a sound socio-economic and ecological case. Therefore, thorough literature review would provide an indication on how costing is be structured, and what further research is required to safeguard socio-economic and environmental interests. This desktop study is based on information sourced nationally and internationally, also incorporating principles of good/best practice which could be replicated in Namibia.

The additional research, including field research, which may be required, is based on evaluating and analysing information. The expected field research would then need to consider aspects on improved land use, reduced probabilities of future bush encroachment, infrastructural/logistical development and the continuation of quality livestock production systems over the medium to long term. A longer term aim would be the development of strategies to limit deployment of arboricides in favour of alternative rangeland management systems as envisioned by the 'Strategic Plan for the Development of an Encroachment Bush Based Industry' (Ministry of Agriculture, Water and Forestry, 2010) and the 'Rangeland Management Strategy' (Namibia Agricultural Union, 2010). These measures aim at safeguarding livestock production systems which produce 'consumer friendly' meat products, retain soil quality (improved crop yields, good water retention and release of micro-nutrients to the crop), and reduce the occurrence of bush encroachment.

A focussed research following desktop research and detailed field research, which brings together livestock producers, meat processors, meat product marketers and policy makers and / or regulators will ensure that the intermediate objectives of the study can be implemented to benefit all of the people of Namibia, e.g. sustainable socio-economic and ecologically friendly production systems and contributing substantially to the Namibian gross domestic product. Key beneficiaries would be farmers, livestock owners and abattoirs, meat/food processors, consumer product distributors and consumers nationally and internationally.

#### 4.1. Methodology

Based on desktop research, advise on the possible long term effects of arboricides on the environment, mainly Namibian rangeland by proposing concrete interventions necessary for field research at a later stage (to be decided by the Meat Board).

For this purpose, a selection of representative arboricide products sold in Namibia, in particular those sold by the Meat Board of Namibia, and which contain the most commonly used active ingredients, namely *bromacil* and *tebuthiuron* were chosen for readings in this study.

#### 4.1.1. Specific actions/interventions

- **4.1.1.1.** A review, evaluation and analysis of Environmental Impact Assessments and similar studies conducted elsewhere in the world on the two active ingredients of arboricides sold by the Meat Board of Namibia (*tebuthiuron* and *bromacil*). The study analysed and presents findings especially on the accumulation of the chemicals in
  - Ground water
  - Surface water
  - Non-target plant species, especially grass and protected bush/ tree species
  - Soil at different depths
  - Non-target plant species, especially grass and protected bush/ tree species
  - Livestock (namely cattle, sheep and goats)
  - Wild mammals
  - Birds
  - Microbial life of soils

Furthermore, the impacts of selected arboricides on air quality and toxicity levels of selected arboricides to other chemicals used in agriculture were investigated.

Special attention was given to studies investigating the chemicals in an environment and climatic conditions similar to those of Namibia. Further, focus was on studies investigating the impact of these chemicals where applied for a similar purpose (bush encroachment) as in Namibia.

Although not prescribed by the terms of reference human health impact during the application of, or exposure to arboricides was assessed. Rationale is to determine and recommend suitable health and safety precautions, and social impact assessment, if any. The latter relates to determination of experiences, sentiments and preferences regarding the utilisation of arboricides amongst communities in Namibia. For example, is aerial spraying preferred over manual application?

Furthermore the secondary effects due to bio-accumulation in upper tropic level species were considered too.

- **4.1.1.2.** An investigation and presentation of the results from point 4.1.1.1 with regards to the applicability of the results to the Namibian rangeland conditions are provided, i.e. what results from other studies are transferable to and to which extent to Namibian conditions and where there is a lack of transferable information, and how gaps could be filled.
- **4.1.1.3.** Based on the outcome of points 4.1.1.1 and 4.1.1.2, formulations of specific research objectives for the Meat Board to be considered in the future are provided. The research should aim at filling gaps of knowledge on the socio-economic and environmental impact of arboricides used on Namibian rangeland. This includes formulation of research questions, methodology, estimated budget and timelines for further research, and the need for intensive stakeholder consultations.

The effects and possible accumulation, where found relevant, were investigated on previously treated land. However, limited to already available literature, and not based on new field work and/or laboratory work.

The work was completed by three (3) professionals in the field of bush encroachment dynamics, chemical analysis, chemicals/arboricides application and soil microbiology within three (3) calendar months.

#### **5. EFFECTIVENESS OF ARBORICIDE USE IN THE NAMBIA**

The purpose of this chapter is not to compare various arboricides with each other, nor to compare active ingredients with each other. Every type of arboricides is formulated for a specific use and purpose. Rather, to describe the arboricide and its active ingredient formulated for a specific purpose, and subsequently its effectiveness.

Various common names are given to toxic chemical components and compositions targeted to kill undesired organisms. These range from pesticide (general for all undesired organisms), herbicides (for all undesired plant species) to arboricides (for all undesired tree species). In line with the purposes of this work, there is general reference to arboricides only. Occasionally, herbicide activity will be mentioned where toxic chemical components or compositions are referred to affecting plant life in general.

The ideal pesticide should be, a) toxic only to the target organisms, b) biodegradable, and c) not leach into groundwater. For general eco-toxicological reasons the detection of harmful effects is required, especially since intact microbial and arthropod populations contribute to soil fertility. The effects of chemicals on microorganisms in soils depend on their inherent toxicity, diverse internal and external factors such as temperature, moisture, pH, humus and clay content, nutrient status, and particularly, interactions between the applied chemicals and different soil components. Some sites are more vulnerable than others, because of the soil type and/or topography. Deep sands are more permeable than clay soils; thus groundwater is more vulnerable at such sites.

Currently, the use of herbicides in agriculture is rationalised by claims that they sustain high crop productivity, reduce input costs, reduce drudgery and provide high profit margins. Although most herbicides are specifically plant poisons and, with the exception of the herbicide paraquat, not very toxic to animals, they can induce large changes in vegetation cover, which can indirectly upset the balance in an ecosystem through changes in the habitats of living organisms within that habitat (Johnen & Drew, 1977; de Beer, 2005). Very little is known about the behaviour of many herbicides in soil and in many cases the influence of soil characteristics is not investigated systematically and therefore not taken into account in terms of potential environmental impact. This lack of information includes not only input data, but also the further fate of chemicals in soils including their side effects on the soil biology (de Beer, 2005).

Arboricides are commercially available in different forms. The forms in which arboricides are available commercially are as a liquid, powder which is to be mixed with water prior to application and pellets. Some arboricides can also be mixed with Diesel for higher effectiveness, however value for money becomes questionable. Other arboricides are best used in conjunction with wetting agents immediately prior to application.

Various methods for application are available, namely aerial spraying, mechanical spraying or manually. Manual application is even further differentiated into stem treatment, foliage treatment and soil application near the tree to be treated.

For aerial application a number of climatic conditions as well as morphological and physiological factors of the plants to be treated need to be taken into consideration. Climatic conditions to be considered include precipitation, relative humidity, wind speed, day and night temperatures. Morphological and physiological factors include age of trees / bush, state of growth and amount of foliage cover.

Especially the mixing procedure is crucial for arboricide effectiveness. Furthermore, weather conditions at the time of application influence arboricide effectiveness further. For example, should it rain within four hours after aerial application, effectiveness of the arboricide is very likely to fail.

Effectiveness of arboricides is further influenced by its chemical composition stability. Some arboricides show effect over more than one season. Should an arboricide not show effect in the first season, the effect may still become visible in the second. Other arborides' durability is limited to between three weeks and ten months, regardless of the season it was applied. Pellets may be effective over a period of three years, depending on precipitation. During a good rainy season, effectiveness of a pellet type arboricide may be faster.

Soil composition and root depth further influence the effectiveness of arboricides of the pellet type. As the clay contents of the soil increases, the effectiveness of the arboricides decreases. With a clay contents of 15% and higher, higher dosages are required. Where roots are superficial, even with a clay content of 35%, arboricide effectiveness is still satisfactory at normal, recommended dosage.

In general, all arboricides kill plant species. Selectivity in arboricide application is key. Therefore, the quantity of encroachment bush to be killed by and large determines which application method should be used. Dosage of application should also be carefully monitored. Recommended dosage for a certain bush / tree type to be killed as well as application methods as described in the manual accompanying arboricide purchases should be strictly followed. This is important for health and safety of the applicant as well as to ensure that only problematic plant species are killed and consequently eradicated. Some arboricide types even kill grass at recommended dosage.

The advantages and disadvantages of methods of applications are discussed in more detail in conjunction with the active ingredient type below. Under mentioned, an overview:

Tebuthiuron and bromacil belong to a chemical group of herbicides that are upwardly mobile in the transpiration stream only (i.e. apoplastically). They are both photosynthesis inhibitors resulting in loss of chlorophyll and carotenoids and leaky membranes which allow cells to disintegrate. More specifically, they disrupt the plastoquinone protein during electron transport at photosystem II (PSII). They are both known for their excellent soil activity but known to have foliar activity as well. Soil persistence varies from weeks to months depending on the compound, dose and soil pH.

Tebuthiuron is one of the chemical groups known as phenyl-ureas. It is a persistent, soil applied herbicide used to control brush and weeds (Scifres et al. 1979; Pettit 1979; Herbel et al. 1985; McDaniel & Balliette 1986). It is readily absorbed through roots, less so through foliage, and is readily trans-located upwards.

Bromacil is one of a group of compounds called substituted uracils. These materials are broad spectrum herbicides used for non-selective weed and brush control on non-cropland, as well as for selective weed control on a limited number of crops, such as citrus fruit and pineapple (De Paz & Rubio, 2006; Alavi et al., 2008) and invasive woody species (Dube et al., 2009).

In conclusion to the above, essential knowledge for successful bush control include the following (van Eck and Swanepoel, 2008 - 1):

- The root system of the plant.
- Physiological functions of the bush.
- Soil (clay percentage, pH, depth and organic matter)
- Which arboricide to use on a particular species; which application method yields the best results; and when (in which month) to apply the arboricide.
- Product cost.
- Labour cost, including which skills are needed to apply the aboricide in a responsible manner.

Recommendations (Bester, 1985 - 2) of bush encroachment control with chemical components include the following:

- The farmer should be able to farm sustainably; thus farm planning is key.
- Areas severely affected by bush encroachment bush should be treated one-off.
- Treated areas should be left to rest for at least two seasons to provide perennial grass species with an opportunity to produce sufficient seed and stabilise growth.
- Treatments should be well planned to accommodate treatment and resting cycles of affected areas.
- Reoccurrence of bush encroachment will always happen; therefore, bush encroachment control and follow up treatments are essential.
- The costs of chemical control of bush encroachment are of such nature, that even with subsidies, farmers are unable to carry the cost over long periods (Honsbein, *et. al.*, 2010 3).

#### 5.1. The bush encroachment problem in Namibia

Various authorities thus far have endeavoured to adopt ways and means to deal with challenges posed by bush thickening and bush encroachment. This phenomenon is said to be spread over an area of some 26 million hectares (Figure 1 and Table 1), on farming land on both freehold and non-freehold land. Densities of bush encroachment vary widely, with an average yield of between 13 and 18 tonnes per hectare, depending on the climatic region and soil condition in a specific area. Table 1 under mentioned elaborates the situation as such.

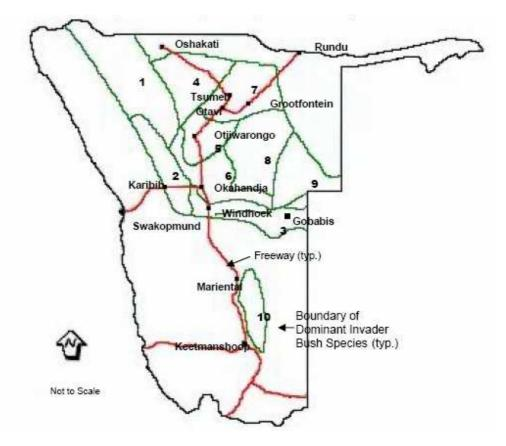


Figure 1. Dominant invader bush species and bush densities in different parts of affected areas (commercial and communal agricultural areas; description of areas follow in Table 1) (Bester, 1981 & 1999 - 4, 5)

Table 1.	Approximate area covered by different dominant bush species in
	commercial and communal agricultural areas (Zimmermann and
	Joubert, 2002-6)

	Category of thickened bus	h	Hectares		
No. on Map (Figure 1)	Main bush species	Bush density (avg. no. per hectare)	Commercial Land affected	Communal Land affected	
1	Colophospermum mopane	2,500	1,451,000	2,986,000	
2	Acacia reficiens	3,000	1,676,000	691,000	
3	<i>Acacia mellifera</i> subsp. <i>detinens</i>	2,000	3,360,000	195,000	
4	Colophospermum mopane	4,000	482,000	1,090,000	
5	<i>Acacia mellifera</i> subsp. <i>Detinens</i>	8,000	2,067,000	13,000	
6	<i>Acacia mellifera</i> subsp. <i>detinens</i>	4,000	2,692,000	210,000	
7	Dichrostachys cinerea	10,000	2,513,000	1,220,000	
8	<i>Acacia mellifera</i> subsp. <i>detinens</i>	5,000	950,000	2,453,000	
9	Terminalia sericea	8,000	586,000	1,624,000	
10	Rhigozum trichotomum	2,000	No mentionable commercial use		
TOTAL			15,777,000	10,482,000	

Other bush species considered to be problematic in Namibia are listed as follows:

Acacia species:

- A. erubescens
- A. fleckii
- A. luederitzii
- A. newbrownii (north-western and southern Namibia)

Other invasive species are:

- *Terminalia prunioides* (northern and north-western Namibia)
- Catophractes alexandri
- *Prosopis* spp. (especially riverbeds)
- *Nicotiana glaucum* (riverbeds)
- Phaeoptilum spinosum (Seeeis area)
- Dichapetalum cymosum (Bester, 2005 7) (grows in association with trees like Combretum spp., Burkea africana and Terminalia sericea)

From forest and bush inventories carried out in mainly communal farming areas by the Directorate of Forestry from the mid-1990s to the mid-2000s it became clear that the bush densities translate into a potential biomass harvest of between 7 to 24 tonnes per hectare.

Table 1 provides a good indication on the total quantity of bush encroachment. This quantification is largely based on leave cover, captured by geographic imaging. Details however lack in terms of the specific quantities of standing wood density in the specific locations in commercial farming areas. To obtain a good estimation, farmers affected by bush encroachment were identified and interviewed in the context of the cost benefit analysis (3). General consensus was reached that the average biomass harvest over the affected areas was established to be between 10 and 13 tonnes per hectare, considering commercial harvesting and ecological viability (4; 6), regardless of the harvesting method employed.

To overcome bush encroachment various means of bush thinning or total clearing can be employed. These range from manual harvesting by axes or slashers, semiand mechanical harvest, bulldozing of large areas, to application of arboricides. The focus of this work is on the effect of arboricide application on mainly the natural and socio-economic environment.

#### 5.2. Arboricides used prior to 2000

During 1974 the Department of Agriculture, under the then South African authority over Southwest Africa, started with aerial arboricide spraying to contain bush encroachment. The only arboricide which at that point in time could offer a possibility to contain bush encroachment at a realistic price was Tordon 225. This is the same arboricide which was used in the USA to contain Mesquite (*Prosopis* ssp.). Additional research enabled that Tordon 225 could then be applied commercially as of 1980.

The forms and types of arbrocides which were available, and their method of application were as follows:

#### **5.2.1.** Forms in which arbrocides were available

FORM	ARBORICIDE				Active Ingredient	
Pellets or Grains	Hyvar X 10G* Ustilan 10G* Graslan 20* p				Bromacil 500g/l Ethidimuron 100g/l Tebuthiuron 200g/l	
Liquid		, later replaced by			Picloram 15% 2,4-5 T (Trichlorophenoxyacetic acid) – "Agent Orange"; today replaced by Triclopyr, 15%	
	Tordon 155, Tordon 22K	later	replaced	by	Picloram 15% 2,4-5 T (Trichlorophenoxyacetic acid) – "Agent Orange"; today replaced by Triclopyr, 15%	
Wetable powder (not soluble)	Ustilan				Ethidimuron 100g/l	

#### Table 2.Arboricide Types available in Namibia.

\*10 denotes 10% active ingredient, 20=20% active ingredient; G=pellet or grain

Today, Tordon Super is replaced by Garlon 4. It is used for treatment of stems of *Prosopis* spp.. Tordon 22K is used for treatment of Lantana and Poison-Leaf.

#### 5.2.2. Methods of application of arbrocides

#### Table 3.Arboricide Applications.

METHOD OF APPLICATION	ARBORICIDE
Aerial spraying, equivalent to leaf treatment	Tordon 225, later replaced by Tordon Super
	Graslan 20p
Individual stem treatment	Hyvar X 10G
	Graslan 20p
Manual application (pellets or grains)	Ustilan
Manual application (spraying)	Tordon 155, later replaced by Tordon 22K
	Ustilan
Manual application (like painting it on)	Tordon 155, later replaced by Tordon 22K

## 5.3. Arboricides commonly available currently and their effectiveness

A plethora of pesticides are available in Southern African market. Essentially these contain the five active ingredients or a combination thereof, that is

 Bromacil (e.g., Bromotril, Bushwacker, Brushfree, Borea, Bromax 4G, Bromax 4L, Borocil, Cynogan, Hyvar X, Hyvar XL, Isocil, Krovar, Rout, Uragan, Urox B, Urox HX)

- Ethidimuron (e.g., Ustilan)
- Tebuthiuron (e.g., Molopo SC, Molopo GG)
- Picloram (e.g., Access, Tordon Super)
- Triclopyr (e.g., Garlon, Turflon, Redeem, Crossbow, Grazon, ET, Plantgard, Savage, Salvo, Weedone, Weedtrine II).

The following selected arboricides, enlisted in Table 4 are mostly traded on the Namibian market (8), other than arboricides sold by the Meat Board of Namibia, currently. As also highlighted below, it seems that only selected tradenames are preferred options for farmers to control bush encroachment. These are Molopo, Savanna, Bundu and Brushfree.

Table 4.	Selected	tradenames	and	active	ingredients	of	arboricides
	mostly so	ld in Namibia	•				

Registered trade name	Active ingredient	Formula	Application	Target plants
Bromotril	Bromacil	Suspension concentrate	Manual spray	Perennial grasses, brush
Bushwacker	Bromacil	Granules	Aerial and manual	Perennial grasses, brush
Bushwacker	Bromacil	Suspension concentrate	Aerial and manual spray	Perennial grasses, brush
Bromoxynyl	Bromacil	Suspension concentrate	Manual spray	Perennial grasses, brush
Brushfree	Bromacil	Suspension concentrate	Manual spray	Perennial grasses, brush
Brushfree	Bromacil	Granules	Manual	Perennial grasses, brush
Bundu	Tebuthiuron Bromacil	Suspension concentrate	Manual spray	Broadleaf and woody weeds, grasses and brush
Access	Picloram (as potassium salt)	Suspension concentrate	Manual and aerial spray	Woody plants, broadleaf weeds
Browser	Picloram (as potassium salt)	Suspension concentrate	Manual and aerial spray	Woody plants, broadleaf weeds
Savanna	Tebuthiuron Bromacil	Suspension concentrate	Manual spray	Broadleaf and woody weeds, grasses and brush
Molopo	Tebuthiuron	Suspension concentrate	Manual spray	Broadleaf and woody weeds, brush
ΜοΙορο	Tebuthiuron	Granules	Manual and aerial	Broadleaf and woody weeds, brush

Not all arboricides are equally effective with the various types of identified bush encroachment species. Neither are the commercially available arboricides equally effective with the various densities (measured in TE/ha) of identified problem species. The registration holders of the various types of pesticides categorically do not warrant the effectiveness under all conditions. The reason being that the action and effect of the pesticide may be affected by factors such as abnormal soil, climatic and storage conditions; quality of dilution water / solvent or wetting agent; compatibility with other substances not indicated on the label and the occurrence of resistance of weeds against the remedy concerned as well as by the method, time and accuracy of application.

*Dichrostachys cinerea* is especially difficult to contain, either by aboricide application or by physical destruction. Specifically bulldozing exponentially spurs off bush re-growth of this species. It is found that if *Dichrostachys cinerea* can be contained by a certain arboricide in a certain area, the likelihood for containment of other bush encroachment species of equivalent density and habitat can also be contained. Furthermore, arboricides are toxic to all tree species; arboricides do not discriminate among target or non-target plant species. It is therefore very important that the farmer understands his/her bush encroachment problem well before engaging in bush thinning or eradication on the farm. It is also important to identify the soil type of the farm in the areas affected by bush encroachment. This is discussed in detail below.

It may also be necessary for the farmer to engage in physical harvesting or thinning of bush prior to the application of arboricides. This method may become time consuming and expensive. However, in either case to truly contain bush encroachment, one-off or initial treatments alone are useless. A good follow-up and aftercare treatment plan is as important as the initial treatment when engaging in true rangeland management.

Commercially available arboricides with active ingredients under investigation in this study are Molopo, Limpopo, Savanna, Bundu and commonly called "Chinese Arboricides – e.g., MBN-BR-800-WP" (active ingredient bromacil) as sold by the Meat Board of Namibia. The effectiveness of commercially available arboricides other than the "Chinese Arboricides" vis-à-vis bush encroachment thinning or eradication is enlisted in Table 5.

Below a summary of trials conducted in engaging physical bush harvesting or thinning and aboricide application *Dichrostachys cinerea* at various densities.

2006							
Bush Density (TE/ha→>)	2,650 (1,750- 2,600 target spp)	3,150 (2,800- 2,950 target spp)	3,700 (3,050- 3,700 target spp)	4,150 (3,600- 3,900 target spp)	>4,300 (2,800– >4,700 target spp)		
Physical bush thinning/harvest before arboricide app	Yes, all target species cleared by chainsaw prior to arboricide application	No	Yes, all target species cleared by chainsaw prior to arboricide application	No	No		
Arboricide treatment (active ingredient & quantity)	<b>2% Access</b> (240g/l Triclopyr 24%) per Actipon water mixture; stump treatment	<b>1% Tordon</b> <b>Super</b> (120g/l Picloram 12% + 240g/l Triclopyr 24%) and Actipon water mixture; foliar manual spraying	<b>2% Tordon</b> <b>Super</b> (120g/l Picloram 12% + 240g/l Triclopyr 24%) and Actipon water mixture; manual spraying within 1hr of being cut	<b>1% Access</b> (240g/l Triclopyr 24%) per Actipon water mixture; foliar manual spraying	Molopo 200GG P (Tebuthiuron 20%); manual granules application; different doses to the various bush heights; leading to 70% overdosed		
Effectiveness (1 <sup>st</sup> year result)	80%	30%	52%	35%	91%		
Effectiveness (EoP result)	100%	45%	90%	40%	98%		
Recommendations	Method is time consuming & expensive; therefore limited for clearing fences, roads, roadsides	Foliar spraying is only recommended as aftercare treatment on bushes ≤ 1TE; especially effective on coppices	Method is time consuming & expensive; roughly double the cost of Access, as, Tordon Super is an oil based suspension to be mixed with Diesel; success comes at very high monetary cost	Foliar spraying is only recommended as aftercare treatment on bushes ≤ 1 TE; especially effective on coppices	Highly recommended to treat bush densities ≤ 2,000 TE all at uniform tree heights of <2m;		
Physical bush thinning/harvest	No	No	No	No	No		

Table 5.Effectiveness of selected types of arboricides to contain<br/>Dichrostachys cinerea in northern Namibia (adapted from Error!<br/>Bookmark not defined.); trials were conducted in the period 2001 -<br/>2006

Bush Density (TE/ha→>)	2,650 (1,750- 2,600 target spp)	3,150 (2,800- 2,950 target spp)	3,700 (3,050- 3,700 target spp)	4,150 (3,600- 3,900 target spp)	>4,300 (2,800– >4,700 target spp)
before arboricide app					
Arboricide treatment (active ingredient & quantity)	Molopo GG P200 (Tebuthiuron based); manual application of pellets close to target spp stem;	Savanna SC 500 (Tebuthiuron 25%, Bromacil 25%); liquid diluted with water; manual application to soil near target spp. stem; target spp. at uniform height of 2- 4m	<b>2% Access</b> ; (240g/l Triclopyr 24%); manual foliar spraying, also to bush >1,5m height	Molopo SC 500 (Tebuthiuron 50%); liquid diluted with water; manual application to soil near target spp. stem; target spp. at 2ml/0.5m bush height	Molopo GG 200P; aerial application; due to aerial application also no target spp. were eradicated, like <i>Combretum</i> <i>apiculatum</i> , <i>Albizia</i> <i>anthelmintica</i> , <i>Tarchonanthus</i> <i>camphorates</i> ; target spp. also included <i>D</i> . <i>cinerea</i> , <i>A</i> . <i>mellifera</i> , <i>A</i> . <i>luederitzii</i> , <i>G</i> . <i>flava</i> , <i>G</i> . <i>flavenscens</i> , <i>M</i> . <i>Sericea</i> , <i>C</i> . <i>alexandri</i>
Effectiveness (1 <sup>st</sup> year result)	96%	75%	25-28%	40%	95%
Effectiveness (EoP result)	96%	80%	~30%	55%	95%
Recommendations	Highly recommended <2,000 TE/ha only; more arboricide is needed when tree heights increase, limiting this arboricide effectiveness; determination of bush density is thus key	Best arbrocide to combat target spp., applied manually to uniform bush stand heights of 1-2TE units	Cannot be recommended to bush>1.5m height as manual spraying cannot reach foliage; only recommended for coppicing bush as follow- up/aftercar method	Highly recommended at 2,500 TE/ha only; more arboricide is needed when tree heights increase, limiting this arboricide effectiveness; determination of bush density is thus key	Manual v's aerial application cost differ substantially due site specificities; manual app is selective, thus cost intensive; aerial app is cheaper at higher bush densities, but non-selective; bush density determination of target v's non- target spp is thus very important before aerial spraying is employed;

EoP=end of period

#### 5.4. The effectiveness of "Chinese Arboricide" with active Ingredients – *Tebuthiuron*, *Bromacil* and a combination of *Tebuthiuron* and *Bromacil*

Trials were conducted by Lubbe and van Eck (2008 - 9) to test the effectiveness of the active ingredients contained in the so called "Chinese Arboricides" on various farms invaded by *Dichrostachys cinerea* and *Acacia mellifera* and growing on soils with a clay content varying from 8% to 25%.

The arbrocides were mixed and applied manually to the soil close to the stem to be treated using a 5l container and syringe. For every 0,5m bush/tree height, 2ml arboricide was emitted. The syringe was calibrated to emit exactly 2ml with every application.

It was reported (9) that constraints hampered repetitive trialing. Nevertheless, could the effectiveness of the arboricide be tested sufficiently to make initial conclusions. On average, some 3% of bush mortality is due to natural causes. The remainder of mortality on the trial plots can be attributed to chemical treatment of the bush.

*A. mellifera* and *D. cinerea* were the main species targeted, but the following species were also treated: *A. hebecleba, A. hereroense, A. reficiens, Catophractes alexandri, Combretum apiculatum, Commiphora* spp., *Erethia alba, Grewia flava, G. flavescens, Lycium spp., Mundulea sericea, Phaeoptilum spinosum, Rhus marlothii, Tarchonanthus camphoratus* and *Ziziphus mucronata*.

If all treated species are taken into account, it seems that bromacil 80% WP (traded by the Meat Board as MBN-BR-800-WP), is consistently less effective than tebuthiuron and the mixture. Bromacil has nonetheless caused the death of 76% of bush. The lowest mortality rates for tebuthiuron and the mixture were between 76% and 67% respectively for all trial sites. The highest mortality with tebuthiuron and mixture were between 91% and 87% respectively.

It appears to be more difficult to eradicate *D. cinerea* than *A. mellifera* with the "Chinese Arboricides". The highest *D. cinerea* mortality rate of 60% was achieved through the mixture. Higher dosage may be needed with the "Chinese Arboricides" to achieve the desired mortality results of *D. cinerea*.

Except for one incident, it also seems that tebuthiuron and a mixture of tebuthiuron and bromacil, perform consistently better on *A. mellifera*. Tebuthiuron and the mixture are almost equally effective, with the poorest mortality achieved as measured by 84% and 76% respectively.

It further seems that a high clay content of 25% as measured at some sites may explain the poor performance of bromacil on *A. mellifera* specifically. Clay content of the soil does not seem to influence the effect of tebuthiuron and the mixture on any of the species treated.

## 5.5. Lessons learnt on chosing the active ingredient, and/or mixture of components to treat encroachment bush

As duly explained by Table 527 and, Sections 5.3 and 5.4 above, effectiveness of an active ingredient does not only depend on the chemical composition of the arboricide itself. There are multiple factors which influence on arboricide's effectiveness. The most important one seemingly being the species to be treated itself and the method of application chosen. *Dichrostachys cinerea* is best treated by a combination of physical harvest and chemical treatment, with the physical harvest preceding chemical treatment. However, if only chemical treatment is chosen as preferred option, *D. cinerea* best react to foliar application when treated in the early stages of growth, i.e. when the bush is still less than 2m high. *Acacia* species in general react well to treatments equivalent to *D. cinerea*. Mortality of *Acacia* species is more easily achieved than *D. cinerea*.

Soil composition, notably clay content largely influence which arboricide is to be selected to treat bush encroachment. For example, bromacil seems to work better in sandy soils, while tebuthiuron and a mixture between tebuthiuron and bromacil work equally well on sandy and high clay content soils.

Weather conditions and seasonality must be taken into account when applying arboricides. This is specifically crucial to aerial spraying of arboricides. The temperature should not exceed 28°C and it should not be windy. Relative humidity should also not exceed 50%. Aerial spraying should only be applied to areas where bush encroacher species constitute more than 70% of the vegetation composition; and the main target species should react well to foliar application of arboricides. Arboricides applied by aerial spraying are non-discriminative, thus even non-target vegetation may dieback.

For manual application of arboricides, whether soil or foliar application, effect is best achieved at least 4 hours before it starts to rain. However, for soil applications, water is necessary for the active ingredient to reach the root system of the target species. In a very good rainy season, too much leaching of the active ingredient would occur, rendering the arboricide non-effective in that year. Some arboricides are active for one season only (details to follow in later sections) and therefore follow-up and aftercare treatments may be necessary to obtain the desired results. Other arboricides are effective over several seasons (details to follow in later sections) and therefore specific caution and care must be given to the dosage applied to the site and the target species. The effect of the arboricide may only be visible 1 to 3 years after the arboricide was applied.

#### 6. ASSESSING THE ENVIRONMENTAL IMPACT CAUSED BY PESTICIDES

#### 6.1. Description of *Tebuthiuron*

<u>IUPAC name:</u> {N-[5-(1,1-dimethylethyl)-1,3,4-thiadiazol-2-yl]-N, N'dimethyl-urea}

<u>Assumed inert ingredients:</u> generic tebuthiuron is common sold in Namibia as tebuthiuron 50% SC. SABS (10) attested the content of the active ingredient to be 527 g/l. It is therefore assumed that the inert ingredient content is 473 g/l. However, the specific description of the inert ingredients are not available. It is also beyond the scope of this study to have identified them chemically.

Tebuthiuron is described (Emmerich, 1985 - 11) as a colourless, light-stable solid that melts between 150 and 160°C and thermally decomposes into its chemical parts at, or slightly above, its melting temperature. Its vapour pressure is extremely low, hence there is little volatisation into the atmosphere. Tebuthiuron solubility in water is 2,300 parts per million. This is higher than most other herbicides, which suggests that there is a greater potential for transport from the site of application through a soil profile or in run-off water. Formulations of tebuthiuron are an 80% active ingredient as a wetable powder, 20 and 40% active ingredient in pellets, and 14% active ingredient as granules.

Aerial application or manual spraying (soil or foliar) of tebuthiuron is the most common method used for application on rangeland in Namibia (see Table 5).

Tebuthiuron is taken up through the plant roots and translocated to the leaves. Research work (11), with leaf cells from navy beans, indicate that tebuthiuron inhibits photosynthesis in the leaves and prevents plants from using the sun's energy for growth. In sensitive plants, leaves become chlorotic, exhibit symptoms of aging, and are shed. Cycles of shedding and re-growth of new leaves continue until the carbohydrate energy reserves are exhausted and the plants die.

The effectiveness of tebuthiuron to combat bush encroachment is mainly determined by rainfall pattern after application. Where rainfall is sufficient and at least persistent over 2 rainfall seasons, activation of the arboricides and its consequential results will be quicker (Versfeld, 1988-12).

#### 6.2. Description of *Bromacil*

<u>IUPAC name:</u> {5-bromo-6-methyl-3-(1-methylpropyl)-2,4(1H,3H)pyrimidinidione}

<u>Assumed inert ingredients:</u> generic bromacil is common sold in Namibia as MBN-BR-800-WP. SABS tests results were not available to this study. However, from similar formulations available on the Namibian market, the '800' in MBN-BR-800-WP denotes that the active ingredient should be at least 800 g/l. It is therefore assumed that the inert ingredient content is 200 g/l. However, the specific description of the inert ingredients are not available. It is also beyond the scope of this study to have identified them chemically. bromacil is described (Utah State University-13; EXTONET-14) as a broad spectrum, systematic herbicide for use on annual and perennial weeds, bush, woody plants and vines. It is an odourless, white chrystalline solid and melts at 158-159°C. Bromacil solubility in water is 815mg/l. Bromacil is also soluble in solvents like xylene, acetone, acetonitrile, ethyl alcohol and sodium hydroxide.

Bromacil as chemical disrupts photosynthesis by blocking electron transport and the transfer of light energy. Bromacil is one of a group of components called uracils.

Bromacil is available in granular form, water soluble liquid and wetable powder formulations.

In plants, bromacil is taken up rapidly by the roots and slightly absorbed through the leaves.

Application in Namibia is carried out through soil/ground dispersal, executed on foot with backpack sprayers or aerial application. Best effects of bromacil are achieved just before, or during a period of active plant growth.

Liquid formulations of bromacil are moderately toxic, while dry formulations are practically non-toxic to terrestrial animals (13); but bromacil is toxic to terrestrial plants with concentrations as low as 0.0023 lb/ac (or 0.00115 ppm) affecting growth of non-target terrestrial plants. The herbicide is irritating to the skin, eyes and respiratory tract.

#### 6.3. The long term effects of selected arboricides on nontarget plant species, especially grass and protected bush or tree species

Generally, at lower concentrations of tebuthiuron (11), woody bush species are much more sensitive than grasses or forbs. Also, bush species with shallow root systems that can easily take up the surface applied tebuthiuron, are more susceptible than deep rooted species.

After aerial application of tebuthiuron, the selectiveness of tebuthiuron was divided into 3 classes (12), namely:

- Very sensitive to tebuthiuron
  - Acacia mellifera ssp. detinens
  - A. hebeclada ssp. hebeclada
  - A. reficiens
  - o Grewa flava
  - o Olea africana
  - o Ziziphus mucronata
- Sensitive to tebuthiuron
  - Acacia hereroensis
  - o A. karoo
  - o A. tortilis
  - Dichrostachys cinerea

- Tarchonanthus camphoratus
- Less sensitive to tebuthiuron
  - Croton spp.
  - Euclea undulate
  - o Boscia albitrunca
  - Maytenus senegalensis
  - Combretum hereroensis
  - Combretum imberbe

# 6.4. The effects of selected arboricides on livestock (namely cattle, sheep and goats)

Since tebuthiuron is a soil-surface applied herbicide/arbrocide, cattle may ingest tebuthiuron in the grass from treated areas. Studies (11) with cattle fed tebuthiuron for 162 days showed no blood serum or other pathological changes. Only the cattle fed at the highest rate showed a lower weight gain than the control group. Traces of tebuthiuron are found in urine as tebuthiuron is readily metabolised and thereafter excreted through urine and feces. The latter being attested by the Central Vetinary Laborotory in 2007 and 2008. Values of at least 100 ppb were confirmed in urine samples taken from cattle which have been exposed to areas prior treated by tebuthiuron and/or bromacil.

Furthermore, laborotary tests were carried out over a period of 1 year on bovine (cattle) muscle specimen. Specimens were collected from accredited meat exporting abbatoirs in Namibia. Bovine muscle was collected from cattle said to have been reared on rangeland prior treated with arboricides bought from the Meat Board of Namibia. The arboricides contain the active ingredients tebuthiuron and/or bromacil and were screened for at a 10 ppb ( $\mu$ g/kg) screening sensitivity (15). It was found that none of the specimen tested contained residues from the chemical compounds or their metabolites.

Concern over cattle ingesting tebuthiuron in grass could be eliminated by keeping the cattle off the treated areas for a longer period of time.

An interesting, but unexplained observation (11) that a number of researchers have made, is that cattle will graze preferentially on grass that is in a tebuthiuron-treated area of a pasture as opposed to the non-treated areas, and generally show a greater weight gain.

A number of studies (14) show that uracils, the class of compounds to which bromacil belongs, are absorbed into the body from the gut and excreted primarily in the urine. Small amounts were detected in the milk of lactating cows that were given 5mg/kg in their feed. No bromacil was found in the urine or feces of the cows.

Within 4 hours of being given 250 mg/kg of bromacil, sheep became bloated and walked with stilted gaits (14). Sheep that died after being given 250 mg/kg of bromacil on 4 successive days showed the following: inflammation of the

mucous membrane that lines the stomach and intestines, congestion and enlargement of the liver, weakened appearance of the adrenal glands, bleeding of the heart and swollen, bleeding lymph nodes. It can therefore be deducted that bromacil is very toxic, if ingested, to sheep.

## 6.5. The long term effects of selected arboricides on wild mammals

Except for toxicity of bromacil to sheep, several studies conducted in the US (the origin country of bromacil and tebuthiuron), considers bromacil to be practically non-toxic to mammals, especially those large mammal wildlife, with bodyweight exceeding 50kg (11, 13, 14; Wildlife Risk Assessment, 2005-16). Tebuthiuron is considered to be slightly toxic to small mammals via ingestion and the dermal route, based on acute toxic studies (16). Tebuthiuron is highly toxic to small mammals via inhalation. Elsewhere, it was reported that inhalation of technical grade tebuthiuron for 4 hours did not result in toxicity (16, 17, 18).

#### 6.6. The effects of selected arboricides on birds and nontarget animals (e.g., rodents, carnivores, insects, aquatic organisms)

Toxicological studies (11) with tebuthiuron on non-target animal and aquatic species have indicated a low order of toxicity. A single oral dose of tebuthiuron to mice, rats, rabbits, dogs and ducks was readily absorbed and metabolised. Essentially, all the tebuthiuron and its metabolites were excreted in the urine and feces of the animals within 96 hours, indicating no accumulation. Consistent feed of tebuthiuron to particularly rodents and dogs over a 3-month period showed that weight gain was reduced in the animals, however no mortality was reported. After tebuthiuron feed discontinued, weight gain and growth patterns normalised again. A 2-year long study on rats and mice for carcinogenic properties of tebuthiuron revealed no evidence of elevated numbers of tumours and produced the same type of reduced body weights as in the 3-month trial. Continuation of the latter studies on mice and rats over three generations in terms of tebuthiuron effect on reproductive processes revealed that no evidence could be found that tebuthiuron influences the reproductive processes. The only effect found was recurring, slower rate of weight gain. In all the studies with reduced weight gains, the suspected casue was a change in the pancreas, which is responsible for producing digestive enzymes. Once tebuthiuron was removed from the diet, normal weight gain was observed.

Long-term toxicity of tebuthiuron of fathead minnow and rainbow trout embryolarvae was assessed with a concentration of tebuthiuron at least 50 times greater than has been found in all but one run-off water study (11), with no observed effects.

Acute toxicity of bromacil can be described as follows (14): dogs fed with bromacil caused vomiting, watering of the mouth, muscular weakness, excitability, diarrrhea and dilation of the pupils. Rats that were fed with a single

dose of bromacil experienced initial weight loss, paleness, exhaustion, and rapid breathing.

Chronic toxicity of bromacil (14): consumption of bromacil at high levels in rodents over a long period of time has been shown to cause damage of the testes, liver, and thyroid. Decreased weight gain is also a result of consistent bromacil feed to rodents. No other toxic effects were observed. No evidence of toxicity was detected in dogs fed up to 31.2 mg/kg/day for 2 years. Reproduction processes of rodents were not affected by continuous bromacil feed over 3 generations. This suggests that bromacil does not cause reproductive defects, including teratogenic effects. However, bromacil inhaled persistently in high concentrations by rodents seemed to have caused developmental abnormalities of the musculoskeletal system in embryos and foetuses. Bromacil is suggested not to have mutagenic effects. Nevertheless, there is limited evidence that bromacil causes cancer in animals receiving high doses over the course of their lifetimes.

Chickens given 500 mg/kg/day bromacil over 8 days did show a decrease in weight gain, but other effects could be detected. Similar tests done with mallards and quail indicate that bromacil is practically non-toxic to these species (14).

Tebuthiuron and bromacil is slightly to practically non-toxic to aquatic species and honey bees (13, 14). Acute toxic effects of bromacil on fish occur at concentrations of 36mg/l. Also, bromacil does not tend to bio-concentrate in fish tissue. Compared to fish, aquatic invertebrates are less sensitive to acute bromacil exposures, with acute adverse effects occurring at 65mg/l. No acceptable toxicity studies were found for amphibians or reptiles.

## 6.7. The mid to long term accumulation of the active ingredients of selected arboricides in surface and/or groundwater

With tebuthiuron, the major concerns are its transport from the site of application and persistence in the soil. Movement of tebuthiuron from the soil surface can occur in three ways:

- Volatisation into the atmosphere (see section 6.1 above) due to tebuthiuron's low vapour pressure, and its solid state storage/handling, this is very low;
- In surface run-off water; and
- In water moving through the soil.

The relatively high solubility of tebuhiuron in water, compared to other herbicides, makes it possible for easier transport through surface run-off or by leaching through a soil profile. Transport of tebuthiuron through surface run-off or by leaching is especially enhanced when it is applied shortly before rainfall events. High concentrations of tebuthiuron may be reported still when tebuthiuron is applied 2 days before the rainfall event. However, as described in section 6.6, long term toxicity of tebuthiuron is not reported in surface water. Transport and long-term toxicity of tebuthiuron is described in every detail in sections 7, 8 and 9 below.

Bromacil binds, or adsorbs, only slightly to soil particles, is soluble in water, and is moderately to highly persistent in soil; soil persistence is correlated to organic content of the soil (see more details under sections 7, 8 and 9 below). The potential for bromacil to leach and contaminate groundwater is greatest in sandy soils. In normal soils, it can be expected to leach to a depth of 1m. Bromacil does not readily volatilise, nor does it break down in sunlight (14). Bromacil volatilises as carbondioxide after application to the soild after considerable time only.

Bromacil is estimated to have a 2-month half-life in clean river water, which is low in sediment. Some types of algae show slowed growth, but most strains are unaffected. However, improper application of application of bromacil will destroy shade trees and other desirable vegetation, especially in riverine areas.

# 6.8. The mid to long term accumulation of the active ingredients of selected arboricides on non-target plant species, especially grass and protected bush/ tree species

In general, arboricides are non-discriminative in which plants they target to kill. Thus, any plant put in contact with tebuthiuron or bromacil, or a combination thereof potentially dies. Specifically, selected plants react very sensitive, sensitive and less sensitive to tebuthiuron and bromacil as described in sections 5.3, 6.1 and 6.2 above. Detailed description of effects on soil organisms is available under sections 7, 8 and 9 below.

The accumulation of chemical substances contained in tebuthiuron and bromacil in non-target species is not always well researched. Evidence of especially the accumulation of chemical components and remains from tebuthiuron and bromacil in non-target plant species like trees and grass are not found.

#### 7. THE EFFECT OF THE ACTIVE INGREDIENTS OF SELECTED ARBORICIDES IN SOIL

Over the past 50 years, the intensive use of pesticides has increasingly become a matter of environmental concern. Of particular concern is the fact that herbicides applied to soils potentially affect the activity of non-target soil microbes (Chandra, *et al.*, 1960; Cole, 1976; Haney, *et al.*, 2002; Araujo, *et al.*, 2003; Crouzet, et al., 2010; Sebiomo, *et al.*, 2011) as well as arthropods (Edwards & Thompson, 1973; Krogh, 1991; Riepert & Kula, 1996). These non-target effects may reduce the performance of important soil functions such as organic matter degradation and the nitrogen cycle (Brussaard *et al.*, 1998). Ignoring the potential non-target detrimental side effects of any chemical applied to soil, may thus have dire consequences for agriculture by rendering soils infertile, crops non-productive and less nutritious (Altman & Campbell, 1977; Bastida *et al.*, 2008).

The soil microbial community is a complex picture of interwoven relationships between organisms of different trophic levels, this will lead to many indirect effects. Some microbial groups can use an applied pesticide as a source of energy and nutrients, even though the pesticide may be toxic to other organisms (Cullington & Walker, 1999). Chaudhry and Cortez (1988) isolated a gram-negative rod, identified as a Pseudomonas sp., from soil by using bromacil as the sole source of carbon and energy. This microorganism also showed the potential to decontaminate soil samples fortified with bromacil under laboratory conditions. There are two important implications of microbial diversity in terms of trophic relationships. Firstly, a decrease in diversity will generally result in the risk that there is a decrease in the ability of the biological system to respond to perturbations (Ekschmitt and Griffiths, 1998). Secondly, bacterial diversity reflects the state and history of influences on the microenvironment, the diversity itself gives an indication as to how stressed the ecosystem has been.

Soils in semi-arid ecosystems are especially susceptible to the effects of inappropriate land-use and management, which leads to permanent degradation and loss of Microbial and arthropod diversity is of greater significance than in productivity. temperate ecosystems since, due to the harsh conditions, there is a lower number of species in a specific niche, a fact that makes the ecosystem more fragile and sensitive to disturbances (Wall and Virginia, 1999). A key factor in the degradation of soils in general is the loss of natural plant cover, allowing soil water erosion and salinisation to occur. This further aggravates the effects of the semi-arid conditions (Garcia et al., 1996; 1997) and leads to a loss of soil guality and fertility and the subsequent abandonment of the land for agricultural purposes. Another aspect of arid ecosystems which emphasizes the importance of soil flora and fauna is their dependence upon the amount of rainfall, which acts as a trigger to initiate their specific ecological functions. Since rainfall periods in semi-arid ecosystems are scarce and unpredictable, there are only a few windows of opportunity for biological activity. Under these conditions, the number of species and their productivity might be of a great importance to the functioning of the ecosystem.

This review firstly, focuses on biotic and abiotic environmental factors that play a role in the efficiency of herbicides in general, and more specifically, bromacil and tebuthiuron. Secondly, attention will be devoted to the non-target effects of herbicides on important soil processes such as the decomposition of organic matter, aggregation, nitrogen dynamics and soil enzymes which are driven by the activity of soil microbes. These processes essentially describe the functional diversity of soil biota. Thirdly, the effects of herbicides on the biological diversity of soil will be discussed in the context of the structural diversity of soil flora and fauna. This will be followed by a brief review of biochemical and molecular techniques suitable for making a qualitative and quantitative analysis of soil health.

#### 7.1. Edaphic Factors Affecting Herbicides

A number of processes are responsible for removing herbicides and other pesticides from the original site of application. These include processes such as retention, transport and degradation (Gunasekara *et al.*, 2007). Adsorption to both organic and inorganic matter in soil will influence the leaching, bioavailability and degradation of the herbicides (Li *et al.*, 2003; Gunasekara *et al.*, 2007; Flores *et al.*, 2009). Transport of herbicides within the soil compartment can occur downward into the soil profile (leaching), across the soil surface (runoff), or into the air (volatilisation). Each can be a combination of more fundamental processes including adsorption, convection, and diffusion. For the herbicide which is intercepted by plants, the chemical may be taken up by the plant itself, may be washed off of the foliage by precipitation or irrigation onto the soil, may undergo photo-degradation on plant surfaces, or may volatilise back into the air.

In the soil environment, some herbicides remain attached to soil particles or organic matter, others are adsorbed by dust and clay particles (Alexander, 1999), while some are leached out, migrate into the ground water or are distributed by surface runoff (Craven & Hoy, 2004). Herbicides vary from each other in terms of their potential to persist in soil and several factors affect herbicide persistence in the soil environment (Tomlin, 1997). According to Karlen *et al.* (2003), these factors can be divided into categories that interact with each other, including soil factors, climatic conditions, plant or microbe interactions and herbicide properties. On the other hand, interactions between various processes such as chemical decomposition and nutriënt uptake by plants are responsible for the disappearance of pesticides from soils (Gomez *et al.*, 1996). It is therefore of the utmost importance that these dynamic processes are taken into account when considering the efficiency and sustainability of herbicide application.

#### 7.1.1. Physico-chemical properties

The variability of soil in terms of its physical, chemical and biological constituents makes it a very a heterogeneous medium. Soil consists of various sized inorganic mineral particles (sand, silt and clay), reactive and stable forms of organic matter, several living organisms (earthworms, arthropods, bacteria, fungi, algae, nematodes, etc.), water and gases including 0<sub>2</sub>, CO<sub>2</sub>, N<sub>2</sub> and CH<sub>4</sub>. The biotic or living activities are influenced by physical and chemical properties of soil which regulate the interchange of molecules/ions between the solid, liquid and gaseous phases. This, in turn, controls the cycling of nutrients, plant growth and decomposition of organic materials. Soil thus plays a crucial role in completing the cycling of major elements (C, N, P and S) required for biological

systems, degradation of organic wastes and detoxifying of certain hazardous compounds. The role of soil in the recycling of organic materials into carbon dioxide ( $CO_2$ ) and water and the degrading of chemical pollutants is achieved by microbial decomposition, chemical hydrolysis, and sorption reactions (Doran and Parkin, 1994; Doran *et al.*, 1996; Doran, 2002).

Soil quality plays an important role in the effect it has on pesticides. The depth and the rate of pesticide leaching, for example, is influenced by soil texture and structure. It is known that sandy and gravelly soils allow water and pesticides to leach through quickly. A heavy clay soil does not allow for rapid leaching (Devlin *et al.*, 1992). Water that moves down through soil or through cracks and worm tunnels transports water-soluble substances. The herbicides 2,4-D and tordon are leached easily in soil while chemicals such as paraquat, which are strongly absorbed onto clay and humus, show limited downward movement Soil pH can play a major role in how tightly a herbicide is adsorbed to soil particles (Devlin *et al.*, 1992).

To assess soil quality, indicators representing the physical, chemical and biological controlling components of soil are necessary (Kennedy & Papendick, 1995). This is complicated because of the interactions of these components with time, space and intensity. Defining soil quality indicators should involve a holistic approach rather than a reductionist approach (Doran and Parkin, 1994). Soil quality indicators usually include soil organic matter, biological activity and soil biodiversity, soil structure and porosity, available water capacity, plant available nutrients, cation exchange capacity, soil acidity, soil salinity and depth of rooting and crop vigour (Shaxson, 1998).

#### 7.1.2. Soil texture and structure

Soil texture refers to the relative proportions of various sized particles of sand, silt and clay within the soil matrix. It is important because it determines the ability of the soil to hold nutrients and water. Soil composition includes the textural entities as well as organic matter (Bardgett, 2007). It relates to soil structure which reflects the binding of the various mineral particles into larger aggregates or a ped and requires the action of physical, chemical and biological This will be discussed further on. The gaps that occur between factors. particles of different sizes are called pores. These pores determine water drainage, gas exchange with the atmosphere, soil strength and water retention for the use of plants. Good soil structure is recognized as a key attribute of fertile and biologically active soil and will thus play a crucial role in the adsorption of herbicides to soil particles or peds, thereby having important implications for the functioning of the herbicide and its bio-availability to soil microorganisms (Alva & Singh, 1991).

#### 7.1.3. Soil water

Water plays a pivotal role in the functional diversity of microbes and microfauna, especially in arid ecosystems (Kaffe-Abramovich & Steinberger, 2006). Functional diversity is the ability of the soil microorganism community to use a wide spectrum of various substrates (glucose, protein, cellulose, etc.) and thereby to contribute to important soil processes such as decomposition and mineralisation. In arid soils, functional diversity is of greater importance than temperate regions since, due to the harsh desert conditions, there is a lower number of species in a specific niche, a fact that makes the ecosystem more fragile and sensitive to disturbances (Wall and Virginia, 1999). Another aspect of arid ecosystems which shows the importance of soil microbes and fauna is their total dependence upon rainfall, which acts as a trigger to initiate normal functioning. Moisture content influences microbial processes through direct effects (i.e. reduced water availability) or indirect effects, e.g. solute diffusion, chemical availability and aeration (Sommers *et al.*, 1981).

The efficiency and environmental impact of pesticides are influenced by their persistence and ability to move through the soil profile and water obviously plays an important role here. Pesticides which are not readily degraded or adsorbed by the soil colloids sometimes leach through the soil profile, thereby contributing to the contamination of groundwater (Alva and Singh, 1991). Pesticide leaching alters with a change in use patterns, soil texture, total organic carbon in soil, half-life and depth of water (Domagalski & Dubrovsky, 1992). The moisture content of soil has been determined to be one of the most significant environmental parameters which influences the rate of herbicide volatilisation. Volatilisation is considered one of the primary pathways for herbicide dissipation from the site of herbicide application. Under unfavourable conditions, losses that result from volatilization can reach 80-90% within a few days although such rates are dependent upon climatic and microclimatic conditions. In general, herbicides volatilize more rapidly from moist than dry soils. The reduced volatilization of a herbicide under dry conditions has been attributed to the exposure of additional adsorption sites on the soil by the evaporation of water from the soil surface.

The urea herbicides generally have high water solubility and low tendencies to adsorb to soil, therefore they are mobile in soil (Tomlin, 1997; García-Valcárcel & Tadeo, 1999). Tebuthiuron was found to leach significantly to a depth of 1.2 m within 18 days of its application and 30 mm rainfall (Meinhardt, 2003; Matallo et al., 2005). The transportation of tebuthiuron to the root zone is thus dependent on precipitation (Whisenant and Clary, 1987). The uracil, bromacil can contaminate groundwater (Rosner et al., 1999, Singh et al., 1985) and was weakly adsorbed by soils when it was applied at rates of 4 and 1.5 l/hr in tests conducted to study the effects of wetting and drying cycles on the herbicide. After several cycles of wetting and drying, bromacil was completely leached from the original application sites and was concentrated at the outer edges of Offsite leaching is the main route by which bromacil the wetted zones. disappears from treated soils. The amount of leaching is dependent on the soil type and the amount of rainfall or irrigation water. The potential for bromacil to leach and contaminate groundwater is greatest in sandy soils. In regular soils, it can be expected to leach to a depth of 2-3 ft. Bromacil should therefore not be used near drinking water reservoirs or in well recharge areas because of its mobility in soil.

#### 7.1.4. Organic matter and clay content

Soil organic matter contains 3-4 times as much carbon as is found in the entire world's living vegetation. It contributes to soil quality by influencing specific

soil functions which include: serving as a medium for plant roots; regulating the flow of water, air and nutrients; portioning precipitation into plant-available-, ground-, and surface-water; serving as a repository for atmospheric carbon and mitigating the impacts of pollutants on human and ecosystem health (Doran and Parkin, 1994). Soil organic matter or soil organic carbon acts as an aggregate stabiliser thereby influencing soil porosity which in turn contributes to changes in gas exchange reactions and water relations. Soil organic matter constitutes a significant amount of the carbon cycle and is a repository for nutrients. It also has an influence on many essential biological and chemical processes and plays a crucial role in nutrient release and availability (Henderson, 1995; Nambiar, 1997).

Micro-organisms are responsible for the decomposition and transformation of organic matter including all nitrogen and carbon transformations (Alexander, 1977; Apsimon *et al.*, 1990). These functions are performed by the millions of species of microorganisms present in soil. Estimates that soil microorganisms constitute about one quarter of the total biomass on earth are common. Soil microbial activity thus contributes to the liberation of nutrients available for plants but also to the mineralisation and mobilisation of pollutants and xenobiotics. Microbial activity encompasses a wide variety of activities carried out by microorganisms in soil, it is different to biological activity which includes activities of other soil organisms such as arthropods as well as plant roots (Nannipieri *et al.*, 2002).

Bromacil and tebuthiuron are both influenced by organic matter and clay and behave differently on different types of soils with different constituents (Coffman *et al.*, 1993). Bromacil is more strongly adsorbed to by organic matter colloids rather than clay particles; as a result it is more persistent and less mobile in soils with high organic matter content (5% or more) (James & Lauren, 1995). Soils with moderate to high organic matter content may retain bromacil residues for 1 to 2 years, thus, a soil half-life of 3 to 7 months is more likely in soils with low organic matter content (less than 5%). An even shorter half-life is possible in sandy soils treated with bromacil due to its movement out of the soil and into groundwater via leaching (Van Driesche, 1985). A soil with high organic matter content will also bind bromacil and prevent it from being available in soil solution, this obviously will affect it effectiveness on plants. Clay and organic matter content also exerts a direct effect on the toxicity of tebuthiuron with an increase in toxicity as clay and organic matter increases. The same applies for the adsorption of tebuthiuron to soils, with the highest in organic soils, intermediate in clay soils and lowest in sandy soils (Geisshuhler et al., 1975). A study conducted by Duncan and Scifres (1983) revealed that the phytotoxicity of tebuthiuron is inversely related to clay and organic matter content. The impact of tebuthiuron on Mimosa depended on soil clay content; in the soils with lowest clay content tebuthiuron was the most effective in killing Mimosa seedlings (Muller et al., 1997).

#### 7.1.5. Aeration and porosity

The aeration status of agricultural soil is usually very difficult to characterise because of the temporal and spatial heterogeneity that characterises it. It usually fluctuates between extremes of flooding and dry periods due to rain or irrigation. A steady-state system can only realistically be envisioned in flooded soils and non-irrigated dessert soils. Soil physical properties and the content of decomposable organic matter are the main factors determining the soil aeration status and micro-organism populations are drastically affected by poor aeration. Since microorganisms, especially bacteria and fungi, are the most important degraders of herbicides, environmental conditions that favour microbial development in the soil such as temperature, moisture, and aeration will also favour the degradation of chemical compounds,. Soil micro-organisms require oxygen for activities such as the decomposition of organic matter, nitrification, sulphur oxidation. A deficiency of oxygen in soil slows down the rate of microbial activity (Sommers *et al.*, 1981; Stepniewski *et al.*, 1993) and the decomposition of organic matter is retarded and nitrification arrested.

Compaction tends to severely limit aeration and water storage unless porosity is created by powerful physical or biological processes (Beulke *et al.*, 2004). As mentioned previously, soil moisture content influences microbial processes through indirect effects such as solute diffusion, chemical availability and aeration (Sommers *et al.*, 1981). The general quality of feeding resources and/or access to nutrients is thus low in compacted soils, limiting their assimilation drastically, unless complex processes, mainly based on multispecies biological interactions, allow the constraint to be lifted. This can be done by ecosystem engineers of any kind who have the potential to enhance ecosystem function in soil, probably more than in any other ecological medium (Lavelle *et al.*, 1997).

#### 7.1.6. Temperature

Arid regions are characterised by low and unpredictable rainfall, high evapotranspiration, low soil organic matter content, high soil pH and salinity, and temperature extremes (Freckman and Virginia, 1989). Any environmental change or other perturbation that affects plant species composition or physiology, soil texture, soil chemistry, and soil climatic factors, like soil moisture and soil temperature, may alter structural and functional diversity of soil biota (Wall & Virginia, 1999). Because of the complexity and numerous interactions of soil biota, the patterns of responses at the species level are difficult to predict (Niles and Freckman, 1998). It therefore follows that their effect on herbicide degradation or persistence is very difficult to predict.

Soil temperature is a key parameter influencing pesticide volatilisation, because pesticide physio-chemical properties are temperature dependent. A temperature increase can be expected to enhance volatilisation; however, this behaviour is limited by low moisture levels. Soil drying tends to promote the adsorption of the pesticide onto the soil matrix, thus limiting its availability for transport to the soil surface. A higher air temperature tends to favour volatilization from plants and soils, because the vapour pressure of the pesticide over an aqueous solution is exponentially temperature dependent (Freckman and Virginia, 1989).

#### 7.1.7. Soil acidity and alkalinity

An important property of any soil solution is it's acidity, neutrality, or alkalinity; states normally related to pH. Acid soils have a pH < 7 and alkaline soils have a pH > 7. The pH of mineral soils typically ranges from about 3.5 to about 8.5. Organic soils may have a lower pH. As pH drops below 6, aluminium can occupy a significant portion of the cation exchanger phase of soils, (Buol *et al.* 1997), while exchangeable bases (e.g.,  $Ca^{2+}$ ,  $Mg^{2+}$ ,  $K^+$ ,  $Na^+$ ) are more dominant at higher soil pH (i.e., base saturation is greater). Soils with pH between 8 and 8.5 typically contain calcite. Higher pH levels (> 9) can occur in arid-zone soils with high levels of soluble salts, particularly sodium.

Soil pH controls nutrient availability and directly impacts on soil biota. Solution pH can determine the solubility and the ionic state of both inorganic and organic substances. Most soil organisms have a preferred pH range (Paul and Clark, 1989). For example, bacteria generally prefer a near neutral pH range, while fungi prefer a more acidic range. Actinomycetes, on the other hand, do not tolerate acidic conditions very well. Earthworms prefer a neutral to slightly basic pH range and litter feeding arthropods prefer a more acidic range (Lavelle and Spain, 2001). Thus solution pH can have an enormous influence on organic matter turnover rates in soil which in turn will influence herbicides such as bromacil and tebuthiuron as mentioned previously.

Based on knowledge of the biochemical properties of soils at varying levels of acidity and organic matter content (Coulson et al., 1960; White, 1994), it may be hypothesised that organisms living in acid organic soils are more tolerant of phenolic and terpenic compounds than organisms living in neutral organomineral soils (Ponge et al., 2002; Loranger et al., 2001). Thus, the effects of pesticides on non-target organisms can be expected to vary according to soil features, in particular acidity, organic matter, clay and water content, not only because of the impact of these factors on the fate of organic compounds (Mortland et al., 1986; Akhouri *et al.*, 1997), but also because of different tolerance levels of different soil biocenoses. The latter point has remained unstudied until now.

#### 7.2. Biological properties of soil

Soil contains an enormous diversity of arthropods, bacteria, algae, fungi, protozoa, viruses and actinomycetes that are responsible for determining biogeochemical cycles, the turnover processes of organic material and the fertility and quality of soils. Interactions between these organisms include predator-prev relationships, arazina, and symbiosis. These interactions enable processes such as decomposition and mineralization, which are essential to preserving soil quality and productivity. The soil microbiota which is both high in density and diversity, are able to modify their energetic performance and activity rates in an ever changing The microbial consortium therefore possesses the ability to environment. accommodate environmental obstacles by adjusting the activity rates, biomass and community structure of microorganisms (Scholter *et al.*, 2003). The fate of pesticides may be affected by microbial enzymes (phenol oxidases such as laccases or peroxidases) through oxidative coupling reactions. This can lead to the formation of either polymeric products much less soluble in water than the parent monomers, or to their direct incorporation into humic substances and organomineral colloids.

#### 7.2.1. Microbial Diversity

A single gram of soil contains somewhere in the order of  $10^5 - 10^8$  bacteria,  $10^6 - 10^7$  actinomycetes and  $10^5 - 10^6$  fungal and  $10^4$  algal colony forming units. Following extraction of soil DNA, Torsvik *et al.* (1996) estimated that one-gram of soil contained several thousand bacterial species. There are probably millions of species of microorganisms within the terrestrial ecosystem but only ca. 5% have been identified and/or cultured. With the exception of a few specific populations, our current understanding of microbial functioning has generally been limited to gross estimates of the size and activity of the microbial biomass as a single 'black box' within the soil (Jenkinson and Ladd 1981; Dalal 1998).

The term diversity describes the species makeup within a community of living Taxonomic diversity has been defined as the number of organisms. significantly different bacterial types (richness) and their relative abundance (evenness) in a bacterial assemblage or community (Atlas 1991). It is a measure of a community's entropy, where the greater the heterogeneity of the populations, the greater the diversity of the community (Loreau, et al., 2001). Functional diversity, however, is the number of different processes or carbon source utilisation patterns taking place in a community. Microbial functional diversity reflects the ability of the microbial population to utilize a wide spectrum of substrates (Huang, 2005; Kaffe-Abramovich & Steinberger, 2006). Functional or metabolic diversity of microbial communities, defined by the substrates used for energy metabolism, are crucial for the long-term stability of an ecosystem (Pankhurst et al., 1996; Green & Bohannan, 2006). Functioning microbial communities are the basis of important ecosystem services (e.g. nutrient cycling, detoxification of pollutants in soil) which represent inherent economic value.

Degree of sensitivity	Organisms / Functions
High	Nitrifiers
	Rhizobium
	Actinomycetes
	Organic matter decomposition
	Nitrifiction
Medium	Bacteria
	$CO_2$ production / $O_2$ uptake
	Fungi
	Denitrification
	Ammonification
Low	N2 fixation
	Azotobacter
	Ammonifiers
	Protein degraders

## Table 6.Sensitivity of microorganisms to herbicides with respect to<br/>losses of organisms or functions (Domsch *et al.*, 1983).

Phenotypic and functional diversity measurements are restricted to the subset of genetic information expressed under given environmental conditions. On the other hand, genetic diversity reflects the total genetic potential in the microbial community, but due to selective growth and successions the genetic diversity will also reflect changes in environmental conditions. Diversity is expressed in different ways: as inventories of taxonomic groups, as single numbers (diversity indices), as phylogenetic trees, or number of functional guilds. Some microbial groups will be able to use an applied pesticide as a source of energy and nutrients, whereas the pesticide may well be toxic to other organisms (Cullington & Walker, 1999).

#### 7.2.2. Microbial biomass

Microbial biomass is defined as the living component of soil organic matter (but excludes macro-fauna and plant roots) and is the eye of the needle through which all organic matter needs to pass (Jenkinson & Ladd, 1981). Although it comprises less than 5% of organic matter in soil, microbial biomass performs at least three crucial functions for plant production in the soil ecosystem. It is a labile source of carbon, nitrogen, phosphorous and sulphur; it is an intermediate sink of carbon, nitrogen, phosphorous and sulphur; and is an agent of nutrient transformation and pesticide degradation (Dalal, 1998). Microorganisms form symbiotic associations with roots, act as biological agents against plant pathogens, contribute towards soil aggregation and participate in soil formation (Mekwatanakarn & Sivasithamparam, 1987; Nannipieri *et al.*, 2002).

Results of work by Sanders et al., 1996, suggests that sites with different land use history may have different degradation patterns of bromacil. They showed that substrate-induced respiration (and therefore soil microbial biomass) was significantly reduced by addition of bromacil and this effect was apparent for a 11 month period after application. The magnitude of this effect was the same irrespective of when the herbicide was applied, or whether it was applied once or twice. The effects the authors observed appear greater than the majority of herbicide effects reported in the literature (Wardle 1995), and this appears to be a direct effect since all the plots were kept weed free. Since the magnitude of the microbial biomass is a key factor in regulating pesticide decomposition rate (Anderson, 1984), their results suggest that the toxic effects of bromacil on the microbial biomass could delay its breakdown at least initially. Basal respiration: substrate induced respiration ratio is enhanced when the microbial biomass is stressed or disturbed and acting inefficiently, and is wasting a higher proportion of its carbon resources as respired CO<sub>2</sub> (Anderson & Domsch 1985; Wardle et al., 1993; Perucci et al., 2000).

Microbial biomass can be used to assess the biological status of soil because it represents the fraction of the soil responsible for the energy and nutrient cycling, and the regulation of organic matter transformations which is sensitive to management or pollution. Microbial biomass is a sensitive indicator of soil quality and health which can be determined by several methods to be discussed further on in this review.

#### 7.2.3. Microbial metabolism

The ability of microbes to metabolise certain herbicides has received much attention over recent years. However, the metabolisation of these chemicals might produce toxic metabolites and a variety of microorganisms are known to utilise organic pesticides as the sole carbon or energy source, adding to the pollution problem (Kouras et al., 1998). Only a few soil-applied herbicides have been shown to be susceptible to mineralisation by pure cultures of The lack of mineralisation may be due to the structural microorganisms. diversity of herbicides, which contains several structural groups requiring multiple catabolic enzymes that are not all found in a single organism (Shelton et al., 1997). In soil it is more than likely that the degradation of herbicides starts with an enzymatic attack by relatively non-specific oxidases like the peroxidases produced by fungi and actinomycetes. Hydrolases and/or ring cleavage enzymes are responsible for further metabolisation which results in products that are mineralised by means of catabolic pathways (Esposito et al., 1998).

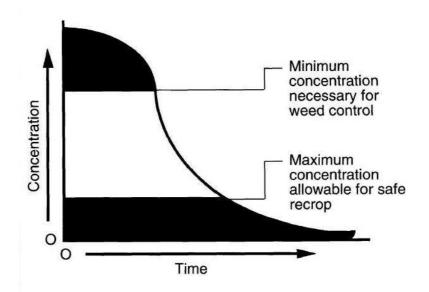
#### 7.3. Degradation of herbicides

Herbicide degradation in soil may be photochemical, chemical or microbial in nature. While photochemical decomposition predominates in air and water, only a small percentage of pesticides is decomposed in that way in soil. Chemical decomposition of herbicides in soil evolves through hydrolytic and non-hydrolytic transformations and oxidation. Microbial degradation is considered to be the most important of the transformation processes that determine the persistence of herbicides in soil (Souza *et al.*, 1999; Gunasekara *et al.*, 2007). Microorganisms are efficient decomposers of aliphatic and hydroxyl compounds, but they decompose aromatic substances at a slower rate. The compounds that contain oxygen, sulphur or nitrogen in the ring are slowest to decompose (Janjic et al., 1996).

The environmental stability of a herbicide is strongly dependent on its tendency to decompose or break down into an inactive or nontoxic form (or in some cases a more active or toxic form) as a result of reactions that may involve living organisms such as bacteria and/or fungi (Chandra *et al,* 1960). Reactions not involving living organisms are abiotic and may involve light or catalytic surfaces such as soil clays (Gunasekara *et al.,* 2007). Enhanced biodegradation has been reported for a wide range of pesticides in soils (Kaufman, 1987; Racke and Coats, 1990), including some substituted ureas (Walker and Welch, 1991, 1992; Roberts *et al.,* 1993). Whether inactivation or detoxification is adequate to remove risk associated with herbicides has been a subject of much debate; however, most agree that persistence of an inactive form of a herbicide poses less risk than persistence of the active form.

Enhanced degradation rates (i.e. reduced microbial lag phase) of chemicals can occur after repeated applications to the same soil (Roeth 1986, Smith and Lanfond 1990) as a result of preferential selection of the microorganisms/biochemical pathways involved. This adaptation increases the rate of biodegradation and is so effective in some instance that the efficacy of the pesticide (Roeth, 1986; Felsot, 1989) or herbicide (Audus, 1949) is reduced sufficiently to limit plant productivity.

The amount of herbicide available to soil micro-organisms depends on various factors, including available nutrients, pH, temperature, and moisture, though they differ in importance depending on the pesticide involved (Weber et al., 1993). There exists some controversy regarding the degree of bio-degradation of various herbicides. For example, the degradation of glyphosate in most soils is slow or non-existent, since it is not "biodegradable" and degradation is primarily by microbial co-metabolism when it does occur (Huber and Graham, 1999; Huber et al., 2004). In contrast, Araujo et al (2003) claimed that glyphosate is indeed biodegraded soil microorganisms and that this has a positive effect on the soil microbial activity, both in the long- and short term. Synergistic interactions of the microbial community in the rhizosphere may also facilitate degradation of recalcitrant compounds and atrazine concentrations for example, decrease faster in the rhizosphere compared to non-vegetated areas (Costa et al., 2000). The degradation of atrazine is higher in a rhizosphere system, where the half-life is 7 days, compared to a non-vegetated control where the half-life is greater than 45 days (Costa, et al., 2000).



#### Figure 2. Herbicide dissipation over time.

Several studies have mentioned the slow natural bio-degradation rate of phenylurea herbicides in various soils and subsurface environments (Hill et al., 1955; Ross & Tweedy, 1973; Pieuchot et al., 1996; Vroumsia et al., 1996; Zablotowicz et al., 2000; Sørensen & Aamand, 2001; Sørensen et al., 2003; Dube et al., 2009). Several bacterial and fungal isolates from a variety of soils have been shown to degrade the N-methoxy-N-methylurea or N,N-dimethylurea side chains of many phenylurea herbicides (Hill et al., 1955; Tixier et al., 2000; Cullington & Walker, 1999; Widehem et al., 2002). Cullington & Walker (1999) reported accelerated biodegradation of the phenylurea, diuron in soil by a single isolate of soil bacterium that degraded a range of phenyl-ureas in liquid culture, with degradation rate in the order а linuron>diuron>monolinuron>metoxuronoisoproturon. However, the N-monomethyl and demethylated derivatives of diuron were not degraded. Degradation of diuron and linuron resulted in accumulation of a single metabolite, which had the same

retention time as 3,4-dichloroaniline. Substantial in-field heterogeneity in degradation potential may only occur for recalcitrant herbicides such as phenylureas and triazines, where the ability to degrade the compounds most likely is restricted to small groups of micro-organisms. In contrast, more easily biodegradable pesticides, that a broad range of micro-organisms are able to metabolise such as the phenoxyalkanoic acid herbicides and the carbamate insecticides, will probably result in a more even in-field distribution of the degradation potential (Sørensen *et al.*, 2003). Fungal degradation pathways of phenyl-ureas differ from the bacterial pathways and yield different metabolites (Badawi *et al.*, 2009). For example, degradation of isoproturon, chlorotoluron and diuron involves successive N-demethylation and, in the case of isoproturon and chlorotoluron, additional hydroxylation.

Bromacil is mainly degraded by micro-organisms in the soil and several forms of micro-organisms are involved in the process such as the bacteria Pseudomonas spp. which can use bromacil as a source of carbon (Chaudhry and Cortez, 1988) as well as several other taxa of microorganisms (Torgeson & Mee 1967). Bromacil has varying effects on soil microbial populations depending on herbicide concentrations and the microbial species present. Low residue levels can enhance populations while higher levels can cause population declines (Tu et al., 2001). Tebuthiuron is known to dissipate more rapidly from tropical field soils than from temperate-zone soil (Chang & Stritzke, 1977; Mostafa & Helling, 2003). It is surmised that faster loss is biologically-mediated, a consequence of higher mean soil temperature and moisture content (the latter influenced by seasonal Mostafa & Helling, (2003) confirmed the presence of precipitation patterns). bacteria, isolated from soil which could utilize the herbicides as sole carbon and nitrogen sources. They identified the major organisms through rRNA analysis, as Methylobacterium, Paenibacillus, Microbacterium, and Rhodococcus spp.

#### 7.4. Persistence of herbicides

Soil persistence is the length of time a herbicide remains active in soil and herbicides vary in their potential to persist in soil. Several factors determine the length of time herbicides persist, including soil factors (soil composition, soil chemistry and microbial activity), climatic conditions (moisture, temperature and sunlight) and herbicidal properties (water solubility, vapor pressure and the compound's susceptibility to chemical and microbial breakdown) (Curran, 1998). Ideally a herbicide should control or eradicate the targeted species selectively, remain stationary at the site of application and degrade rapidly once its purpose is achieved (Dowd *et al.*, 1988).

Persistence in the soil environment together with a low degradability rate can become a cause for concern, especially due to the ecological risks this might pose (Dowd *et al.*, 1998, Muszkat *et al.*, 1998, Singh *et al.*, 2002, Rosner *et al.*, 1999, Girotti *et al.*, 2008). The efficiency and environmental impact of pesticides are influenced by their persistence and ability to move through the soil profile and soil quality. Soil composition, soil chemistry and microbial activity (biological activity) are elements of soil quality (Doran & Parkin, 1994) that can influence herbicide persistence. Microbial community function in soil (i.e. functional diversity) is also a key component that influences herbicide persistence in terms of degradation potential (Riffaldi *et al.*, 2002). Pesticides which are not readily degraded by

microbes or adsorbed by the soil colloids sometimes leach through the soil profile, thereby contributing to the contamination of groundwater. Groundwater contamination could be severe, not only in nature but for the general public as well (Alva and Singh, 1991).

A herbicide's persistence in soils is described by its half-life (also known as the DT50) which is the time it takes for half of the herbicide applied to the soil to be dissipated (Tu *et al.*, 2001). Semi-arid soils are characteristically low in organic carbon, leading to low soil microbial activity. These factors are believed to contribute to higher soil mobility characteristics and prolonged persistence of certain pesticide residues in semi-arid soils. Prolonged persistence of pesticides combined with high soil mobility, are indicators of high pollution potential of a pesticide. Soil organic carbon water partitioning coefficient (Koc) is the the ratio of the mass of a chemical that is adsorbed in the soil per unit mass of organic carbon in the soil per the equilibrium chemical concentration in solution. A Koc value of < 100 indicates a mobile pesticide (Branham *et al.*, 1995).

Relatively few soil applied herbicides have been shown to be susceptible to mineralization by pure cultures of microorganisms (Kaufman & Blake, 1973; Liu *et al.*, 1990; 1991; Shelton *et al.*, 1996). This probably is due to the fact that most herbicides contain a variety of structural groups requiring different catabolic enzyme systems which are usually not found within a single organism. In soils one likely scenario for the complete degradation of herbicides may be the initial enzymatic attack by relatively nonspecific oxidases (such as the peroxidases produced by fungi and some actinomycetes), followed by further metabolism by hydrolases and/or ring cleavage enzymes, eventually resulting in products which are mineralized via catabolic pathways. Shelton *et al.*, (1996) showed that a strain of *Streptomyces* (strain PS1/5) had the ability to metabolize both bromacil and tebuthiuron, with dextrin as carbon source and either ammonium or Casamino acids as nitrogen source.

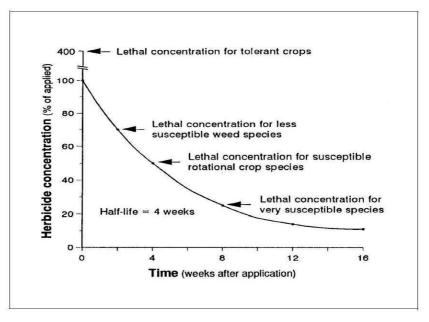
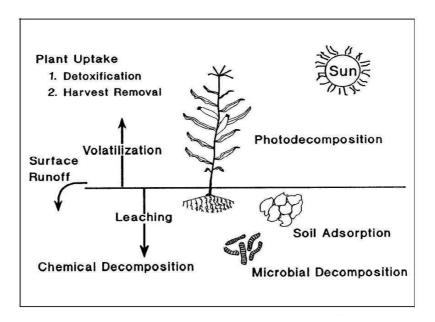


Figure 3. Effect of herbicide concentration on half-life. (Devlin *et al.*, 1992)

Bromacil has a lengthy soil half-life ranging from 2 to 8 months depending upon the patterns of use and other environmental factors such as temperature and availability of water (Meister, 1998). A report by Sanders *et al.*, (1996) showed that bromacil was degraded within 4 to 6 months when it was applied once compared to when it was applied twice in the same season; it was also reported that Bromacil persisted in the top 75 mm of soil for nearly a year (Alavi *et al.*, 2008). Laboratory studies show that 5-30% of bromacil is lost six to nine weeks after application to the soil, as carbon dioxide, an odourless, colourless gas (EXTOXNET, 1993). There is however very little loss of the herbicide from dry soil at increased temperatures and long exposures to sunlight. Bromacil moves quite readily through the soil (EXTONET, 1993, Rosner *et al.*, 1999); this is because bromacil adsorbs soil particles, with a Koc value of 32 g/ml (de Paz & Rubio, 2006; EXTONET, 1993), making it a good candidate for leaching and thus groundwater contaminant (Gomez *et al.*, 1996).



## Figure 4. Factors affecting persistence of herbicides applied to crops. (Devlin et *al.*, 1992)

The performance of bromacil is influenced by soil characteristics, water availability, vegetation structure and diversity. Soils with low clay or organic matter content are highly leachable, therefore require lower application rates of bromacil (Hornsby *et al.*, 1996). Depending on the soil properties and climate (Rhodes, 1970: Reddy et al., 1992), bromacil can either be persistent (Machado-Neto & Victoria-Filho, 1995) or mobile (Russo *et al.*, 1998) in the environment. It is strongly absorbed by organic matter and to a lesser extent by clay particles, thus it is more persistent and less mobile in soils with a high organic matter content (Rhodes *et al.*, 1970). Shipman (1983) found that organic matter content, cation exchange capacity, total nitrogen and soluble salt concentration were significantly correlated with the persistence and increasing depth of bromacil residues in four soil types.

The effect of bromacil on microbial populations depends on herbicide concentration and microbial species present. Bromacil reportedly persists in the top 75 mm of soil for nearly a year (Alavi *et al.*, 2008). Soil with no previous bromacil use has been shown to have higher chemical residue levels in lower depths and slower degradation rates than soils with a 10 year history of asparagus management and associated bromacil use. Field dissipation studies have shown that phytotoxic residues of bromacil have persisted in both sand and clay soils for longer than 2 years following a single application of 1.2 kg bromacil/acre (Alavi *et al.*, 2008).

A study conducted by Johnsen and Morton (1989) showed that with tebuthiuron, little or no degradation takes place in semi-arid soil and that it is not lost by volatilization at normal soil temperatures and is not decomposed by sunlight. Tebuthiuron may however be lost from soils by microbial decomposition, leaching, and uptake by plants. Microbial decomposition is however not considered a predominant mode of degradation (Beste, 1983). Moisture often does not wet the entire soil profile, limiting tebuthiuron penetration in semiarid regions, so little tebuthiuron would be leached out of the soil profile. The uptake by plants depends on absorption of soil moisture and movement of tebuthiuron in soil-water. Thus, tebuthiuron would be lost very slowly from soils under semi-arid conditions. A further study conducted by Johnsen and Morton (1991), showed that tebuthiuron and its metabolites may be detected in current growing season foliage more than a decade after application in a semi-arid environment. It is uncertain how long after application tebuthiuron or its metabolites can be detected in plants under semiarid conditions.

#### 8. THE EFFECT OF THE ACTIVE INGREDIENTS OF SELECTED ARBORICIDES ON SOIL MICROBIAL ACTIVITY

Microbial activity can be defined as the large variety of activities carried out by microorganisms in soil, (Bardgett, 2007). It contributes to the liberation of nutrients available for plants but also to the mineralisation and mobilisation of xenobiotics (Nannipieri et al., 2002). Nutrient cycling in soils involves biochemical, chemical and physiochemical reactions, with biochemical processes being mediated bv microorganisms, plant roots and soil animals. Most herbicides used at normal field rates are generally considered to have no major or long-term effect on total numbers of soil microorganisms or on gross soil microbial activities. In contrast, (García-Orenes, 2010) showed that the lowest levels of soil biological quality indicators were observed in plots with application of paraguat or glyphosate. Other reports indicate that herbicide application to the soil may lead to proliferation of general or specific organisms which can utilize the specific chemical (Katan & Eshel, 1973).

In general, herbicides affect soil microbes indirectly. Herbicides may be a source of nutrition for microbes (Cook & Hutter, 1981), in which case they significantly affect microbial growth and multiplication. However, herbicides also affect the microbes physiologically: a) by changing their biosynthetic mechanism (a change in the level of protein biosynthesis is reflected on the ratio of extracellular and intracellular enzymes); b) by affecting protein biosynthesis (induction or repression of synthesis of certain enzymes); c) by affecting the cellular membranes (changes in transport and excretion processes); d) by affecting plant growth regulators (transport of indolacetic acid, gibberellin synthesis and ethylene level); e) applied in high doses, they may kill microorganisms.

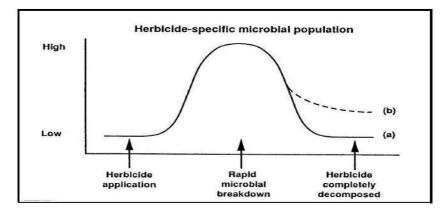


Figure 5. Effect of herbicide on microbial populations over a period of time. (a) shows microbial populations returning to original level after herbicide is decomposed; (b) shows microbial population stabilising at a level greater than before herbicide application. (Devlin *et al.*, 1992).

As mentioned previously, the effects of herbicides and other pesticides on microorganisms in soils depend on their inherent toxicity, diverse internal and external factors such as temperature, moisture, nutrient status, and cultivation of soil, and, particularly, interactions between the chemicals and different soil components. In many cases the influence of soil characteristics such as pH and content of humus,

clay, and Fe oxides is not adequately taken into account. Humus is the most elective sorbent for organic toxicants with pH controlling the surface properties. Therefore, depending on the humus content and pH of a soil, sorption can be less important or an elective means of detoxification (Welp & Brummer, 1999). There are therefore strong and complex interactions between organic pollutants and the physical, chemical and biological constituents of soil. However, there are a lot of indications that further factors, e.g., antagonistic and synergistic effects, ratio of nutrients to toxicants, influence the biocidal effects of herbicides in soil.

#### 8.1. Decomposition of organic matter

Semi-arid ecosystems are characterised by low species diversity (Wall & Virginia, 1999) due to the low number of species compared to less extreme climates, resulting in very little, if any, redundancy of species, where each species plays a key role in soil processes. This situation causes the system to become very sensitive to disturbances (Wall & Virginia, 1999). Other factors that turn the ecosystem into a sensitive one are low and unpredictable rainfall, high evapotransition, low organic matter content, high pH, and extreme salinity and temperatures (Freckman & Virginia, 1989). In these systems, every disturbance to a specific species in the soil population affects critical processes taking place in the ecosystem, such as decomposition, predator-prey relationships and energy flow. It therefore follows that chemicals such as pesticides that interfere with the growth and activity of microorganisms which influence these processes will therefore have a far greater effect on soil quality and productivity in arid ecosystems (Kaffe-Abramovich & Steinberger, 2006).

A study by Zhang *et al.*, (2010) showed that the herbicide 2,4-D butyl ester has substantial effects on microbial populations and microbial community structure in agricultural soils. In particular, the effects of 2,4-D butyl ester were greater in soil with low organic matter and fertility level than in soil with high organic matter and fertility level. Crouzet *et al.*, (2010) by measuring soil dehydrogenase activity (DHA) indicated that pure mesotrione affected soil microbial communities but that effects were only detected at doses far exceeding the recommended field rates. Soil DHA plays an important role in oxidation-reduction processes occurring in soil during organic matter decomposition (Dick *et al.*, 1996), and acts as a bioindicator of microbial activity.

El Fantroussi *et al.* (1999) studied the influence of the phenyl-urea herbicides, linuron and diuron on microbial populations in soil. They demonstrated differences in species in the treated soils compared to the control soils. These differences were expressed, among others, as a decrease in the functional diversity of the microbial community. Moreover, they reported a disappearance of certain species of bacteria such as *Acidobacterium* following the treatments, while other species of bacteria were stimulated. Their conclusion was that the structure of the microbial community that facilitates soil was altered as a consequence of the long-term usage of urea-based herbicides.

#### 8.2. Aggregation

Biological activity has the potential not only to stabilize soil structure through the production of organic substances capable of binding soil particles, but also to destabilize soil structure by decomposing organic binding agents. The balance between these two processes dictates the level of soil structural stability (Huang et al., 2005). Since organic matter responsible for the stabilization of soil structure is not inert and thus subject to decomposition, aggregation is a dynamic process in soils. Aggregation determines the pore distribution of soil, which affects both the distribution of water in the soil (specifically the degree to which pores are filled with water) and the extent to which biota are able to enter and occupy pore space (Elliott, 1986; Bardgett, 2007). Pore and aggregate sizes are highly determinative of bacterial distribution. Some studies have shown that bacteria may be physically protected from protozoan grazing in small soil pores. The fine soil texture may also hamper predation by increasing the distance protozoa must travel for feeding (Vargas and Hattori 1986; Heynen et al. 1988; Wright et al. 1995). Furthermore, several studies have indicated that bacterial diversity and abundance are different depending on the pore size (Kanazawa & Filip 1986; Kandeler & Murer 1993).

Soil microorganisms play an important role in the formation and stabilization of macro-aggregates (Gupta and Germida, 1988; Tisdall, 1994). Arthropods are also known to play a role in aggregate formation. Collembola have been shown to play a crucial role in maintaining ecological sustainability through promoting soil aggregation (Siddiky *et al.*, 2012). This points to the importance of considering organism interactions in understanding the formation of soil structure.

The amount of macro-aggregates is an important parameter to understand water infiltration, soil aeration, rootability and soil erosion. Macroaggregate stability is known to respond rapidly to changes in soil management (Tisdall & Oades 1982). Miller and Jastrow (1990) and Tisdall (1994) showed that the stability of macro-aggregates of several soils was related to hyphal length in soil. Besides the physical effects of enmeshment of macro-aggregates by hyphae (Tisdall and Oades, 1982), many hyphae produce extracellular polysaccharides to which micro-aggregates are attached and bound into stable macro-aggregates by the network of hyphae (Tisdall, 1994).

Mycorrhizae are highly specialized fungi that form symbiotic relationships with plant roots. These associations are extremely important to plant nutrition in virgin and cultivated soils, especially in soils of low fertility (Bardgett, 2007). The presence of mycorrhizae on plant roots is also much greater in semi-arid and infertile soils. Certain mycorrhizae have been shown to play an important role in soil aggregation (Rillig, 2004; Rillig & Mummey, 2006) and it follows therefore, that any detrimental effects on these fungi by herbicides will have negative consequences regarding soil structure. This aspect will be further discussed under Section 9.1.2.1.

#### 8.3. Nitrogen dynamics

Nitrogen is an integral component of all amino acids, which are the building blocks of proteins (including the enzymes), nucleic acids and chlorophyll. All living organisms depend in some or other way on the results of nitrogen fixation to synthesise proteins, nucleic acids and other necessary nitrogen-containing compounds. These occur in various states within an ecosystem as ammonium  $(NH_4)$ , nitrate  $(NO_3)$ , nitrite  $(NO_2)$  and molecular or atmospheric nitrogen  $(N_2)$ . Atmospheric nitrogen gas constitutes 78% of the earth's atmosphere; however the biologically available fixed nitrogen in the soil, oceans and the bodies of organisms only constitutes about 0.03% of that amount (Atlas & Bartha, 1998).

Amines and amino acids released from the decomposition (by mostly bacteria in neutral and alkaline environments and mostly fungi in acidic environments) of proteins are further decomposed by heterotrophic microorganisms during ammonification process. The microorganisms carrying out ammonification can be either aerobic or anaerobic. Some of the ammonium (NH<sub>4</sub>) released into the soil solution will be either converted to nitrites (NO<sub>2</sub>) or nitrates (NO<sub>3</sub>) by the process of nitrification carried out by photo-autotrophs, chemo-heterotrophs and a few bacterial species of chemo-autotrophs (Islam *et al.*, 2007). The different forms of nitrogen will then absorbed by plants, used by heterotrophic micro-organism to build new tissues, adsorbed to clay minerals, or released to the atmosphere as elemental nitrogen (Ashman & Puri, 2002). Plants and microbes use nitrate (NO<sub>2</sub>) as a source of nitrogen much the same as ammonium (NH<sub>4</sub>) whereby it undergoes a series of microbially mediated processes until it is returned to the atmosphere in the form of N<sub>2</sub> by denitrification (Bardgett, 2007).

#### 8.3.1. Nitrogen fixation

The most important natural biochemical process by which nitrogen is added to the soil is microbial fixation of atmospheric nitrogen. This is especially important in ecosystems were nitrogen is the limiting nutrient. Microbial mediated nitrogen fixation is the biochemical process by which nitrogen in the atmosphere is converted into ammonia via the enzyme complex nitrogenase. This reaction is strictly anaerobic but some microbes, for example *Cyanobacteria*, have the ability to protect the nitrogenase enzyme from oxygen deactivation by forming specialized nitrogen fixing cells called heterocyst (Rippka & Stanier 1978).

Nitrogen fixation is the only natural way nitrogen becomes bio-available to plants. Nitrogen fixing microbes are all included in the domain eubactria and can be divided into two groups namely those which form associations with plant roots and those which are free living. The bacteria which are involved in this process are often root associated and all nodule forming bacteria belong to the order *Alpha Proteobacteria* within the class Rhizobiales (Andreote *et al.* 2008). Plants are also shown to form non-nodule forming symbiotic associations with the nitrogen fixing species of the genera *Frankia* and *Azospirillum* (Séguin & Lalonde 1989). These bacteria form close relationships with their plant hosts by infecting the roots and often forming root nodules. The nodule forming root associated bacteria are the most extensively studied group of nitrogen fixers in arid ecotones with a few studies investigating other associations (Shetta *et al.*,

2011). Nitrogen is also fixed by free living bacteria and the most well known example of these are the genera *Clostridium, Cyanobacteria, Azotobacter, Beijerinckia* and *Klebsiella* (Maier & Triplett 1996). The process of nitrogen fixation requires a large amount of phosphorus, which makes this element the rate-limiting factor in nitrogen fixation in natural soils (Bardgett, 2007).

Herbicides may have negative effects on the growth of rhizobia including: inhibition of rhizobial growth; lowering rhizobial survival; disruption of the process of symbiont recognition and attachment; interference with nodule formation; reductions in levels of nitrogenase activity; Inhibition of plant growth; disruption of photo-synthate supply; disturbances in the allocation of photosynthate; reductions in root biomass; and deformation of root hairs (Clark & Mahanty 1991; Mårtensson 1992; Anderson et al., 2004; Walley et al., 2006). Other reports have shown no adverse effects however (Mårtensson and Nilsson 1989; Sprout *et al.* 1992; Yueh and Hensley 1993). Diuron is an herbicide in the urea chemical family related to linuron and tebuthiuron (Ware, 2000). Diuron has been shown to reduce the number of nitrogen fixing nodules formed by *Rhizobium* bacteria on alfalfa roots. A concentration of 10 ppm (the recommended agricultural application rate) reduced the average number of nodules per plant about 50%. Diuron also reduced the number of plants that developed nodules (Flores & Barbachano, 1992). No literature could be found regarding the effects of specifically, bromacil and tebuthiuron on nitrogen fixation however.

#### 8.3.2. Nitrification and denitrification

The process of mineralization of organic nitrogen to inorganic forms is essential to the ecosystem function in order to provide bio-available nitrogen to especially plants. The process of mineralization, which includes ammonification of organic nitrogen sources by a wide array of enzymes, results in the release of mineral nitrogen such as ammonium and nitrate into the soil. Nitrification can be performed by both autotrophic and heterotrophic bacteria such as *Nitrosospira* sp., *Nitrosomonas* sp., and *Nitrobacter* sp. (Prosser, 1989; Bardgett, 2007).

Denitrification is accomplished by microbial enzymatic reactions which transform nitrate (NO<sub>3</sub>) to nitrous oxide, then nitrous oxide and finally to nitrogen gas which is released into the atmosphere. Denitrification takes place more efficiently under anaerobic conditions, but aerobic microbial denitrification does occur (Bardgett, 2007). The process of denitrification is dominated by facultative anaerobic bacteria (*Bacillus* sp., *Pseudomonas* sp., *Agrobacterium* sp.) capable of using nitrate as their terminal electron acceptor instead of oxygen when conditions are anaerobic. These bacteria are primarily heterotrophic and belong to a taxonomically divers functional group of more than 60 genera and may constitute up to 5% of the total soil microbial community (Bardgett, 2007).

Nitrifiers and nitrification are considered highly sensitive to pesticides, probably due to the small numbers of microbial genera involved (Domsch *et al.* 1983; Yeomans & Bremner, 1985). Singh and Wright (1999, 2002) reported that terbutryn/terbuthylazine, trietazine/ simazine prometryn and bentazone, all

triazine derivatives, negatively affected the growth of rhizobia. Munch et al. (1989) reported that the activity of NO<sub>2</sub>-oxidizing bacteria was inhibited by terbuthylazine, whereas the activity of NH4 +-oxidizing and denitrifier bacteria was stimulated by the herbicide. Allievi et al., (1996) studied the effect of bentazon on microbial numbers of eight groups of aerobic or anaerobic, heterotrophic or autotrophic microbes. The herbicide, applied at 10 and 100 ppm, significantly reduced the number of anaerobic nitrogen-fixing bacteria (some clostridia), which are widespread in soil and play an important role in the N-cycle. Seghers *et al.*, (2003) investigated the effect of 20 years of atrazine and metolachlor application on the community structure, abundance and function of bacterial groups in the bulk soil of a maize monoculture. The prevalence of methanotrophs as evaluated with real-time PCR analysis did not differ between the herbicide-treated and non-treated soil. Results indicated that the long-term use of these herbicides resulted in an altered soil community structure, in particular for the methanotrophic bacteria. However, in spite of this shift in community structure, the abundance and activity (methane oxidation) of the methanotrophs was not affected. Corke and Thompson (1970) demonstrated that linuron and diuron added to soil at 100 ppm (wt/wt) inhibit nitrification with only trace amounts of NO<sub>2</sub> nitrogen appearing. However, the addition of 3-(3,4-dichlorophenyl)-1-methylurea, the demethylation product of diuron or demethoxylation product of linuron, caused temporary accumulation of N0<sub>2</sub> -N, a marked change in the nitrification pattern in soil. This suggests that individual degradation products of a pesticide can modify the process of nitrification.

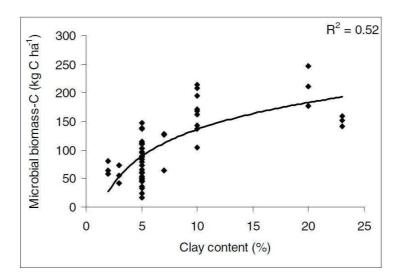
Bromacil levels of 100 ppm were shown to reduce nitrification for 5 days in contrast to sustained inhibition of nitrification for 15 days by equivalent levels of 2-amino-4-chloro-6-methylpyrimidine, a specific nitrification inhibitor (Pancholy & Lynd, 1969). At normal application rates, Amitrole, 2,4-DB, and diallate can inhibit nitrification for at least 8 weeks, whereas atrazine, bromacil, picloram, and simazine may inhibit the process for shorter periods. The effects of tebuthiuron on soil nitrogen (N) mineralization and nitrification was studied by Goodroad (1987) in laboratory incubations. Tebuthiuron was added at rates from 0 to 1000  $\mu$ g g<sup>-1</sup> to three different soils. Although there was no effect of tebuthiuron additions of less than 1  $\mu$ g g<sup>-1</sup> on soil N mineralization and nitrification are likely to be transient and localized.

#### 8.4. Effect of Pesticides on Soil Enzymes

Soil enzymatic activities are often closely related to important soil quality parameters which include organic material, soil physical properties and microbial activity and may therefore be used as indicators of soil quality (Dick *et al.*, 1996). Enzymes play an essential role in the cycling of elements such as C, N, P, and S in soils and, therefore, are important for soil functioning. Soil enzymes representative of the main biogeochemical cycles (C, P, S, N) and of microbial biomass are often used as indicators of soil health. These enzymes include P-glucosidase, phosphatase, sulphatase and urease, representing the carbon, phosphorous, sulphur and nitrogen cycles, respectively (Aon et al., 2001; Bardgett, 2007).

Soil enzymes have been suggested as potential indicators of soil quality and the activity of any enzyme assayed in a soil sample is the sum of active and potentially active enzymes from all the different sources (Nannipieri *et al.*, 2002). Dick et al., (1996) found that enzyme assay results present a means of determining the potential of soil to degrade or transform substrates. Microbial activity measurements include enzymatic assays that catalyse substrate-specific transformations and can be used to help ascertain effects of soil management, land use and specific environmental conditions (Scholter *et al.*, 2003). A modification in the pattern of soil enzyme activities reflects changes in the microbial activity, microbial community structure, and environmental conditions.

The clay and organic matter content of soil is an important factor determining the effect of herbicides on microbial biomass and activity. Perucci & Scarponi, (1994) investigated the effects of imazethapyr, an imidazolinone derivative on the soil microbial biomass in a clay loam soil. The results at the field rate, both in the field trial and the laboratory experiment, showed that imazethapyr had no adverse effects on soil microbial biomass because of the protection afforded by organic matter and clay in soil. However, there was evidence of a toxic effect at the two higher rates. Sandy soils are generally characterized by lower numbers and diversity of microbial populations, microbial activities, and nutrient availability compared to soils with higher clay and organic matter (OM) contents (Acosta-Martínez *et al.* 2008). Lower microbial populations of sandy soils may result in reduced potential of the microbial community for enzyme synthesis and, thus, lower enzyme activities (Emmerling *et al.* 2002).



## Figure 6. Relationship between clay content and microbial biomass in coarse-texture agricultural soils.

#### 8.4.1. Dehydrogenase

Dehydrogenases represent a class of enzymes that give us information about the influence of natural environmental conditions of the microbial activities of the soil (Schäffer, 1993). Dehydrogenase is considered to play an important role in the initial stages of oxidation of soil organic matter (Skujins, 1973; Bardgett, 2007) by transferring hydrogen and electrons from substrates to acceptors. Dehydrogense uses oxygen directly as a hydrogen acceptor. This is called aerobic dehydrogense but the enzyme can also operate through other hydrogen acceptors to carry out anaerobic dehydrogenase. Soil water content and temperature influence the dehydrogenase activity indirectly by affecting the soil oxidation-reduction status (Brussaard *et al.* 1998).

Dehydrogenase has been reported to be associated with microbial biomass and other biological activity (Jenkinson & Ladd, 1981; Singh & Singh, 2005; Cycon *et al.*, 2010). Naumann (1970) observed an increase in dehydrogenase activity in soil after application of methyl-parathion at recommended rates, but at higher rates a complete inhibition in the activity were observed. However, Tu (1993) reported that imidacloprid had no inhibitory effect on dehydrogenase activity in sandy soil.

#### 8.4.2. Phosphatase

The phosphorous cycle makes provision for the uptake by plants of phosphorous (P). Phosphate is released by the activity of phosphatase and activity of phosphatase is strongly influenced by soil pH (Bardgett, 2007), thus phosphatases are assayed at acidic and alkaline conditions. Under acidic conditions phosphatase provides an index for soil to mineralise organic phosphorous. Phosphatases are enzymes with a relatively broad specificity which are able to act on various different structurally related substrates even though they act at different rates. Phosphatases catalyse the hydrolysis of phosphate esters and are named according to their specific substrates. There are five groups, phosphor-mono-esterases, nucleases, phosphoric trimester hydrolases, phosphorylcontaining anhydrides and phosphoamidases.

Microbial phosphatases are important in soils because these extracellular hydrolysis of enzvmes catalyse the organic phosphate esters to orthophosphate, thus they form an important link between biologically unavailable and mineral phosphorus. This may also include the transformation of immobilized forms of inorganic phosphate into soluble, mobile primary phosphates that are more readily used by organisms. This enzyme is predominantly secreted by plant roots and associated mycorrhizae and other fungi, as pointed out by Joner *et al.* (2000). These microbes are not specifically taxonomically related but some of the most well known phosphate solubilising bacterial species Pantoea agglomerans, Microbacterium laevaniformans and Pseudomonas putida are so effective they are used as biofertilizers (Malboobi et al., 2009). Without the impact of microbes several forms of phosphate would remain sequestered in organic matter and unavailable for plants and other organisms.

Some bacteria and fungi also produce the enzyme phytase, which transforms organic phytic acid to release soluble inorganic phosphate. Diuron reportedly reduces the activity of phytase (Cervelli & Perna, 1985). Additionally some heterotrophic micro-organisms are also capable of releasing phosphates bound to calcium or magnesium (Atlas & Bartha 1998). Even when phosphorus is present, it may not be in a bioavailable form. When the pH is alkaline to neutral, phosphorous tends to precipitate with metals such as calcium, magnesium and when conditions are acidic, phosphates tend to bind to aluminium and ferric ions.

Phosphatase activity varies seasonally and exhibits tremendous spatial variability in soils in terms of soil organic matter, pH, and clay content. The distribution of microorganisms, roots, and soil fauna contributes to the variability of phosphatase activity. Due to the nature of phosphatase, the activity thereof is sensitive to environmental perturbations such as organic amendments, water logging, compaction, fertiliser additions, tillage, heavy metal inputs and pesticides. Phosphatase activity is often used as an environmental indicator of soil quality (Amador et al. 1997; Hinojosa et al. 2004). It has been shown for example that phosphatase activity is suppressed when additional phosphorous is added to the soil in the form of fertilisers. Amador et al. (1997) found that phosphatase activity was highest in poorly drained soil, and decreased as drainage improved. In general, phosphatase activity in temperate soils is partly controlled by position in the landscape, with phosphatase activity enhanced by additional soil organic matter and moisture (Amador et al. 1997). This implies that soil microbes are not necessarily the dominant player in the release of phosphorous into the soil but that enzymatic activity of microbial communities is critical for the proper cycling of phosphorus within an ecosystem.

#### 8.4.3. Urease

Urea (urea midohydrolase, EC 3.5.1.5) is hydrolysed to carbon dioxide and ammonium through the catalytic reaction driven by the enzyme, urease which forms an intermediate called carbamate. This enzyme also catalyses the hydrolysis of hydroxyurea, dihydroxyurea and semicarbazide. Soil urease originates mainly from plants (Polacco, 1977) and micro-organisms found as both intra- and extra-cellular enzymes (Mulvaney & Bremner, 1981; Burns, 1986; Mobley and Hausinger, 1989) and thus widely distributed within the environment where it is tightly bound to soil and organic matter. Although phosphatase, dehydrogenase, and glucosidase activities are important to soil quality, in many cases, the activity of urease, as a representative extracellular enzyme, appears to be more sensitive to pollution than that of other soil enzymes (Zantua & Bremmer, 1985; Bååth, 1989).

Urease activity in soils is influenced by many factors. These include cropping history, organic matter content of the soil, soil depth, soil amendments, heavy metals, and environmental factors such as temperatures (Cervelli *et al.*, 1976; Tabatabai, 1977; Gianfreda *et al.*, 1994; Yang *et al.*, 2006). For example, studies have shown that urease was very sensitive to toxic concentrations of heavy metals (Yang *et al.*, 2006). Other studies with soil samples taken from horizons of different soil profiles revealed decreased activities with increased soil depth. The differences were attributed to decreases in soil organic matter content with depth (Ross & Roberts, 1968).

The effect of temperature on urea hydrolysis has received considerable research attention. Generally, urease activity increases with increasing temperature. It is suggested that higher temperatures increase the activity coefficient of this enzyme. Therefore, it is recommended that urea be applied at times of the day when temperatures are low. This is because during such times the activation energy is low, thus, resulting in minimum loss of N by the volatilisation process.

Organic matter content in soil has a significant influence on enhancing dehydrogensase and urease activity and a number of studies have been conducted to investigate the effect of herbicides on this interaction. One study, conducted by Romero et al. (2010) was to evaluate the effects of single or combined applications of spent grape marc-vermicompost, urea, and/or the herbicide diuron on soil-enzyme activities and the persistence of this herbicide in soils with low organic carbon content. The application of vermicompost enhanced dehydrogenase (DHase) enzyme activity over time but altered soil urease activity to a very limited extent. The reduction in diuron concentrations and the increase in DHase activity indicated that the soil microorganisms were capable of degrading the ureic herbicide. In another study, the effect of the herbicide, MCPA combined with various sources of organic matter was studied by Tejada et al. (2010). For all treatments, the soil ergosterol content (fungal biomass), dehydrogenase, urease, and phosphatase activities were measured at two incubation times (0 and 60 d). Results indicated that at the end of the incubation period and compared with the control soil, dehydrogenase, urease and phosphatase activities and ergosterol decreased 39.3%, 20%, 15.7% and 56.5%, respectively in the non-organic amended herbicide polluted soil. The application of organic matter to unpolluted soil increased the enzymatic The application of herbicide in organicactivities and ergosterol content. amended soils decreased the enzymatic activities and ergosterol content but this decrease was lower than for the non-amended herbicide polluted soil.

#### 8.4.4. ß-Glucosidase

β-glucosidase occurs commonly in soils (Eivazi and Tabatabai, 1988; Tabatabai, 1994) and plays an important role because it is involved in catalysing the hydrolysis and biodegradation of various β-glucosides present in plant debris decomposing in the ecosystem (Ajwa and Tabatabai, 1994; Martinez and Tabatabai, 1997) which results in the production of glucose, an important C energy source of life to microbes in the soil.

β-glucosidase is characteristically useful as a soil quality indicator, and may give a reflection of past biological activity, the capacity of soil to stabilise the soil organic matter, and can be used to detect management effect on soils (Bandick and Dick, 1999; Ndiaye *et a*., 2000). This makes it ideal for soil quality testing (Bandick and Dick, 1999). Generally, β-glucosidase activities can provide advanced evidence of changes in organic carbon long before it can be accurately measured by other routine methods (Dick, 1994; Dick *et al.*, 1996; Wick *et al.*, 1998). β-glucosidase is very sensitive to changes in pH, and soil management practices (Kuperman and Carreiro, 1997; Bergstrom *et al.*, 1998; Bandick and Dick, 1999). β\_-glucosidase is also known to be inhibited by heavy metal contamination such as Cu and several others (Haanstra & Doelman, 1991; Wenzel *et al.*, 1995). For instance, studies have shown that plant debris did not decompose or show β-glucosidase activities when exposed to heavy metal polluted soils (Watson *et al.*, 1976; Geiger *et al.*, 1993).

Lupwayi *et al.*, (2010) investigated soil microbial responses to fertilizers and herbicides (glufosinate-ammonium and chlethodim) in a field trial comprising a barley-canola rotation. Significant fertilizer effects on soil microbial biomass carbon, b-glucosidase enzyme activity and bacterial functional diversity (based

on community level physiological profiles) were mostly positive, and herbicide effects were mostly negative. Reduced fertilizer application rates reduced the beneficial fertilizer effects, and reduced herbicide rates reduced the deleterious herbicide effects. These effects have implications for biological soil processes that are mediated by soil microorganisms, e.g., nutrient cycling.

#### 9. THE EFFECT OF THE ACTIVE INGREDIENTS OF SELECTED ARBORICIDES ON BIOLOGICAL DIVERSITY

The term 'biological diversity' describes complexity and variability at different levels of biological organisation, including genetic diversity within taxons (species), diversity of taxons in assemblages or habitats, and ecological diversity including variability in community structure, complexity of interactions, number of trophic levels, and number of guilds (functional diversity) (Johnsen et al., 2001). At the genetic level, diversity can be regarded as the amount and distribution of genetic information in a microbial assemblage or a community. Taxonomic diversity has been defined as the number of significantly different microbial types (richness) and their relative abundance (evenness) in an assemblage or community (Atlas, 1991). Functional diversity, however, is the number of different processes or carbon source utilisation patterns taking place in a community. Phenotypic and functional diversity measurements are restricted to the subset of genetic information expressed under given environmental conditions. On the other hand, genetic diversity reflects the total genetic potential in the microbial community, but due to selective growth and successions the genetic diversity will also reflect changes in environmental conditions. Diversity is expressed in different ways: as inventories of taxonomic groups, as single numbers (diversity indices), as phylogenetic trees, or number of functional guilds.

Soil quality is defined as the 'continued capacity of soil to function as a vital living system, within ecosystem and land use boundaries, to sustain biological productivity, promote the quality of air and water environments, and maintain plant, animal and human health' (Doran, 2002). There is increasing concern that herbicides not only affect the target organisms (weeds) but also the microbial community structure in soil and thereby, soil quality. For example, El Fantroussi *et al.*, (1999) showed that the long-term application of the herbicides Linuron and Diuron had a negative effect on the bacterial group *Acidobacterium*. It has been shown that diuron inhibits microbial activity in soil, even at concentrations as low as several parts per million, causing conditions that negatively affect soil fertility (Prado & Airoldi, 2001). Such non-target effects may degrade the performance of important soil functions which include *inter alia*, organic matter degradation, the nitrogen cycle and methane oxidation (Brussaard, 1997). Since soil biota have a key role in carbon cycling, organic matter decomposition and maintenance of the edaphic fertility, the preservation of soil microbial diversity and structure is essential (Potter & Meyer, 1990).

#### 9.1. Microbial Community Structure

Microbial communities are critical components of soil and may probably be the earliest predictors of soil quality changes. They largely determine biogeochemical cycles, turnover processes of organic matter and the fertility and quality of soil (Bardgett, 2007). Despite the importance of soil biota, our general understanding of their capacity to provide ecosystem services and respond to and catalyse change is poor, partly because the relationship between microbial community structure and function, and associated responses to system perturbation, have not been well-characterised. This is particularly the case given that we are still only able to survey a fraction of the microbes inhabiting any soil sample (Quince *et al.*, 2008) and soils themselves are incredibly spatially and temporally varied. This is

particularly true in non-stable environments, such as agricultural systems, where regular periodic disturbance is the norm.

Research conducted by Wall and Virginia (1999) show that extreme environments, such as semi-arid regions, have a much simpler soil diversity and food web structure than other more temperate ecosystems. They showed that decomposition-based food webs can be very simple in the regions and that there are common mechanisms for survival and dispersal of soil organisms in arid environments, whether hot or cold. Habitat and resource requirements for soil biodiversity are patchily distributed in arid systems; and the low biodiversity of extreme soil ecosystems creates little or no functional redundancy, making these systems very susceptible to anthropogenic disturbance (Malloch *et al.*, 1997). Α decrease in diversity will generally result in the risk that there is a decrease in the ability of the biological system to respond to perturbations such as herbicide application (Ekschmitt & Griffiths 1998). Secondly, microbial diversity reflects the state and history of influences on the microenvironment, the diversity itself gives an indication as to how stressed the ecosystem has been. Therefore it is essential that pesticide effects on microbial diversity be investigated or monitored for the purpose of sustainable soil and range management.

#### 9.1.1. Impact of pesticides on soil bacteria

Because of their small size, bacteria have a high surface area-to-volume ratio with large contact interfaces with their surrounding environment. Soil bacteria thus have high potential as sensitive bio-indicators of perturbations of soil quality by pesticide treatments. Although the literature on the effects of pesticides on soil micro-organisms suggests that they only have minor or transient effects when they are applied at the recommended doses, the corresponding processes and mechanisms are still poorly understood.

The response of soil bacteria to pesticides is influenced by soil physico-chemical characteristics (Tomlin, 1997; Karlen et al., 2003) and/or agricultural practice (Wardle, 1995). These factors strongly affect the fraction of contaminant that causes an effect on soil micro-organisms. The bio-available fraction of pesticides is controlled by soil properties, in particular by organic matter content, and by the physico-chemical properties of the pesticide molecule itself (Alva & Singh, 1991; Gevao *et al.*, 2000). For example, the toxicity of pesticides to soil micro-organisms may be markedly reduced in soils containing large amounts of organic matter or amendments (i.e. any material added to a soil to improve its properties). In one key study, dehydrogenase activity was undetectable after application of propargyl bromide (PBr) and 1.3dichloropropene (1,3-D) (500mg/kg) in both amended and unamended soils, but recovery of activity was observed after eight weeks in amended soil only (Dungan, 2003). Such results are in agreement with assumptions that soil organic carbon content is a reliable predictor of soil bacterial biomass, independently of the presence or level of organic contaminants, and that effects of pesticides on soil microorganisms are more pronounced in lighttextured soils with low organic content.

Although there are leading reviews of the literature that have addressed the effect of pesticides on bacterial populations in soil (Johnsen *et al.*, 2001;

Seghers et al., 2003; Gonod, et al., 2006; Zabaloy et al., 2010; Imfeld, 2012) literature on the effect of herbicides is relatively scarce. Seghers *et al.*, (2003) investigated the effect of 20 years of atrazine and metolachlor application on the community structure, abundance and function of bacterial groups in the bulk soil of a maize monoculture. Their results indicated that the effect of these herbicides was not limited to the bulk bacterial community in the soil but included the root endophytic bacterial community. This is consistent with the findings of Ros et al., (2006) WHO found that the effect of atrazine in a semiarid soil at concentrations ranging from 1 to 1000 mg/kg leaves a fingerprint in the soil bacterial community with high atrazine levels producing an increase in Zabaloy et al., (2010) confirmed that the herbicide 2,4bacteria. dichlorophenoxyacetic acid (2,4-D) may influence soil microbial communities by altering the balance between resident populations. This is consistent with Macur et al. (2007) WHO showed that shifts in the community structure of 2,4-D degrading bacteria may occur at agriculturally relevant application rates of 2,4-D (10 mg/kg) and that communities become enriched in faster growing species such as Burkholderia spp. when higher concentrations are applied. Shifts in soil bacterial communities was also reported by Zhang et al., (2010) as a result of imazethapyr application. Imazethapyr addition also decreased the ratios of gram negative to gram positive bacteria and that of fungi to bacteria.

There is limited information on the effect of urea herbicides on soil microbial communities. Bromacil has been found to have varying effects on soil microbial populations depending on herbicide concentrations and the microbial species present. Low residue levels can enhance populations while higher levels can cause population declines (Tu *et al.*, 2001). Bhutani et al., (1984) reported that bromacil applied at 2.5, 5.0 and 7.5 kg/ha resulted in an stimulatory effect on soil bacteria and an inhibitory effect on actinomycetes up to 60 days after application.

#### 9.1.2. Impact of pesticides on fungi

#### 9.1.2.1. Mycorrhizae

Vesicular arbuscular mycorrhizae (VAM) are fungi that improve the growth of many plant species by increasing biomass, increasing photosynthetic and transpiration rates, increasing nutrient uptake, and improving drought stress tolerance and water use efficiency (Bardgett, 2007). Impacts of herbicides on arbuscular mycorrhizae (AM) vary greatly and have been shown in many studies. Physiological changes in the potential host plant due to herbicides can create the conditions for AM to thrive (Nasr, 1993) while other studies have found that herbicides have little impact on AM (Girvan et al. 2004). Some herbicides have been found to be detrimental to AM formation. For example, in a pasture of Bromus tectorum, AM root colonisation was found to be significantly lower at higher rates of tebuthiuron application in pellet form (0.6, and 1.01 kg/ha) compared to low rates (0.36 kg/ha) or the control (Allen and West, 1993). Changjin and Bin (2004) found that six herbicides reduced AM colonization, hyphal enzyme activities, hyphae in the soil and reduced the biomass of the host plant, maize.

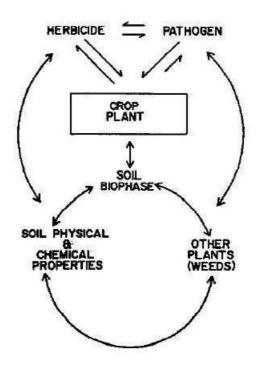
Herbicides generally have less potential for direct effects on AM fungi but can affect root colonization via herbicidal reduction of photosynthesis and carbon supply to the roots (Trappe et al., 1984). Thus while diuron and trifluralin had no effect on citrus root colonization by Glomus etunicatum, high rates of simazine and paraguat damaged the plants and reduced colonisation (Nemec and Tucker, 1983). More recent studies have focused on the potential for herbicides to alter source-sink relationships between herbicide tolerant and susceptible plants growing together, with nutrient transfer from the shoots to the roots of susceptible plants and possible export to the roots of the tolerant plant species mediated via AM fungi common to both. For example, the herbicide bentazon when applied to soybean and cocklebur was shown to reduce the AM-colonized root length of the cocklebur by 43%, but there was little effect on the soybean (Bethlenfalvay et al. 1996). As the susceptible cocklebur succumbed to the bentazon application, an AM-mediated flux of nutrients occurred from weed to crop. A similar response was found when chlorsulfuron was applied to soybean and a weed species (Mujica et al. 1998). Diclofop was found to inhibit AM root colonization in wheat, however, when grown with ryegrass (susceptible to diclofop) wheat growth and yield were enhanced (Rejon et al. 1997). This wheat growth increase was attributed to interplant AM associations with the wheat becoming a stronger sink for nutrients than the ryegrass.

#### 9.1.2.2. Pathogens

Pesticides, and in particular herbicides, have been reported to exacerbate root diseases of crop plants (Altman & Campbell, 1977; Levesque *et al.*, 1992; Neate, 1994) either indirectly by influencing specific processes or interactions with plants, or directly by affecting plant pathogens. The possible mechanisms thus include: (1) the weakening of non-target crop plants by the herbicide making it more susceptible to opportunistic root pathogens, (2) a direct effect of the herbicide on the root pathogen itself or other soil organisms that may normally be suppressive towards the pathogen, and (3) an increase in root pathogen inoculum on killed weed biomass prior to planting the crop.

There are numerous studies showing enhancement of plant diseases by herbicides. The sulfonylurea herbicides (chlorsulfuron, metsulfuron methyl and triasulfuron) were found to increase root disease of wheat caused by take-all, Rhizoctonia solani (bare-patch), and Heterodera avenae (cereal cyst nematode), particularly in calcareous soils (Neate, 1994). In this case, weakening of the host plant by residues of the herbicides was proposed as a possible mechanism. In other studies, trifluralin was reported to increase the incidence and severity of root rot of *Medicago truncatula* in disease infested soil (Bretag and Kollmorgen, 1986), and diuron, metribuzin and fluazifop were reported to increase the incidence of blackspot of peas (Davidson and Ramsey, 2000). The herbicides pendimethalin, acifluorfen and imazethapyr were also reported to increase in the severity of Rhizoctonia root and hypocotyl rot of soybean in greenhouse experiments (Bradley et al., 2002). In a survey of the effects of twelve herbicides sethoxydim, (bentazon, acifluorfen, chlorimuron, fluazifop, diclofop,

imazaquin, metribuzin, oryzalin, thidiazuron, diaminozide, and mefluidide) on disease severity of four plant pathogens (*Alternaria cassiae*, *Colletotrichum coccodes*, *C. truncatum*, and *Fusarium lateritium*), all of the herbicides enhanced disease severity of at least one of the pathogens to a host plant (Caulder et al., 1987). The mechanisms of these effects have not been explored. There has also been no organised effort to analyse the data that exists to understand the conditions, the herbicides and their doses, the species of plants, and the species of pathogens involved in herbicide-plant disease interactions in order to produce principles or generalisations that might be used to predict these interactions.



## Figure 7. Schematic representation of possible herbicide plant pathogen interactions. (Altman & Campbell, 1977)

Studies have also shown a decrease in disease incidence, such as the decrease of vascular wilt disease due to *Fusarium oxysporum* in melon caused by acetochlor treatment (Cohen *et al.*, 1996). In this case direct fungitoxic effects were eliminated as contributing to the effect of the herbicide, but the mechanism was not determined. Sharma and Sohi (1983) showed that bromacil, diuron, nitrofen, and alachlor all reduced disease severity of *Phaseolus vulgaris* by *Rhizoctonia solani*, but there were no data to suggest a mechanism.

#### 9.2. Impact of pesticides on soil arthropods

Soil invertebrates are enormously diverse. According to recent estimations, soil animals may represent as much as 23% of the total diversity of living organisms that has been described to date. Their sizes range across three orders of magnitude. The smallest nematodes and protozoa (protists) of the micro-fauna measure less than 200  $\mu$ m on average and live in soil water. Micro-arthropods, Enchytraeidae and the many groups of the meso-fauna (0.2–2 mm) live in the air

filled pores in soil. The largest arthropods, Mollusca, Annelida and Crustacea comprise the macro-fauna that lives in the surface litter or in nests and burrows that they create in the soil. Due to their ubiquity in soil, soil fauna are therefore important in organic matter transformations and soil structure formation, and are therefore potentially useful bio-indicators of the effects of pesticides in soil (Locke & Zablotowicz, 2004). Therefore, any impact herbicides may have on soil fauna may adversely affect plant health due to decreases in mineral and oxygen availability brought about by less channelling in soil, as well as less predation on potentially plant pathogens.

Herbicides have generally been found to have variable effects on soil microarthropod populations (Edwards, 1989). Before standardised laboratory tests were developed, some authors even claimed that there was no direct effect of herbicides on soil fauna; and that most increases or decreases of populations were indirect effects, mostly caused by vegetation changes (Edwards & Thompson, 1973; Chalupský, 1989). Wardle (1995) suggested that evidence for direct negative effects of herbicides on nematode populations were more likely to be indirect effects arising from changes in the quantity and quality of plant inputs (e.g., dead organic matter from weeds) to the soil. Nevertheless, under standardised conditions without interference from vegetation, herbicides differ strongly in toxic as well as stimulatory effects when applied at field doses. Some early reports have shown that atrazine, simazine, glyphosate and paraguat can cause temporary reductions in micro-arthropod activity (Edwards, 1973; 1989). Monnia and Bradley, (2008) showed that making fall or early spring applications of chlorimuron plus sulfentrazone plus 2,4-D can lead to lower insect populations well after Rebecchi et al. (2000) reported that the sulphonylurea herbicide planting. triasulfuron caused a decrease in some collembolan species in an agricultural soil. In contrast, there is no evidence for any deleterious effect of herbicides (including chlorsulfuron, diuron, 2,4-D, glyphosate and trifluralin) on earthworms when applied in the field at recommended rates (Bauer and Römbke, 1997; Mele and Carter, 1999).

#### 10. BIO-INDICATORS OF THE EFFECTS OF HERBICIDES ON SOIL QUALITY

The term 'soil quality' is often used in the same context, or synonymously, with soil health. Doran and Parkin (1994), define soil 'quality' as being represented by a "suit of physical, chemical, and biological properties...". The authors considered physical (texture, rooting depth, infiltration rate, bulk density, water retention capacity); chemical (pH, total carbon, electrical conductivity, nutrient status); and biological (carbon and nitrogen microbial biomass, potentially minerisable nitrogen, soil respiration) parameters as criteria for the minimum evaluation of soil quality.

Soil health, however, focuses more on the biotic components of a soil, reflecting, i.e., the maintenance of soil organisms and their proper functioning as regulators of nutrient cycling and therewith of soil fertility (Doran, 2002). Biological and biochemical parameters are more sensitive to slight modifications that can take place in the presence of any degrading contaminant. (Pankhurst *et al.*, 1996; 1997; 1998). Soil microorganisms therefore respond quickly to any environmental perturbation, be it natural or anthropogenic and are thus very important when monitoring the soil status (Schloter *et al.*, 2003). For this reason a better understanding of soil health may be obtained by studying fluxes in microbial diversity and functional diversity in the soil.

An ecological perspective combined with a holistic or "systems approach" is of paramount importance to the maintenance of healthy soil. This perspective requires a thorough understanding of the interactions between and within the biotic and abiotic components of an agro-ecosystem, i.e., a cropping system or rangeland. Especially important are interactions which contribute to reduced biodiversity and which subsequently disturb the ecological stability of the soil ecosystem. Species diversity consists of species richness, the total number of species present, species evenness, and the distribution of species. Important aspects of diversity at the ecosystem level are the range of processes, complexity of interactions, and number of trophic levels. Thus, measures of microbial diversity should include multiple methods integrating holistic measures at the total community level and partial approaches targeting structural or functional subsets. The use of bio-indicators is an innovative approach for assessing the qualitative and quantitative effect of anthropogenic influences such as fertilization, tillage, irrigation, pesticide application, etc. on the dynamics of a particular agro-ecosystem. The approach can be gualitative by utilizing microorganisms and their changing diversity in time and space as a tool to assess the effect of certain agricultural practices/applications on microbial dynamics in the soil. Quantitative changes can also be assessed by means of indicators since soil applications may lead to the enhancement or inhibition of certain functional groups of microorganisms.

The vast number and diversity of soil microorganisms, together with the heterogeneity of the soil environment, pose major problems for analysing microbial population diversity and structure and linking them to functional processes. Results from the limited number of samples that it is possible to analyse for any particular study require careful interpretation; however, new methods will greatly increase the number of samples that can be analysed in the future. Methods to measure microbial diversity in soil can be categorized into two groups: biochemical-based techniques and molecularbased techniques. Typically, diversity studies include the relative diversities of communities across a gradient of stress, disturbance or other biotic or abiotic difference (Hughes *et al.*, 2001). It is difficult with current techniques to study true diversity since we do not know what is present and there is no way of determining the accuracy of extraction or detection methods. Researchers usually attempt to reduce the information gathered by diversity studies into discrete, numerical measurements such as diversity indices (Atlas & Bartha, 1993). All methods for the investigation of microbial community diversity and activity contain inherent biases and it is necessary to understand the underlying mechanisms in order to be aware of the drawbacks and limitations, and to appreciate the strengths and weaknesses of each approach. Nevertheless, these methods are starting to reveal the soil microbial biomass and the soil metagenome, and will, in the future, enable a greatly improved understanding of microbial community dynamics and interactions relevant to soil functions.

#### **10.1.** Soil Enzymes

Soil enzyme activities have been suggested as potential indicators of soil use and management because of their relationship to soil biology, and it is generally assumed that the biological properties of soil, such as enzyme activities, are earlier indicators of soil degradation than chemical or physical parameters. The status of an enzyme in soil may determine how pesticides affect its activity. Enzymes in soil are either, intracellular and present as a component of viable soil organisms (biotic), or extracellular and bound to clay or humic acids (abiotic) (Dick, 1994; 1997).

Generally, pesticide applications at recommended rates have little or no effect on enzyme activity in soils (Schäffer, 1993; Nannipieri, et al., 2002; Dick, et al., 1994; 1996). In contrast, when pesticides are applied to soil at higher than recommended rates or over long periods, significant effects on soil enzyme activity have been reported. For example, Voets et al (1974) showed that long-term atrazine applications significantly reduced the activity of phosphatase, invertase,  $\beta$ -glucosidase, and urease in soils. However, this was thought to be due to a reduction of biological activity rather than a direct effect on the catabolic behaviour of these enzymes. Other similar reports include a decrease in dehydrogenase and urease activity following long-term (15 years) application of 2,4-D (isoctyl ester formulation) (Rai, 1992), a decrease in dehydrogenase and arylsulfatase in South Australian soils following long-term applications of atrazine (Megharaj, 2002), and a decrease in phosphatase activity following long-term applications of glyphosate (Sannino and Gianfreda, 2001).

Measurement of fluorescein diacetate hydrolysis is a non-specific and sensitive method of evaluating soil microbial activity (Adam and Duncan, 2001). Fluorescein diacetate is hydrolyzed by a set of different hydrolases, such as proteases, lipases, and esterases, produced by soil micro-flora. There exists a close correlation between the fluorescein diacetate hydrolysis rate and the microbial biomass level showing the potential of this method for testing the overall microbial activity in soil (Vekemans et al., 1989; Adam & Duncan, 2001).

# **10.2.** Sole Carbon source utilisation patterns / community level physiological profiling

Biolog introduced an Eco-plate containing 3 replicates of 31 different environmentally relevant carbon sources to which tetrazolium salt has been added, and one control well per replicate. The tetrazolium salt changes colour to blue as the carbon substrate is metabolized by microbes. Populations are monitored over time for their ability to utilize specific carbon substrates in each respective well and the speed at which these substrates are utilized. Multivariate analysis is applied to the data and relative differences between soil functional diversity can be assessed. In principle, Biolog provides a community level physiological profile (CLPP) or a metabolic profile of the bacterial or fungal community's ability to utilise specific carbon sources (Kirk *et al.*, 2004).

CLPPs can differentiate between microbial communities, are relatively easy to use, reproducible and produce a large amount of data reflecting metabolic characteristics of the communities. This method has been used successfully to assess potential metabolic diversity of microbial communities in soil treated with herbicides (Floch *et al.*, 2011). El Fantroussi *et al.* (1999) used Biolog plates in conjunction with DGGE to assess the impact of three different phenylurea herbicides on soil microbial communities. They reported that soil diversity seemed to decrease with the application of the herbicides and that principal component analysis (PCA) was able to distinguish between treated and non-treated communities.

# 10.3. Phospho-lipid Fatty Acid analysis (PLFA) or Fatty Acid Methyl Ester (FAME) analysis

PLFA and FAME analysis are biochemical techniques for studying the soil microbial community without culturing them on agar media. They are a non-selective methods, where the fatty acid composition of the soil is analyzed using gas chromatography (GC) (Tunlid and White 1992). Fatty acids make up a relatively constant proportion of the cell biomass and signature fatty acids exist that can differentiate major taxonomic groups within a community. Therefore, a change in the fatty acid profile would represent a change in the microbial population.

PLFAs are the basic components of cell membranes and are decomposed rapidly in soil when cells die. Consequently, extracting phospholipids from soil samples provides information about living members present in microbial communities (Fritze *et al.* 1998, Frostegard et al. 1993). The entire PLFA profile can be used as a fingerprint of the whole soil community. Since phosphor-lipid-linked branched fatty acids are characteristic of bacterial origin, lipids can be used to indicate specific subgroups within the community and physiological status of those populations. For example, sulfate reducers, methane-oxidizing bacteria, mycorrhizal fungi and actinomycetes have unique lipid signatures. Environmental changes can also induce changes in certain PLFA components, such as the ratio of saturated to unsaturated fatty acids, ratio of trans- to cis-monoenoic unsaturated fatty acids and the proportion of cyclopropyl fatty acids. Such changes herald changes in the microbial community. PLFA has been used to study microbial community composition and population changes due to chemical contaminants (Siciliano et al.,

2003; Kelly *et al.*, 1999) and agricultural practices (Bossio *et al.*, 1998; Ibekwe *et al.*, 2002).

#### **10.4. PCR-based methods**

A number of molecular biological approaches are now being used to gain a better understanding of the ecology of soil microbial communities (Nakatsu, 2007). This has helped soil scientists to evaluate differences in microbial communities with respect to their environment. It has enabled advancement beyond the traditional laboratory cultivation approaches that were able to capture only about 1% of the community in the past (Staley and Konopka, 1985).

The majority of molecular methods currently being used for community analysis examine nucleic acids. The polymerase chain reaction (PCR) involves separating a double-stranded DNA template into 2 strands (denaturation), hybridizing (annealing) oligonucleotide primers (short strands of nucleotides of a known sequence) to the template DNA and then elongating the primer-template hybrid by a DNA polymerase enzyme (Mullis & Faloona 1987, Saiki *et al.* 1998).

#### **10.4.1.** Denaturing gradient gel electrophoresis (DGGE) analysis

In this method, DNA is extracted from the environmental sample and purified. Target DNA (16S, 18S or ITS) is amplified using universal or specific primers and the resulting products are separated in different ways. Polymerase chain reaction (PCR) targeting the 16S DNA has been used extensively to study prokaryote diversity and allows identification of prokaryotes as well as the prediction of phylogenetic relationships (Pace, 1996, 1997, 1999). DGGE is now being applied frequently in soil microbial ecology to compare the structures of complex microbial communities and to study their dynamics. The basic method and applications were recently reviewed by Nakatsu (2007).

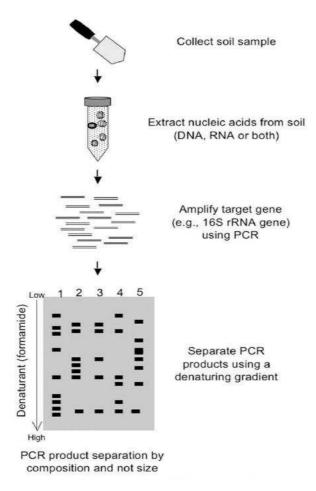


Figure 8. Flow diagram of the steps for microibial community analysis using polymerase chain reaction denaturing gradient gel electrophoresis (PCR-DGGE).

#### **10.4.2.** Terminal restriction fragment length polymorphism - (T-RFLP) analysis

T-RFLP analysis (Jones & Thies, 2007) as in DGGE analysis, begins with amplifying soil community DNA using targeted primers, but with the key differences that one or both primers are labelled with a fluoro-chrome(s) and that resulting amplicons are hydrolyzed with restriction enzymes to create DNA fragments of varying size that are labelled with the fluorochrome at either the 5' or 3' end. These terminal fragments are then sized against a standard molecular size marker using automated DNA sequencing techniques. The resulting electro-pherogram (peaks representing the sizes of the terminal restriction fragments, TRFs) is used as a DNA fingerprint characteristic of the soil community sampled. Resulting TRF sizes are analogous to bands on a DGGE gel and are also referred to as OTUs, since any one terminal fragment size is not restricted to any taxonomic group *per* se. TRF profiles are compared subsequently between samples by use of similarity matrices and multivariate statistics. With new capillary sequencers, up to 384 samples can be analyzed in a single run. T-RFLP also has a higher resolving power than DGGE, with often twice as many OTUs determined per sample (Jones & Thies, 2007), making T-RFLP the preferred choice for a high throughput method to initially screen for differences between communities.

#### 10.5. Ergosterol

Ergosterol content is a sensitive and reliable indicator of fungal biomass. There is a linear correlation between the ergosterol content and the fungal surface area and ergosterol is also in good correspondence to other fungal markers such as fungi specific phospholipid acids (PLFA) (Bååth, 2001). The ergosterol content of fungal cells is not constant, it varies depending on species (not all fungi contain the same amount of ergosterol) and environmental conditions. The method is based on an extraction of ergosterol from soil, followed by quantitative determination using HPLC equipment. The lowest limit of detection ranges from 8 to 15 [g microbial biomass C g<sup>-1</sup> of soil].

### **11. THE IMPACT OF SELECTED ARBORICIDES ON AIR QUALITY**

No evidence was found that arborcides, with the active ingredients being Tebuthiuron and/or bromacil, negatively affect air quality. This is mainly because the vapour pressure is rather low (in their solid state) and their melting points are well above 100°C, the boiling point of water.

As bromacil vaporises as carbon dioxide mainly, an increase in atmospheric carbon dioxide levels can be expected. However, exact quantities are difficult to establish. Evidence on how much atmospheric carbon dioxide is caused by bromacil was not found. The half-life of bromacil when dispersed in the air is estimated to be 20 hours (19).

### 12. TOXICITY LEVELS OF SELECTED ARBORICIDES TO OTHER CHEMICALS USED IN AGRICULTURE

No evidence was found so far, and may need to be investigated further. General literature on cash crop improvement methods suggest that pesticides / arboricides should be applied only after fertilisers have been applied. A grace period of at least one week should be exercised between the applications of these the chemicals respectively.

Tebuthiuron is resistant to biological and chemical degradation and may therefore affect the effectiveness of fertilisers. However, no empirical evidence could be found to substantiate the exact influences.

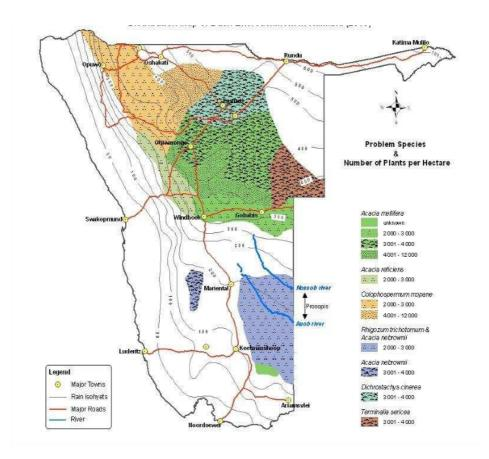
In addition, the toxicity of pesticides to soil micro-organisms may be markedly reduced in soils containing large amounts of organic matter or amendments, i.e. any material added to a soil to improve its properties (see also section 10).

No other literature on dual applications of chemicals in rangeland conditions was found.

### 13. SOCIO-ECONOMIC IMPACT ASSESSMENT IN THE AGRICULTURAL SECTOR

As indicated in the introductory chapters of this study, bush encroachment has an adverse effect on agricultural output. However, bush encroachment is not the only factor influencing negative production in agriculture in Namibia since approximately the 1920s (Honsbein, 2011-20; 3). Economic decline and political mandate executed upon Southwest Africa/Namibia by the Union of South Africa after the World War I and the later Republic of South Africa (Lau and Reiner, 1993-21) until 1990 substantially contributed to the agricultural output decline. Furthermore, a shift in the type of farming conducted across Namibia, i.e. for both communal and commercial farming areas, from by and large dairy farming until the mid-1970s to meat production, caused a large reduction in cattle numbers, but specifically in commercial farming areas. Meat production as the preferred choice of farming output until today, also caused an increase in small stock numbers. Cattle numbers and meat produced from cattle remained fairly even over the last 30 years or so (20). The shift in agricultural production systems from dairy to meat products freed up land – theoretically – as more land would be able per head of cattle. But soon after cattle numbers reduced an explosion of bush growth seemed to have occurred, as other plant resources were depleted due to earlier pasture pressure caused by large cattle numbers (von Wendorff, 1985-22).

Today some 26 million hectares, on both communal and commercial farming land, is affected by bush encroachment in one way or the other (6). New data is also available on areas under bush encroachment threat, therefore augmenting information presented in Figure 1. The new findings are presented in Figure 9 below. Where predominantly central and northern Namibia is largely bush encroached, now large parts of southern Namibia are becoming bush encroached too.



#### Figure 9. Distribution Map of Bush Encroachment in Namibia (2010). [23]

The challenge of combating bush encroachment over such large area thus needs to be addressed in a conserted manner as bush encroachment is seen as a significant economic threat to Namibia. Various institutions have taken a pivotal role in the initiative to utilise wood-biomass more efficiently and several studies have been carried out over the past decade, including:

- Project Proposal: Employment Opportunities and to combat Bush Encroachment in Namibia's communal and commercial farmland areas for the Namibia National Farmers Union and funded by the Development Fund of Namibia (1995).
- A study on "Woodland Management" was carried out and funded by the Development Fund of Namibia in November 1997.
- The Namibia Agricultural Union in co-operation with the Ministry of Agriculture, Water and Rural Development and the Bush Utilisation Association of Namibia evaluates and supports initiatives which combat bush encroachment in an environmentally sustainable and economically viable manner.
- In September 2007 a consultancy was concluded on the use of invader bush for the production of electricity in the national context – NamBio. NamBio was a shared initiative between the Ministry of Agriculture, Water and Forestry, Ministry of Environment and Tourism and the Finnish Government who seconded its implementation to the VTT Research Centre of Finland.
- Recently completed initiatives include EC sponsored "decentralised demand driven actions - DDDA" for non-state actors to find ways and means to economically empower rural areas of Namibia. Among the DDDA are projects with the objective to economically and environment friendly utilisation of invader bush under the auspices of economic empowerment. Here specifically the

CBEND (Combating Bush Encroachment for Namibia's Development) project undertaken by the Desert Research Foundation of Namibia (DRFN), its results achieved and subsequent initiatives merit closer investigation.

- 'The Effectiveness of Chinese Arboricides in Combating Bush Encroachment'; Agricola 2010 (L. Lubbe and J.A.J. van Eck)
- Larger-scale bush harvesting recently commenced by the company Energy for Future to supply the Ohorongo cement company with shredded biomass. Future for Energy is a subsidiary of Ohorongo.
- Environmental Impact Assessments (EIA) and Strategic Environmental Assessments (SEA) for CBEND and Energy for Future were also completed in 2010 with valuable conclusions and recommendations.

All aforementioned initiatives furthermore suit the national drive for socio-economic and ecologically sustainable development, which also includes the use of Namibia's biomass potential under, for example, the provisions of the Kyoto Protocol. However, the ecological sustainability of bush projects has not been investigated in any detail (for e.g. Joubert and Zimmermann, 2003) except where a specific business plan was at stake and registered for implementation, like "Energy for the Future" and the "CBEND" projects respectively. Also, these initiatives are too small to address the bush encroachment problem in Namibia in a holistic manner.

It is evident from the above that bush encroachment needs a combination of activities to address or curb it. The aim should not be to full eradicate bush over the 26 million hectare, but rather to find an equilibrium of healthy rangeland state, where commercial agriculture, also in communal areas, is based on ecological sustainable best business practices.

Large scale of application of arboricides seems to be the least optimal route to choose (3) as it is not very cost effective, and bears substantial ecological risk (see Sections 7, 8, 9, 10). For economic reasons, arboricides are best only engaged as follow up treatment and aftercare measure, once physical harvest has taken place. Physically harvested bush / wood material could subsequently be sold at least at cost price. However, considerable opportunities exist to market bush / wood material in Namibia and elsewhere (20). The total employment opportunities, in both manual, low cost labour and skilled jobs categories respectively, are well in excess of 50,000 considering harvesting, logistics, handling and various thermochemical and mechanical conversion operations.

The ecological risk does not express itself through reduced meat quality or accumulation of chemical substances originating from the arboricides employed to curb bush encroachment (see long term effect on agriculture products / livestock – Section 6.4), but rather the long term adverse effect on soil and groundwater as described in detail under sections 7, 8, 9 and 10. Arboricides should thus be employed with much care, economical and ecological considerations should be of equal importance before arboricides are employed.

There is no doubt that bush thinning or harvest contributes to increased grass production (3, 12). This is equally true for physical thinning / harvesting method and/or engagement of arboricides. Depending on the arboricide employed, the process may take up to two years after engagement of the arboride. Rainfall aids

increased grass production substantially. However, rest-periods of at least 1, but better 2 rainfall seasons for treated rangeland is recommended by several rangeland experts (Versfeld, Bester, Lubbe, Rothauge, Zimmermann, Joubert) in Namibia.

# 14. SUMMARY OF RESULTS, CONCLUSIONS AND RECOMMENDATIONS ON A WAY FORWARD

The characteristics and effect of tebuthiuron and bromacil can be summarised as per Table 7 below.

	Tebuthiuron	Bromacil
Trade and other names Chemical class	Brush, Bullet, Bushwacker, Herbec, Scrubmaster, Tebusan, Molopo, Limpopo, etc. Products with both active in Substituted urea	Bromax, Borea, Borocil, Hyvar, Uragan, Urox, Brush-Free, Bushwacker, MBN-BR 800, etc. gredients: Savanna, Bundu Substituted uracil
Usage	<ul> <li>Broad spectrum herbicide used to control weeds in non-cropland areas, rangelands, rights-of way and industrial sites.</li> <li>Effective on woody and herbaceous plants in grasslands and sugar cane</li> </ul>	<ul> <li>Herbicide used for bush control on non-cropland areas</li> </ul>
Formulation	<ul> <li>Sprayed or spread dry on the soil surface</li> <li>Granules or pellets</li> </ul>	<ul> <li>Sprayed or spread dry on the soil surface</li> <li>Granules, liquid, water soluble liquid, wettable powder formulations</li> </ul>
EPA Hazard classification*	II – IV depending on product	III
Toxicological effects (experimental)	<ul> <li>Acute toxicity:</li> <li>oral LD<sub>50</sub> values: 644mg/kg in rats, &gt;200 mg/kg in cats, &gt;500 mg/kg in dogs</li> <li>slight to low toxicity by skin exposure</li> <li>short-term inflammation if applied into the eyes</li> <li>Chronic toxicity:</li> <li>decrease in body weight gain and red-blood cell count</li> <li>no indication of cumulative toxicity or serious effects</li> <li>no reproductive, teratogenic, mutagenic and carcinogenic effects</li> <li>damage to pancreas</li> </ul>	<ul> <li>Acute toxicity: <ul> <li>oral LD<sub>50</sub> values: 5,200mg/kg in rats, 3,040 mg/kg in mice</li> <li>mild dermal irritation</li> <li>if orally taken at high doses it causes vomiting (dogs 100 mg/kg) and bloating (sheep 240 mg/kg)</li> </ul> </li> <li>Chronic toxicity: <ul> <li>enlarged livers after high doses (rats)</li> <li>death after 1,500 mg/kg/day in rats and 250 mg/kg/day in sheep</li> <li>organ toxicity in liver, heart, lymph nodes and other organs at high doses</li> <li>no reproductive, mutagenic toxicity</li> <li>possible carcinogenic effects</li> </ul> </li> </ul>
Fate in humans and animals	In rats, rabbits, dogs, mallards and fish it is readily absorbed into the bloodstream from the gastrointestinal tract, rapidly metabolized and then excreted in the urine within 72 hours	It is absorbed into the body from the gut and excreted primarily in the urine. Small amounts of bromacil were detected in the milk of lactating cows that were given 5 mg/kg in their food
Ecological effects	<ul> <li>practically non-toxic to birds</li> <li>slightly to practically non-toxic to fish and other aquatic species</li> <li>slightly toxic to bees</li> <li>may be harmful to non-target plants</li> </ul>	<ul> <li>practically non-toxic to birds</li> <li>slightly to practically non-toxic to fish and other aquatic species</li> <li>non toxic to bees</li> </ul>

#### Table 7. Characteristics and effect of *Tebuthiuron* and *Bromacil*.

	Tebuthiuron	Bromacil
Environmental fate	<ul> <li>highly persistent in soil, half lives are 12-15 months in areas with 1,000 mm rain/year, longer half-lives in drier areas, high mobility in soil, little or no lateral movements</li> <li>neither tebuthiuron nor its degradation products have been detected below the top 6m of soil</li> </ul>	<ul> <li>moderately to highly persistent in soil, half-life about 60 days up to 18 months depending on conditions and soil</li> <li>leaches quite readily through soil,</li> <li>risk of groundwater contamination, especially in sandy soils</li> <li>about 2-month half-life in clean river water, which is low in sediment</li> </ul>

\*South African Hazard classification (Ia extremely hazardous, Ib highly hazardous, II Moderately hazardous, III Slightly Hazardous, IV Acute hazard unlikely in normal use)

#### Chemicals can be applied selectively by manually applying them to the roots of target plants. Alternatively, chemicals can be applied from the air in a non-selective manner over large areas.

Manual application is very labour intensive and more time consuming as compared to aerial application. The advantage manual application presents is that chemicals can be applied selectively; dosage can be adjusted to the plant species and size. To cover a portion of land with chemicals released from an aeroplane is time effective, but can cover areas that should preferably be left out. Which one of both methods is more cost efficient for a certain area depends on the extent of the bush encroachment and other factors.

Rangeland represents an important habitat for many browsers (food source), bird species (nesting), carnivores (shelter, foraging), rodents (shelter, food), small primates and bats (cavity users), snakes and other reptiles as well as for arthropods. **Excessive bush clearing itself may have a detrimental effect for many animal species and is likely to reduce the biodiversity.** 

However, the residues of the active ingredients tebuthiuron and/or bromacil and their metabolites could not be traced in Namibian bovine muscle meat – the parts that are by and large exported to market abroad. Traces of tebuthiuron and/or bromacil can be found in urine of cattle, if the rangeland they were reared on was prior treated with the latter arboricides.

#### Concern over cattle ingesting tebuthiuron or bromacil in grass can be eliminated by keeping the cattle off the treated areas for a longer period of time.

**Bromacil is very toxic, if ingested, to sheep.** Sheep react very sensitive to bromacil when ingested and may die if levels of bromacil are in excess of 250 mg/kg and ingestion is on four successive days.

A problem that can occur, especially with bromacil, is its contamination of ground water. Due to the characteristics of the chemicals, they may remain in the soil and in the water for extended period of time. Substantial traces, that is, concentration of above 100 ppb of tebuthiruon and/or bromacil in Namibian soil exposed to these arboricides were found (24). These soil samples were taken in the same season of bush treatment and were immediately screened. Traces of tebuthiruon

and/or **bromacil could still be found in soils at 20 and 40 cm depth respectively some 12 years after the use of the latter active ingredients**. Concentration had reduced to 50-80 ppb.

The relatively high solubility of Tebuhiuron in water, compared to other herbicides, makes it possible for easier transport through surface run-off or by leaching through a soil profile. Transport of tebuthiuron through surface run-off or by leaching is especially enhanced when it is applied shortly before rainfall events. High concentrations of tebuthiuron may be reported still when tebuthiuron is applied 2 days before the rainfall event. However, as described in section 6.6, long term toxicity of tebuthiuron is not reported in surface water. Transport and long-term toxicity of tebuthiuron is described in every detail in sections 7, 8 and 9 below.

Bromacil binds, or adsorbs, only slightly to soil particles, is soluble in water, and is moderately to highly persistent in soil; soil persistence is correlated to organic content of the soil (see more details under sections 7, 8 and 9 below). The potential for bromacil to leach and contaminate groundwater is greatest in sandy soils. In normal soils, it can be expected to leach to a depth of 1m. Bromacil does not readily volatilise, nor does it break down in sunlight (14). Bromacil volatilises as carbondioxide after application to the soild after considerable time only.

It is not clear if negative effects can be expected on the growth, diversity and quality of vegetation exposed to tebuthiuron and/or bromacil. Additional screening may be recommendable. In arid soils, functional diversity is of greater importance than temperate regions since, due to the harsh desert conditions, there is a lower number of species in a specific niche, a fact that makes the ecosystem more fragile and sensitive to disturbances.

processes such as chemical Interactions between various decomposition, microbiological degradation, volatilisation, run-off, leaching, photo-decomposition and nutrient uptake by plants are responsible for the disappearance of herbicides from soils, or alternatively, their persistence in soil. It is therefore of the utmost importance that these dynamic processes are taken into account when considering the efficiency and sustainability of a specific herbicide **application.** Reactivity with the soil biological compartment is one of the principal interactions between soil constituents and pesticides, which are known to be microbially degraded or mineralised by telluric fungi and bacteria. Indeed, soil microorganisms have enzyme pools which allow them to degrade both natural and xenobiotic substrates. The performance of bromacil is influenced by soil characteristics. Thus soils with low clay or organic matter content are highly leachable. therefore require lower application rates. The vegetation structure and composition are also very important factors to consider. Bromacil is mainly degraded by microorganisms in the soil and in natural waters but nevertheless provides for sustained weed control because of its persistence in the environment and its low degradability The use of bromacil in areas with important aquatic ecosystems should rates. therefore be carefully undertaken and monitored. Improved soil structure and organic matter levels leading to increased soil faunal activity, has a beneficial impact on the persistence and rate of movement of pesticide residues through the soil profile. The aforementioned aspects however require further validation, especially with regard to tebuthiuron, and in the specific geographic region of Namibia where application is being envisaged.

Most (if not all) herbicides have a non-target impact on soil micro-organisms which can be negative, positive or neutral. Negative effects are usually observed in laboratory incubations of herbicides applied at higher than recommended rates. Because herbicides kill plants, they can also kill or affect the functioning of soil microorganisms. Changes in microbial community diversity in a habitat may not imply deleterious effects since some herbicides also contain carbon compounds that soil micro-organisms use for their metabolism. In addition, the weeds and soil microorganisms killed by herbicides provide carbon substrates for microbial metabolism. Thus the need to learn how changes in microbial community structure influence microbial community function is apparent. The effect of bromacil on microbial populations depends on herbicide concentration and microbial species present. Therefore, although many studies show no significant effects of herbicides applied in the field at recommended rates and according to label instructions, microbial responses will depend on herbicide properties, soil properties, environmental conditions and the type of soil microbial communities. In light of the above dynamics in soil, further investigation with regard to the two aboricides under consideration in the target geographic areas must be a priority.

Soil fungi and actinomycetes appear to be more sensitive to herbicides in general than bacteria, with mycorrhizal fungi particularly sensitive to soil applied fungicides. The **positive and negative interactions between herbicides and root diseases**, **and the underlying mechanisms thereof are worthy of note.** Root nodule development and nitrogen fixation by legumes appears to be sensitive to pesticides as does the negative impact reported on non-symbiotic nitrogen fixation. These **aspects warrant further investigation, especially with regard to bromacil and tebuthiuron**.

Herbicides have a smaller impact on soil fauna including microarthropods (collembolan and mites), microfauna (nematodes and protozoa) and macrofauna (earthworms). Soil is an ecosystem with complex and numerous interactions among its components (biota, minerals, organic matter, etc.). Therefore, herbicide toxicity must be evaluated by the way the arthropod community functions in its biotic and abiotic environment and not only on the basis of the response of a single species. **Specific studies with bromacil and tebuthiuron to investigate interactions between arthropods and environmental variables should therefore be considered.** 

The evolution of soil health indicators relate to the evolution of our knowledge and understanding of their relation to soil vital functions. Several limitations still exist in the applicability of the concept: lack of a baseline, lack of consistency in bio-indicator responses, and lack of standardized methods. **Indicators or indices of soil health should be used to assess the eco-toxicological impact of the two herbicides under discussion.** The use of bioassays which are both eco-toxicologically relevant (i.e. more sensitive) and ecologically relevant (i.e. with a broader spectrum of application) will be a welcome development in furthering the knowledge base concerning the effect of bromacil and tebuthiuron, and herbicides in general, on soil health.

## **15. RISKS FROM PESTICIDE / ARBORICIDE USE**

### **15.1.** Effect on non-target species

Tebuthiuron and bromacil are non-selective pesticides. However, their aim is to control broadleaf and woody weeds, grasses and brush on feed crop sites (pasture and rangeland). In the Namibian context the generic pesticides sold by the Meat Board of Namibia aim to contain bush encroachment and bring about a balanced rangeland structure where biological diversity is restored and livestock production systems become more efficient. Uncontrolled use of pesticides nonetheless bears the risk that non-target species are cleared too if uninformered users deploy such pesticides.

# 15.2. Occupational and residential exposure; Human risk assessment

Pesticide handlers (mixers, loaders and applicators) may be exposed to tebuthiuron and bromacil during normal mixing and loading operations, to mists during spray applications, and to dusts during application of solid formulations. This exposure is by inhalation and to the skin. However, tebuthiuron is of sufficiently low toxicity that exposure monitoring data are not required. The potential for post-application exposure of tebuthiuron is low (25).

Although tebuthiuron is moderately toxic by the oral route, it is only slightly toxic by inhalation and is practically non-toxic through the skin. People may be exposed to residues of tebuthiuron in meat or milk. The dietry risk from this exposure, however, appears to be minimal (25).

Bromacil *per se* is mildly irritating to the eyes (26). Based on the current use patterns, handlers (mixers, loaders and applicators) may be exposed to bromacil during or after normal use in the agricultural setting in Namibia.

Bromacil is a possible human carcinogern and systemic toxicity may result from intermediate exposure (one week to several months) particularly for bromacil handlers like mixers, loaders and applicators (26).

### **15.3.** Safety Precautions

Tebuthiuron and bromacil are harmful if swallowed. Contact with eyes or clothing should be avoided. Directions for use as explained on the information sheet accompanying each consignment or packaging must be duly followed. This does not only enhance effectiveness of use on target species to be treated, but also ensures a higher degree of protective precaution of workers.

### **15.3.1. Protective precaution for workers**

Manufacturers and distributors of tebuthiuron and bromacil recommend that applicators and other handlers must wear long-sleeved shirt and long pants, shoes plus socks and waterproof gloves.

## **15.3.2.** Medical treatment procedures (antidotes)

Eyes: flush eyes with water; call physician if irritation persists.

Skin: wash all exposed areas with soap and water; call physician if irritation persists.

Ingestion: induce vomiting and call physician.

Inhalation: none as it is not likely to be hazardous by inhalation; however, avoid to breathe in dust or fumes.

#### **15.3.3.** Handling, storage and disposal

Store tebuthiuron and bromacil at room temperature or cooler. Do not reuse container. Rinse container and dispose accordingly (preferably by incineration designed for pesticide containers). Liquid formulation are combustible (especially is mixed with Diesel or a wetting agent containing acetone). Do not use or store near heat or open fire. Keep containers closed when not in use. Do not contaminate water, food or feed by storage or disposal.

#### **15.4.** Environmental

Tebuthiuron is persistent and mobile and can leach to ground water, as indicated before. It is resistant to biological and chemical degradation (see also above sections for detailed explanations), and its principle route of dissipation in the environment appears to be mobility. Over the long term, transport to ground water through leaching and to surface water through run-off are likely as a result of tebuthiuron's persistence and low adsorption to soil. Groundwater testing for potential ground water contamination from sites of regular users of tebuthiuron in Namibia should thus be carried out on a regular basis. Use of this pesticide in areas where soils are permeable, particularly where the water is shallow, may result in ground water contamination. Tebuthiuron is mildly to very toxic to non-target plant species.

Parent bromacil is relatively persistent (soil half-life is approximately 60 days) and highly mobile. Bromacil is very mobile in sand, sandy loam, clay loam and silt loam soils. Aged bromacil residues are very mobile in silt loam soils. Bromacil has been detected in groundwater elsewhere and regular groundwater analysis in Namibia are recommended. Bromacil's persistence is demonstrated by half-lives of 124 to 155 days in the field dissipation studies (26). Bromacil is toxic to non-target plant species. Acute as well as chronic exposures to non-target organisms can result from direct application, spray drift, and run-off from treated areas.

In addition, long term use of tebuthiuron and bromacil may affect biological diversity in Namibia. Each application of tebuthiuron and bromacil compounds this hazard due to the pesticides' extreme long half-life and mobility.

# 16. ASSUMPTIONS UNDERPINNING THE RESULTS OF THE DESKTOP STUDY

It is assumed that the process of registering generic pesticides from China were done in line with Section 3 (2) and (3) of Act 36 of 1947. The Office of the Registrar of the *Fertilisers, Farms Feeds, Agricultural Remedies and Stock Remedies Act* (Act 36 of 1947), is resident in the Ministry of Agriculture, Water and Forestry and is the custodian of process of registering generic pesticides. Act 36 of 1947 is valid in South Africa and Namibia (27).

According to FAO and WHO guidelines and EU directives on generic pesticides imported from China, the importing country must provide a five batch analyses from an independent laboratory recognised by the country of designation (in this case e.g., SABS as the Namibian Standards Institute is not capacitated to carry the required tests out as yet). In the region, SABS is the only SANAS/FAO/EU accredited laboratory which can perform these analyses on generic pesticides. The opposition companies offer products with the same active ingredients, as imported from China, for retail in Namibia on the same conditions. Trials must be conducted in the country of manufacture. Products can be formulated if the trials were successful according to the specific climatic conditions and submitted for registration.

For generic pesticides to be registered in Namibia, the office of the registrar of pesticides requires that the importer conduct trials at various places in Namibia in order to get an average result on the effectiveness of the pesticides as well as the possible toxic hazard. The trial results can be considered by the registrar. This means the process whereby the registrar approves the sale and use of a pesticide following the evaluation of comprehensive scientific data demonstrating that the product is effective for the purpose intended (see section 5.4 above) and not unduly hazardous to humans or animals or the environment. This process is compulsory as stipulated in Act 36 of 1947. Exemption in the regard may lead to legal actions taken up by opposition companies.

It is furthermore assumed that this study assists in monitoring

### **16.1.** Data Accuracy

Assumes that data obtained from national and international sources is accurate and applicable to the study. To mitigate, receipt of incorrect or non-applicable reports, data and/or other types of information from recognised and published sources, including those received from governmental institutions (like official or annual reports) were used.

Data obtained from conducting interviews (where deemed necessary or through third party reports) was assumed to have originated in a truthful manner and from trusted sources.

All data resulting from prior laboratory testing and the reports generated therefrom were done in regionally or internationally accredited laboratories and in a standardised manner, applicable to the respective analyses that were conducted. Data obtained in such way is publicly available and accessible. As SABS is the only accredited chemical substances laboratory in Namibia, it is assumed that sufficient tests were conducted on tebuthiuron and bromacil Chinese generic pesticided deployed in Namibia. It is also assumed that no exemptions were granted in terms of field trials and EPA (see abbreviation section for explanation) or other hazard classifications (like that as described in Act 21 of 1991, and all its amendments - 28, 29). Pertaining to the latter, however, tebuthiuron or bromacil are not classified in the schedules or declarations of the Act. It is therefore assumed that Namibian authorities abide by the EPA, FAO and EU guidelines and directives as explained above.

## **17. EXPECTED IMPACT**

The public at large, regulators of the meat sector (in this case the contracting authority), the meat industry and the Government of the Republic of Namibia, being the higher authority of the Meat Board of Namibia souhgt the following benefits in the execution of the desk top study:

- Contribute to the upkeep of sustainable, corporate responsibility in the agricultural sector in general, and the red meat industry specifically;
- Provide a strategic and structured contribution to the country's meat industry at large;
- Contribute to creating the climate and conditions for strengthened livestock and meat production in Namibia;
- Create confidence in the minds of policy makers and producers, and potential cooperating partners, with respect to participation in the local agricultural sector, but specifically in the livestock/meat processing sector;
- Ultimately provide an effective regulation template for the use of arboricides in the agricultural sector in Namibia which is adequately and duly informed. Thus, enabling the policy makers on a way forward on how to conduct field research which takes into consideration possibly all socio-economic and ecological impact indicators.

As mentioned before, many Namibian regions have suffered ecological degradation prior to 1990. The responsible use of measures to combat bush encroachment can therefore additionally contribute to poverty reduction and health improvement to achieve improved environmental management in these affected areas of Namibia.

### **18. RELEVANT REFERENCES**

1

# 18.1. Publications relating to bush encroachment, ecological systems and treatment of bush encroachment in Namibia

- 1. De Klerk, J.N. 2004. Bush Encroachment in Namibia. Report on Phase 1 of the Bush Encroachment Research, Monitoring and Management Project. John Meinert Printing. Windhoek, Namibia.
- 2. Joubert, D.F. & Zimmermann, I. 2003. The potential environmental impacts of wood harvesting in Namibia with emphasis on biodiversity related issues. Proceedings of the Forestry Research Workshop, Ministry of Environment and Tourism, Windhoek. March 2002.
- 3. Joubert, D.F., Zimmermann, I. and Graz, F.P. 2005. A Decision Support System for Bush Encroachment. Polytechnic of Namibia.
- 4. Joubert, D.F., Rothauge, A. and Smit, G.N. 2008. A conceptual model of vegetation dynamics in the semi-arid Highland savanna of Namibia, with particular reference to bush thickening by Acacia mellifera. Journal of Arid Environments 72 (12): 2201-2210.<sup>1</sup>
- 5. Joubert, D.F., Zimmermann, I., Fendler, J., Winschiers, H. & Graz, F.P. in prep. The development of a Decision Support System for Semi-Arid Rangeland Management in Central Namibia with Emphasis on Bush Thickening.
- 6. Klintenberg, P., 2001: Analysis of the development of indicators in State of the Environment Reports (SoER) for Namibia compiled between 1998-2000. Paper prepared for (and the workshop name, 11-12 June 2001 Windhoek, Namibia, unpublished.
- 7. OECD, 1993. OECD core set of indicators for environmental performance reviews. Environmental Monographs No. 83. OECD, Paris, France.
- 8. Skarpe, C., 1992. Dynamics of savanna ecosystems. Journal of Vegetation Science 3, 293-300.
- 9. Smit, G.N., 2004. An approach to tree thinning to structure southern African savannas for long term restoration from bush encroachment. Journal of Environmental Management 71, 179-191.
- 10. Zimmermann, I. and Joubert, D.F. 2003. A crude quantification of wood that is and can be harvested from bush thickening species in Namibia, Proceedings of the Forestry Research Workshop, Ministry of Environment and Tourism, Windhoek. March 2002.

# 18.2. Publications relating to the effect of arboricides on soil health and microbial diversity

- 1. Acosta-Martínez, V. & Rowland, D. Sorensen, R.B., & Yeater, K.M., 2008. Microbial community structure and functionality under peanut-based cropping systems in a sandy soil. Biol Fertil Soils 44:681–692
- 2. Adam, G., Duncan, H., 2001. Development of a sensitive and rapid method for measurement of total microbial activity using fluorescein diacetate (FDA) in a range of soils. Soil Biol. Biochem. 33, 943–951.
- 3. Ajwa HA, Tabatabai MA 1994. Decomposition of different organic materials in soils. Biol. Fert. Soils 18: 175-182.
- 4. Akhouri, N.M., Kladivko, E.J., Turco, R.F., 1997. Sorption and degradation of atrazine in middens formed by *Lumbricus terrestris*. Soil Biol. Biochem. 29, 663-666.
- 5. Alavi G, Sanda, M, Loo, B, Green, RE, and Raya, C. 2008. Movement of bromacil in a Hawaii soil under pineapple cultivation a field study. Chemosphere 72: 45-52.
- 6. Altman, J. & Campbell, C.L. 1977. Effect of herbicides on plant diseases. Annual Review of Phytopathology. 15: 361-385.
- 7. Alexander, M.: 1977, Introduction to Soil Microbiology, 2nd edition, John Wiley and Sons, Toronto.
- 8. Alexander M.,1999. Biodegradation and bioremediation. Academic Press, Inc., San Diego, CA.
- 9. Allen EB, and West NE (1993) Nontarget effects of the herbicide tebuthiuron on mycorrhizal fungi in sagebrush semidesert. Mycorrhiza 3:75–78
- Allievi, L., Gigliotti, C., Salardi, C., Valsecchi, G. Tullio Brusa. T., and Ferrari, A., 1996. Influence of the herbicide bentazon on soil microbial community. Microbiol. Res. (1996) 151, 105 -111
- 11. Alva, A.K. and Singh, M.: 1991. Use of adjuvants to minimize leaching of herbicides in soil. *Environ. Manage.* 15, 263-267.
- 12. Amador, J.,A., Glucksman, A.M., Lyons, J.B. and Görres, J.H., 1997. Spatial distribution of soil phosphatase activity within a riparian forest. Soil Science 162 (11): 808-825.
- 13. Anderson, J.P.E., 1984. Herbicide degradation in soil: influence of microbial biomass. Soil Bio. Biochem. 16: 483-489.

- 14. Anderson, A., J.A. Baldock, S.L. Rogers, W. Bellotti and G. Gill. 2004. Influence of chlorsulfuron on rhizobial growth, nodule formation, and nitrogen fixation with chickpea. Aust. J. of Agric. Res. 55:1059-1070.
- 15. Andreote FD, Mendes R, Dini-Andreote F, Rossetto PB, Labate CA, Pizzirani-Kleiner AA, Van Elsas JD, Azevedo JL, Araúo WL. 2008. Transgenic tobacco revealing altered bacterial diversity in the rhizosphere during early plant development. Antonie van Leeuwenhoek, International Journal of General and Molecular Microbiology 93 (4): 415-424.
- 16. Aon, M.A. and Colaneri, A.C.: 2001, 'Temporal and spatial evolution of enzymatic activities and physico-chemical properties in an agricultural soil. Appl. Soil Ecol. 18, 255-270.
- 17. Apsimon, H., Thornton, I., Fyfe, W., Hong, Y., Leggett, J., Nriagu, J.O., Pacyna, J.N., Page, A.L., Price, R., Skinner, B., Steinnes, E., Yim, W.: 1990. Anthropogenically induced global change-report from working group three: IUGS workshop on global change past and present. Palaeogeogr., Paleoclimateol. Pularoecol. 82:97-111.
- 18. Araujo, A.S.F., Monteiro, R.T.R. & Abarkeli, R.B. 2003. Effect of glyphosate on the microbial activity of two Brazillian soils. Chemosphere. 52:799-804.
- 19. Ashman, M.R. and Puri, G.: 2002. Essential Soil Science. A clear and concise introduction to soil science. Blackwell Science p151-177.
- Atlas, R., 1991. Diversity of microbial community. In: Klug, M., Reddy, C. (Eds.), Current Perspectives in Microbial Ecology. American Society for Microbiology, Washington, DC., pp. 1–47.
- 21. Atlas, R.M., and Bartha, R., 1993. Microbial Ecology Fundamentals and Applications. 3rd ed. Benjamin Cummings Publishing, New York.
- 22. Audus L J 1949 Biological detoxification of 2,4-D. Plant and Soil 3: 170-192.
- 23. Bååth, E., 1989. Effects of heavy metals in soil on microbial processes and populations (a review). Water Air Soil Pollut. 47, 335–379.
- 24. Bååth, E., 2001. Estimation of fungal growth rates in soil using C-14-acetate incorporation into ergosterol. Soil Biology & Biochemistry 33, 2011-2018.
- 25. Badawi, N., Rønhede, S., Olsson, S., Kragelund, B.B., Johnsen, A.H., Jacobsen, S., Aamand J., 2009. Metabolites of the phenylurea herbicides chlorotoluron, diuron, isoproturon
- 26. and linuron produced by the soil fungus Mortierella sp. Environmental Pollution, 157:2806-2812
- 27. Bandick AK, and Dick RP., 1999. Field management effects on soil enzyme activities. Soil Biol. Biochem. 31:1471-1479.

- 28. Bardgett, R.D., 2007. The Biology of Soil: A community and ecosystem approach. Oxford University Press. 242 pp.
- 29. Bastida, F., Zsolnay, A., Hernandez, T. and Garcia, C. 2008. Past, present and future of soil quality indices: A biological perspective. Geoderma. 147:159-171.
- 30. Bauer, C. and Römbke, J., 1997. Factors influencing the toxicity of two pesticides on three lumbricid species in laboratory test. Soil Biol. Biochem. 29: 705-708.
- 31. Bergstrom DW, Monreal CM, and King DJ., 1998. Sensitivity of soil enzyme activities to conservation practices. SSSAJ 62: 1286-1295.
- 32. Beulke, S., Brown, C.D., Fryer, C.J., and Beinum van, W., 2004. Influence of kinetic sorption and diffusion on pesticide movement through aggregated soils. Chemosphere 57, 481–490.
- 33. Beste, C.E. 1983. Herbicide handbook of the Weed Science Society of America. 5th ed. WSSA, Champaign, II. USA.
- 34. Bethlenfalvay GJ, Mihara KL, Schreiner RP, and McDaniel H., 1996. Mycorrhizae, biocides, and biocontrol. 1. Herbicide-mycorrhiza interactions in soybean and cocklebur treated with bentazon. Appl Soil Ecol 3:197–204
- 35. Bhutani, V.P., Bhan, S. and Chopra, S.K.,1984. The influence of herbicides on the soil microflora in a plum orchard. Scientia Horticulturae 23: 191-194.
- 36. Bossio, D.A., Scow, K.M., Gunapala, N., Graham, K.J., 1998. Determinants of soil microbial communities: effects of agricultural management, season, and soil type on phospholipid fatty acid profiles. Microb. Ecol. 36:1-12.
- 37. Bradley, C.A., Hartman, G.L., Wax, L.M. and Pedersen, W.L., 2002. Influence of herbicides on Rhizoctonia root and hypocotyls rot of soybean. Crop Protection 21: 679-687.
- 38. Branham B, Milnert E, Rieke P. 1995. Potential groundwater contamination from pesticides and fertilizers used on golf courses. Michigan State University. USGA 33: 33-39.
- 39. Bremner J.M., Mulvaney R.L., 1978. Urease activity in soils. In: Soil Enzymes (Bums RG, Ed.), pp 149-196. Academic Press, London.
- 40. Bretag, T.W. and Kollmorgen, J.F., 1986. Effects of trifluralin, benomyl and metalaxyl on the incidence and severity of root disease in annual *Medicago* spp., and evaluation of cultivars for resistance to root rot. Aust. J. Expt. Agric. 26: 65-70.
- 41. Brussaard, L., Behan-Pelletier, V.M., Bignell, D.E., Brown, V.K., Didden, W.A.M., Folgarait, P.I., Fragoso, C., Freckman, D.W., Gupta, V.V.S.R., Hattori, T., Hawksworth, D., Klopatek, C., Lavelle, Brzezinska, M.,

Stepniewska, Z. and Stepniewski, W., 1998. Soil oxygen status and dehydrogenase activity. Soil Biology and Biochemistry 30, 1783-1790.

- 42. Buol, S.W., Hole, F.D., McCracken, R.J., and Southard, R.J. 1997. Soil genesis and classification. Ed 4. Iowa State Press, Ames
- 43. Burns R.G., 1986. Interaction of enzymes with soil mineral and organic colloids. In: Interactions of Soil Minerals with Natural Organics and Microbes, ed. (Huang PM, Schnitzer M Eds), Soil Sci. Soc. Am. Madison, pp. 429-452.
- 44. Caulder, J.D., A.R. Gotlieb, L. Stowell, and A.K. Watson. 1987. Herbicidal compositions comprising microbial herbicides and chemical herbicides or plant growth regulators. Eur. Pat. Appl. CODEN: EPXXDW EP 207653 A1 19870107 CAN 106:80406 AN 1987:80406 39 pp.
- 45. Cervelli, S. and A. Perna. 1985. Phytase inhibition by insecticides and herbicides. Wat. Air Soil Pollut. 24:397-403)
- 46. Cervelli, S., Nannipieri, P., Giovannini, G., Perna, A., 1976. Relationships between substituted urea herbicides and soil urease activity. Weed Res. 16, 365–368.
- 47. Chandra, P., Furtick, W.R. & Bollen, W.B. 1960. The effects of four herbicides on microorganisms in nine Oregon soils. Weeds. 8: 589-598.
- 48. Chang, S.S.; Stritzke, J.F. 1977. Sorption, movement, and dissipation of tebuthiuron in soils. Weed Sci. 25 (2):184–187.
- 49. Changjin D, & Bin Z., 2004. Impact of herbicides on infection and hyphal enzyme activity on AM fungus. Acta Pedol Sinica 41:750–755
- 50. Chaudhry GR, & Cortez L 1988. Degradation of Bromacil by a *Pseudomonas* sp. Appl. Environ. Microbiol. pp. 2203-2207.
- 51. Chalupský Jr., J., 1989. The influence of Zeazin 50 on Enchytraeidae (Oligochaeta) in an apple orchard soil. Pedobiologia 33:361–371.
- 52. Clark, S.A. and Mahanty, H.K., 1991. Influence of herbicides on growth and nodulation of white clover, Trifolium repens. Soil Biology and Biochemistry 23:725–730.
- 53. Cohen, R., B. Blaier, B., Schaffer, A.A. and Katan, J., 1996. Effect of acetochlor treatment on Fusarium wilt and sugar content in melon seedlings. Eur. J. Plant Pathol. 102: 45-50.
- 54. Cook, A.M. & Hutter, R. 1981. s-Triazines as nitrogen sources for bacteria. Journal of Agricultural and Food Chemistry, 29, 1135—1143.

- 55. Coffman, C.B., Frank, J.R., Potts, W.E.: 1993. Crop responses to hexazinone, imazapyr, tebuthiuron and triclopyr. Weed Technol. 7: 140-145.
- 56. Coulson, C.B., Davies, R.I., Lewis, D.A., 1960. Polyphenols in plant, humus, and soil. I. Polyphenols of leaves, litter, and superficial humus from mull and mor sites. J. Soil Sci. 21 11, 20-29.
- 57. Cole, M.A. 1976. Effect of long-term Atrazine application on soil microbial activity. Weed Science. 24: 473-476.
- 58. Corke, C.T. and F.R. Thompson. 1970. Effects of some phenylamide herbicides and their degradation products on soil nitrification. Can. J. Microbiol. 16:567-571.
- 59. Costa, R.M., Camper, N.D. & Riley, M.B. 2000. Atrazine degradation in a containerized rhizosphere system. Journal of Environmental Science and Health, Part B. 35: 677-687.
- 60. Craven H. and Hoy S.: 2004, Pesticide persistence and bound residues in soil-regulatory significance. Environ. Pollut. 133, 5-9.
- 61. Crouzet, O., Batisson, I., Besse-Hoggan, P., Bonnemoy, F., Bardat, C., Poly, F., Bohatier, J. & Mallet, C. 2010. Response of soil microbial community to the herbicide mesotrine: A dose-effect microcosm approach. Soil Biology & Biochemistry. 42: 193-202.
- 62. Cullington, J.E. & Walker, A., 1999. Rapid biodegradation of diuron and other phenylurea herbicides by a soil bacterium. Soil Biology and Biochemistry, 31(5): 677-686.
- 63. Curran, W.S.: 1998, 'Persistence of soil herbicides in soil. Agronomy facts 36: 4-7.
- 64. Cycon, M., Piotrowska-Seget, Z., & Kozdroj, J., 2010. Dehydrogenase activity as an indicator of different microbial responses to pesticide-treated soils. Chem. Ecol. 26 243e250.
- 65. Dalal, R.C.: 1998. Soil microbial biomass-what do numbers really mean? *Aus. J. Exper. Agric.* 38,649-665.
- 66. Davidson, J.A. and Ramsey, M.D., 2000. Pea yield decline syndrome in South Australia: the role of diseases and the impact of agronomic practices. Aust. J. Agric. Res. 51: 347-354.
- 67. De Paz JM, and Rubio JL., 2006. Application of a GIS–AF/RF model to assess the risk of herbicide leaching in a citrus-growing area of the Valencia Community, Spain. Sci. Total Environ. 37: 44-54.

- 68. De Beer, M., 2005. The assessment of soil microbial and plant physiological changes during the treatment of soil containing bromacil, tebuthiuron and ethidimuron. M.Sc dissertation, North-West University.
- 69. Devlin, D.D., Peterson, D.E., and Regehr, D.L., 1992. *Residual Herbicides, Degradation, and Recropping Intervals*, Kansas State University.
- 70. Dick RP., 1994. Soil enzyme activities as indicators of soil quality. In: Doran JV, Coleman DC, Bezdicek DF, Stewart BA (Eds.). Defining Soil Quality for a Sustainable Environment, Soil Science Society of America, American Society of Agriculture, Madison, pp. 107-124.
- Dick, R.P. (1997). Soil enzyme activities as integrative indicators of soil health. In: Pankhurst, C.E., Doube, B.M. and Gupta, V.V.S.R. (eds). Biological Indicators of Soil Health. CAB International, Wallingford, UK. pp. 121-156.
- 72. Dick, R.P., Breakwell, D.P., and Turco, R.F., 1996. Soil enzyme activities and biodiversity measurements as integrative microbiological indicators. In: Doran, J.W., Jones, A. (Eds.), Methods for Assessing Soil Quality, pp. 247e271. SSSA Special Publication 49, Madison, WI.
- 73. Dick RP, Sandor JA, Eash N., 1994. Soil enzyme activities after 1500 years of terrace agriculture in the Colca Valley, Peru. Agric. Ecosyst. Environ. 50: 123-131.
- 74. Domagalski, J.L. and Dubrovsky, N.M.: 1992. Pesticide residues in ground water of the San Joaquin Valley', *Calif. J. Hydrol. 130:* 229-338.
- 75. Domsch, K. H., Jagnow, G., Anderson, T.-H. 1983. An ecological concept for the assessment of side-effects of agrochemicals on soil microorganisms. Residue Rev. 86, 65-105.
- 76. Doran, J.W. and Parkin, T.A.: 1994, Defining and assessing soil quality, In: Defining Soil Quality for a Sustainable Environment, SSSA Special publication 55, pp. 3-22.
- 77. Doran, J.W., Sarrantonio, M., Liebig. M.A.: 1996. Soil health and sustainability' Advances in Agronomy 56, American Society of Agronomy, Academic Press, San Diego, 1-54pp.
- 78. Doran, J.W., 2002. Soil health and global sustainability: translating science into practice', Agric. Ecosyst. Environ. 88, 119-127.
- 79. Dowd RM, Anderson MP, Johnson ML., 1998. Proceedings of the second national outdoor action conference on aquifer restoration, groundwater, monitoring geophysical methods. National Water Well Association, Dublin, OH., pp. 1365-1379.

- 80. Dube, S., Lesoli, M.S., & Fatunbi, A.O. 2009. The efficacy and safety of bromacil based herbicide for the control of the invasive bush species in South African rangelands. African Journal of Biotechnology 8(9):1776-1781.
- 81. Dungan, R.S., Ibekwe, A.M., and Yates, S.R., 2003. Effect of propargyl bromide and 1,3-dichloropropene on microbial communities in an organically amended soil, FEMS Microbiol. Ecol. 43:75-87.
- 82. Duncan, K.W. and Scifres. 1983. Influence of clay and organic matter of rangeland soils and tebuthiuron effectiveness. J. Range Manage. 36, 295-297.
- 83. Eckschmitt, K., & Griffiths, B.S., 1998. Soil biodiversity and its implications of ecosystem functioning in a heterogeneous and variable environment. Appl. Soil Ecol. 10, 201–215.
- 84. Edwards, C.A., Thompson, A.R., 1973. Pesticides and the soil fauna. Residue Rev. 45, 1-79.
- 85. Edwards, C.A., 1989. Impact of herbicides on soil microcosms. CRC Critical Reviews in Plant Science 8: 221-298.
- 86. Eivazi F, Tabatabai MA., 1988. Glucosidases and galactosidases in soils. Soil Biol. Biochem. 20: 601-606.
- 87. El Fantroussi, S., Verschuere, L., Verstraete, W., Top, E., 1999. Effect of phenylurea herbicides on soil microbial communities estimated by analysis of 16S rRNA gene fingerprints and community-level physiological profiles. Applied and Environmental Microbiology 65:982–988.
- 88. Elliott, E.T., 1986. Aggregate structure and carbon, nitrogen and phosphorus in native and cultivated soils. Soil Science Society of America Journal 50, 627-633.
- 89. Emmerling, C., Schloter, M., Hartmann, A., & Kandeler, E., 2002. Functional diversity of soil organisms a review of recent research activities in Germany. J. Plant Nutr. Soil Sci. 165 408-420.
- 90. Esposito, E., Paulillo S.M., Manfio, G.P.: 1998. Biodegradation of the herbicides Diuron in soil by indigenous actinomycetes. Chemosphere 37,541-548.
- 91. EXTONET 1993. Extension Toxicology Network. A Pesticide Information Project of Cooperative Extension Offices of Cornell University, Michigan State University, Oregon State University, and University of California at Davis. (URL:http://pmep.cce.cornell.edu/profiles/extoxnet)

- 92. Felsot AS., 1989. Enhanced biodegradation of insecticides in soil: implications for agroecosystems. Annual Reviews in Entomology 34: 453-476.
- Floch, C., Chevremont, A., Joanico, K., Capowiez, Y., and Criquet, S., 2011. Indicators of pesticide contamination: Soil enzyme compared to functional diversity of bacterial communities via Biolog Ecoplates. European Journal of Soil Biology 47:256-263
- 94. Flores, M. and Barbachano, M., 1992. Effects of herbicides Gramoxone, Diuron and Totacol on growth and nodulation of three strains of Rhizobium meliloti. Sci. Tot. Environ. 123/124:249-260.
- 95. Flores, C., Morgante, V., González, M., Navia, R., Seeger, M., 2009. Adsorption studies of the herbicide simazine in agricultural soils of the Aconcagua valley, central Chile. Chemosphere 74: 1544-1549.
- 96. Freckman, D.W., and Virginia, R.A., 1989. Plant-feeding nematodes in deeprooting desert ecosystems. Ecology 70, 1665-1678.
- 97. Fritze H, Pennanen T, Kitunen V., 1998. Characterization of dissolved organic carbon from burned humus and its effects on microbial activity and community structure. Soil Biol Biochem 30:687-693
- 98. Frostegard A, Baath E, Tunlid A., 1993. Shifts in the structure of soil microbial communities in limed forest as revealed by phospholipid fatty acid analysis. Soil Biol. Biochem 25:723-730
- 99. Garcia-Orenes, f., Guerrero, C., Roldan, A., Mataix-Solera, J., Cerda, A., Campoy, M., Zornoza, R., Barcenas, G., Caravaca. F., 2010. Soil microbial biomass and activity under different agricultural management systems in a semiarid Mediterranean agroecosystem. Soil & Tillage Research 109:110– 115
- 100. Garcia, C., Hernandez, T., Costa, F., Barahona, A., 1996. Organic matter characteristics and nutrient content in eroded soils. Environmental Management 20, 133–141.
- 101. Garcia, C., Hernandez, T., Roldan, A., 1997. Changes in microbial activity after abandonment of cultivation in a semiarid Mediterranean environment. Journal of Environmental Quality 26, 285–291.
- García-Valcárcel, A., Tadeo, J., 1999. Influence of soil moisture on sorption and degradation of hexazinone and simazine in soil. J. Agric. Food Chem. 47: 3895-3900.
- 103. Geissbuhlcr, H., Manin, H., Voss, G.: 1975. 'The substituted ureas.' In: Herbicides chemistry, degradation and mode of action. Edited by Kearney, P.C., Kaufmann, D.D. Marcel Dekker, Inc., New York.

- 104. Geiger G, Federer P, Sticher H., 1993. Reclamation of heavy metal contaminated soils: field studies and germination experiments. J. Environ. Qual. 22: 201-207.
- 105. Gevao, B., Semple, K.T., Jones, K.C., 2000. Bound pesticide residues in soils: a review. Environ. Pollut. 108:3-14.
- 106. Gianfreda L, Sannino F, & Ortega N. , 1994. Activity of free and immobilized urease in soil: effects of pesticides. Soil Biol Biochem, 26: 777–784.
- 107. Girotti S, Ferri EN. Fumo MG, Maiolini E., 2008. Monitoring of environmental pollutants by bioluminescent bacteria. Anal. Chim. Acta 608(1): 2-29
- 108. Girvan MS, Bullimore J, Ball AS, Pretty JN, Osborn AM. 2004. Responses of active bacterial and fungal communities in soils under winter wheat to different fertilizer and pesticide regimens. Appl Environ Microbiol 70:2692–2701.
- 109. Gomez, D., Lorenzo, E., Gamon, M., Walker, A,, Ramos, C., Saez, A,, Carbonell, E.A., Cuadra, J.G., Munoz, N., Busto, A., Lidon, A.L., 1996. Persistence and leaching of some residual herbicides in uncropped soils. Bull. Environ. Contarn. Toxicol. 56:19-224.
- 110. Gonod, L.V., Martin-Laurent, F., Chenu, C., 2006. 2,4-D impact on bacterial communities, and the activity and genetic potential of 2,4-D degrading communities in soil, FEMS Microbiol. Ecol. 58:529-537.
- 111. Goodroad, L.L., Effect of Tebuthiuron on soil 'n mineralisation and nitrification. Communications in Soil Science and Plant Analysis 18: 473-481
- 112. Green J, and Bohannan BJM., 2006. Spatial scaling of microbial biodiversity. Trends in Ecology and Evolution 21: 501-507.
- 113. Gunasekara, A.S., Troiano, J., Goh, K.S., Tjeerdema, R.S., 2007. Chemistry and fate of simazine. Rev. Environ. Contam. Toxicol. 189, 1-23.
- 114. Gupta, V.V.S.R., Germida, J.J., 1988. Distribution of microbial bio-mass and its activity in dfferent soil aggregate size classes as a ected by cultivation. Soil Biology & Biochemistry 20: 777-786.
- 115. Haanstra L, and Doelman P., 1991. An ecological dose-response model approach to short- and long-term effects of heavy metals on arylsulphatase activity in soil. Biol. Fert. Soils. 11: 18-23.
- 116. Haney, R.L., Senseman, S.A. & Hons, F.M. 2002. Effect of roundup ultra on microbial activity and biomass from selected soils. J. Environ. Qual. 31:730-735.

- 117. Henderson, G.S.: 1995, Soil organic matter a link between forest management and productivity, In: McFee, W.W., Kelly. J.M. eds., Proceedings of the 8th North American Forest Soils. Soil Science Society of America., Madison, WI, 419-435pp.
- 118. Herbel, CR H.L. Morton, and R.P. Gibbens. 1985. Controlling shrubs in the and southwest with tebuthiuron. J. Range Manage. 38:391-394.
- 119. Heynen CE, Elsas JD van, Kuikman PJ, Veen JA van 1988. Dynamics of Rhizobium leguminosarum biovar trifolii introduced into soil; the effect of bentonite clay on predation by Protozoa. Soil Biol Biochem 20:483–488
- Hill, G.D., McGahen, J.W., Baker, H.M., Finnerty, D.W. and Bingeman, C.W., 1955. The fate of substituted urea herbicides in agricultural soils. Agron. J. 47, 930-104.
- 121. Hinojosa MB, Carreira JA, García-Ruíz R, Dick RP. 2004. Soil moisture pretreatment effects on enzyme activities as indicators of heavy metalcontaminated and reclaimed soils. Soil Biology and Biochemistry 36 (10): 1559-1568.
- 122. Hornsby, A.G., Wauchope, R.D. & Hemer, A.E., 1996. Pesticide properties in the environment. Springer-Verlag.
- 123. Huang PM, Wang MK, Chiu CY., 2005. Soil mineral-organic matter-microbe interactions: Impacts on biogeochemical processes and biodiversity in soils. Pedobiologia 49:609–635
- 124. Huber, D.M., Graham, R.D., 1999. The role of nutrition in crop resistance and tolerance to diseases. In: Rengel, Z. (Ed.), Mineral Nutrition of Crops: Fundamental Mechanisms and Implications. Food Products Press, London, pp. 169–204.
- 125. Huber, D.M., Leuck, J.D., Smith,W.C., Christmas, E.P., 2004. Induced manganese deficiency in GM soybeans. In: Northcentral Fert. Extension Conf., Des Moines, IA, November 2004.
- 126. Hughes, J.B., Hellmann, J.J., Ricketts, T.H., Bohannan, B.J.M., 2001. Minireview: counting the uncountable: statistical approaches to estimating microbial diversity. Appl. Environ. Microbiol. 67, 4399–4406.
- 127. Ibekwe, A.M., Kennedy, A.C., Frohne, P.S., Papiernik, S.K., Yang, C.H., and Crowley, D.E., 2002. Microbial diversity along a transect of agronomic zones. FEMS Microbiol. Ecol. 39, 183–191.
- Imfeld,G., and Vuilleumier, S., 2012. Measuring the effects of pesticides on bacterial communities in soil: A critical review. European Journal of Soil Biology 1-9

- 129. Islam A, Chen D, & White RE. 2007. Heterotrophic and autotrophic nitrification in two acid pasture soils. Soil Biology and Biochemistry 39 (4): 972-975.
- 130. Jenkinson, D.S. and Ladd, J.N.: 1981. Microbial biomass in soil: measurement and turnover. In: Paul, E.A. and Ladd, J.N ed., Marcel Dekker, Inc, New York and Basel, Soil Biochemistry 5:415-471.
- 131. Johnen B.G., and Drew E.A., 1977. Ecological effects of pesticides on soil microorganisms. Soil Sci 123:319–324
- 132. Johnsen, K., Jacobsen, C.S., Torsvik, V. and Sørensen, J., 2001. Pesticide effects on bacterial diversity in agricultural soils a review. Biol Fertil Soils 33:443–453.
- 133. Johnsen, T.N., Jr. and Morton, H.L. 1991. Long-term tebuthiuron content of grasses and shrubs on semiarid rangelands. Journal of Range Management, Vol. 44: 249-253.
- 134. Johnsen, T. N., Jr., and H. L. Morton. 1989. Tebuthiuron persistence and distribution in some semi-arid soils. Journal of Environmental Quality 18: 433-438.
- 135. Jones CM, and Thies J.E., 2007. Soil microbial community analysis using two-dimensional polyacrylamide gel electrophoresis of the bacterial ribosomal internal transcribed spacer regions. J Microbiol Meth 69:256-267
- 136. Kaffe-Abramovich, T., and Steinberger, Y., 2006. Soil microbial functional diversity response following nematocide and biocide amendments in a desert ecosystem. Soil Biology & Biochemistry 38:1966–1976.
- 137. James TK, Lauren DR., 1995. Determination of bromacil in groundwater and in high organic matter soils. J. Agric. Food Chem, 43: 684-690.
- 138. Joner, E.J., van Aarle, I.M., and Vosatka, M., 2000. Phosphatase activity of extra-radical arbuscular mycorrhizal hyphae: a review. Plant and Soil 226, 199–210.
- 139. Kanazawa S, and Filip Z., 1986. Distribution of microorganisms, total biomass, and enzyme activities in different particles of brown soil. Microb Ecol 12:205–215.
- 140. Kandeler E, Murer E., 1993. Aggregate stability and soil microbial processes in a soil with different cultivation. Geoderma 56:503–513.
- 141. Karlen, D.L., Ditzler, C.A., Andrews, S.S., 2003. Soil quality: why and how? Geodenna 114, 145 -156.
- 142. Katan, J., and Eshel, Y., 1973. Interactions between herbicides and plant pathogens. Residue Rev. 45, 145–177.

- 143. Kaufman, D.D., 1987. Accelerated biodegradation of pesticides in soil and its effect on pesticide efficacy. Proceedings of the 1987 British Crop Protection Conference. Weeds. pp. 515-522.
- 144. Kaufman DD & Blake J., 1973. Microbial degradation of several acetamide, acylanilide, carbamate, toluidine and urea pesticides. Soil Biol. Biochem. 5:297-308.
- 145. Kelly, J.J., Haggblom, M., Tate III, R.L., 1999. Changes in soil microbial communities over time resulting from one time application of zinc: a laboratory microcosm study. Soil Biol. Biochem. 31, 1455–1465.
- 146. Kennedy, A.C. and Papendick, R.L: 1995. Microbial characteristics of soil quality'. J. Soil Water Conserv. 50, 243-248.
- 147. Kirk, J.L., Beaudette, L.A., Hart, M., Moutoglisc, P., Klironomos, J.N., Lee, H., and Trevors, J.T., 2004. Methods of studying soil microbial diversity. Journal of Microbiological Methods 58:169-188
- 148. Kouras, A., Zouboulis A, Samara C., Kouimtzis T.: 1998. Removal of pesticides from aqueous solutions by combined physiochemical processes the behaviour of lindane. Environ. Pollut. 103:193-202.
- 149. Krogh, P.H., 1991. Perturbation of the soil microarthropod community with the pesticides benomyl and isofenphos. Pedobiologia 35, 71-88.
- 150. Kuperman R.G., and Carreiro M.M., 1997. Soil heavy metal concentrations, microbial biomass and enzyme activities in a contaminated grassland ecosystem. Soil Biol. Biochem. 29: 179-190.
- 151. Lavelle, P. and Spain, A.V., 2001. Soil ecology. Kluwer Academic Pub. Dordrecht
- 152. Lavelle, P., Bignell, D., and Lepage, M. 1997. Soil function in a changing world: the role of invertebrate ecosystem engineers, Eur. J. Soil Biol. 33:159–193.
- 153. Levesque, C.A. and Rahe, J.E. 1992. Herbicide interactions with fungal root pathogens, with special reference to glyphosate. Ann. Rev. Phytopathol. 30: 579-602.
- 154. Li, H., Sheng, G., Teppen, B.J., Johnston, C.T., Boyd, S.A., 2003. Sorption and desorption of pesticides by clay minerals and humic acid-clay complexes. Soil Sci. Soc. Am. J. 67, 122-131.
- 155. Liu S-Y, Lu M-H & Bollag J-M. 1990. Transformation ofmetolachlor in soil inoculated with a *Streptomyces* sp. Biodegradation 1:9-17

- 156. Liu S-Y, Freyer AJ & Bollag J.M., 1991. Microbial dechlorination of the herbicide metolachlor. J. Agric. Food Chem. 39: 631-636
- 157. Loranger, G., Bandyopadhyaya, I., Razaka, B., Ponge, J.F., 2001. Does soil acidity explain 5 altitudinal sequences in collembolan communities? Soil Biol. Biochem. 33, 381-393.
- 158. Loreau M, Naeem S, Inchausti P, Bengtsson J, Grime JP, Hector A, Hooper DU, Huston MA, Raffaelli D, Schmid B, Tilman D, Wardle DA. 2001. Biodiversity and ecosystem functioning: current knowledge and future challenges. Science 294: 804-808.
- 159. Lupwayi, N.Z., Brandt, S.A., Harker, K.N., John T. O'Donovan, J.T., Clayton, G.W., and Turkington, T.K., 2010. Contrasting soil microbial responses to fertilizers and herbicides in a canola-barley rotation. Soil Biology & Biochemistry 42:1997-2004.
- 160. Machado-Neto, J.G. and Victoria-Filho, R.: 1995. Dissipation of herbicide residues in the soil of a citrus orhard after the ninth consecutive annual application'. Bull. Environ. Contarn. Toxicol. 55, 303-308.
- 161. Macur, R.E., Wheeler, J.T., Burr, M.D., Inskeep, W.P., 2007. Impacts of 2,4-D application on soil microbial community structure and on populations associated with 2,4-D degradation Microbiological Research 162: 37-45.
- 162. Maier RJ, and Triplett EW. 1996. Toward more productive, efficient, and competitive nitrogen-fixing symbiotic bacteria. Critical Reviews in Plant Sciences 15: 191-234.
- 163. Malboobi MA, Owlia P, Behbahani M, Sarokhani E, Moradi S, Yakhchali B, Deljou A, Morabbi Heravi K. 2009. Solubilization of organic and inorganic phosphates by three highly efficient soil bacterial isolates. World Journal of Microbiology and Biotechnology 25 (8): 1471-1477.
- 164. Malloch, P., Rusek, J., SoÈderstroem, B., Tiedje, J.M., and Virginia, R.A., 1997. Biodiversity and ecosystem functioning in soil. Ambio 26: 563-570.
- 165. Mårtensson, A.M. 1992. Effects of agrochemicals and heavy metals on fastgrowing rhizobia and their symbiosis with small-seeded legumes. Soil Biol. Biochem. 24:435-445.
- 166. Mårtensson, A.M. and Nilsson, A.K., 1989. Effects of chlorsulfuron on Rhizobium grown in pure culture and in symbiosis with alfalfa (Medicago sativa) and red clover (Trifolium pratense). Weed Science 37:445–450.
- 167. Martinez C.E., Tabatabai M.A., 1997. Decomposition of biotechnology byproducts in soils. J. Environ. Qual. 26: 625-632.

- 168. Matallo, M.B., Spadotto, C.A., Luchini, L.C., Gomes, M.A.F., 2005. Sorption, degradation and leaching of tebuhtiuron and diuron in soil columns. Journal of Environmental Science and Health, Part B 40:39-43.
- 169. McDanie!, K.G..and J.F. Balliette. 1986. Control of big sagebrush (*Artemisia tridentata*). Weed Sci. 34:276-280.
- 170. Megharaj, M. (2002). Heavy pesticide use lowers soil health. Kondinin Landcare Group Magazine, Farming Ahead, 121: 37-38.
- 171. Mekwatanakarn, P. & Sivasithamparam, K. 1987. Effect of certain herbicides on soil microbial populations and their influence on saprophytic growth in soil and pathogenicity of take-all fungus. Biology and Fertility of Soils. 5: 175-180.
- 172. Meinhardt, H.R. 2003. Evaluation of Predictive Models for Pesticide Behaviour in South African Soils. Water Research Commission of South Africa report No. 999/1/03. ISBN 1868459683
- 173. Meister R., 1998. Farm chemicals handbook. Meister publishing company, Willoughby, OH. pp. 101-116.
- 174. Mele, P.M. and Carter, M.R., 1999. Impact of crop management factors in conservation 30 tillage farming on earthworm density, age structure and species abundance in south-eastern Australia. Soil Till. Res. 50: 1-10.
- 175. Miller, R.M., Jastrow, J.D., 1990. Hierarchy of root and mycorrhizal fungal interactions with soil aggregation. Soil Biology & Biochemistry 22, 570±584.
- 176. Mobley HLT, Hausinger RP 1989. Microbial urease: significance, regulation and molecular characterization. Microbiol. Rev., 53: 85-108.
- 177. Monnig, N. and Bradley, K.W., 2008. Impact of fall and early spring herbicide applications on insect populations and soil conditions in no-till soybean. Crop Protection 27:143–150.
- 178. Mortland, M.M., Shaobai, S., Boyd, S.A., 1986. Clay-organic complexes as adsorbents for 17 phenol and chorophenols. Clays Clay Min. 34, 581-585.
- 179. Mostafa, F.I.Y. & Helling, C.S., 2003. Isolation and 16S DNA Characterization of Soil Microorganisms from Tropical Soils Capable of Utilizing the Herbicides Hexazinone and Tebuthiuron. Journal of Environmental Science and Health, B38, No. 6, pp. 783–797.
- 180. Mujica MT, Fracchia S, Menendez A, Ocampo JA, Godeas A., 1998. Influence of chlorsulfuron herbicide on arbuscular mycorrhizas and plant growth of Glycine max intercropped with the weeds Brassica campestris. Proceedings of the 2nd International Conference on Mycorrhiza, Uppsala, Sweden, pp 5–10

- Mulvaney RL, Bremner JM., 1981. Control of urea transformation in soils. In Soil Biochemistry, Vol. 5 (Paul EA, Ladd JN Eds) pp. 153-196. Marcel Dekker, New York.
- 182. Muller, W. J.; Lane, A. M.; Williams, R. J.; Lonsdale, W. M. 1997. The effect of the herbicide tebuthiuron on seedling of *Mimosa pigra* and native floodplain vegetation in northern Australia. Australian Journal of Ecology, Vol. 22: 439-447
- 183. Mullis KB, Faloona FA (1987) Specific synthesis of DNA *in vitro* via a polymerase catalysed chain reaction. Meth Enzymol 155:335-350
- 184. Munch, J.C., Glott, B., and Henneberger, C., 1989. The effect of terbuthylazine on soil microorganisms and on the nitrogen cycle. Mitteilungen der Deutschen Bodenk und Lichen Gesellschaft 59, 603-606.
- 185. Muszkat L, Feigelson L, Bir L, Muszkat, KA., 1998. Reaction patterns in photooxidative degradation of 2 herbicides. Chemosphere 36(7): 1485-1492.
- 186. Nakatsu CH., 2007. Soil microbial community analysis using denaturing gradient gel electrophoresis. Soil Sci Soc Am J 71:562–571
- 187. Nambiar, E.K.S.: 1997. Sustained productivity of forests as a continuing challenge to soil science', Soil Science Society American Journal. 60:1629-1642.
- 188. Nannipieri, P., Kandeler, E., Ruggiero, P.: 2002, Enzyme activities and microbiological and biochemical processes in soil In: R.G. Bums and R. Dick, ed., Enzymes in the environment, Marcel Dekker, New York 1-33 pp.
- 189. Nasr A.A., 1993. The effect of cytokinin and thidiazuron on tomato inoculated with endomycorrhiza. Mycorrhiza 3:179–182.
- 190. Ndiaye EL, Sandeno JM, McGrath D, and Dick RP., 2000. Integrative biological indicators for detecting change in soil quality. Am. J. Altern. Agric. 15: 26-36.
- 191. Neate, S.M., 1994. Soil and crop management practices that affect root disease of crop plants. In: Pankhurst, C.E., Doube, B.M., Gupta, V.V.S.R. and Grace, P.R. (eds) Soil Biota: Management in Sustainable Farming Systems. CSIRO Melbourne. pp. 96-106.
- 192. Nemec, S. and Tucker, D., 1983. Effects of herbicides on endomyorrhizal fungi in Florida citrus. Weed Science 31: 427-431.
- 193. Niles, R.K., and Freckman, D.W., 1998. From the ground up: nematode ecology in bioassessment and ecosystem health. In: Barker, K.R., Pederson, G.A., Widham, G.L. (Eds.), Plant-Nematode Interactions. Agronomy

Monograph. American Society of Agronomy, Crop Science Society of America, and Soil Science Society of America, Madison, WI. pp. 65-87.

- 194. Pace, N.R., 1996. New perspective on the natural microbial world: molecular microbial ecology. ASM News 62, 463–470.
- 195. Pace, N.R., 1997. A molecular view of microbial diversity and the biosphere. Science 276, 734– 740.
- 196. Pace, N.R., 1999. Microbial ecology and diversity. ASM News 65, 328–333.
- 197. Pancholy, S.K. and Lynd, J.Q., 1969. Bromacil Interactions in Plant Bioassay, Fungi Cultures, and Nitrification. *Weed Science*, Vol. 17: 460-463
- 198. Pankhurst, C.E., Ophel-Keller, K., Doube, B.M., Gupta, V.V.S.R., 1996. Biodiversity of soil microbial communities in agricultural systems. Biodivers. Conserv. 5:197–209.
- 199. Pankhurst, C.E., Doube, B.M. and Gupta, V.V.S.R. (eds) (1997). Biological Indicators of Soil Health. CAB International, Wallingford, UK. 450 p.
- 200. Pankhurst, C.E., Roger, S.L. and Gupta, V.V.S.R. (1998). Microbial parameters for monitoring soil pollution. In: Lynch, J,M. and Wiseman, A. (eds) Environmental Biomonitoring: The Biotechnology Ecotoxicology Interface. Cambridge University Press. pp. 46-69.
- 201. Paul, E.A., Clark, F.E., 1989. Soil microbiology and biochemistry. Academic Press, San Diego
- 202. Perucci, P. & Scarponi, L., 1994. Effects of the herbicide imazethapyr on soil microbial biomass and various soil enzyme activities. Biol Fertil Soils 17:237-240
- 203. Perucci, P., Dumontet, S., Bufo, S.A., Mazzatur, A., Casucci, C., 2000. Effects of organic amendment and herbicide treatment on soil microbial biomass. Biol. Fertil. Soil 32: 17–23.
- 204. Pettit, R.D. 1979. Effects of picloram and tebuthiuron pellets on sand shinnery oak communities. J. Range Manage. 32:196-200.
- 205. Pieuchot, M., Perrin-Ganier, C., Portal, J.-M. and Schiavon, M. 1996. Study on the mineralization and degradation of isoproturon in three soils. Chemosphere 33:467-478
- 206. Polacco J.C., 1977. Is nickel a universal component of plant ureases? Plant Sci. Lett. 10: 249-255.
- 207. Ponge, J.F., Bandyopadhyaya, I., and Marchetti, V., 2002. Interaction between humus form and herbicide toxicity to Collembola (Hexapoda). Applied Soil Ecology 20:239-253"

- 208. Potter, C.S., Meyer, R.E., 1990. The role of soil biodiversity in sustainable dryland farming systems. Adv. Soil Sci. 13, 241–251.
- 209. Prado, A.G.S. and C. Airoldi. 2001. The effect of the herbicide diuron on soil microbial activity. Pest. Manag. Sci. 57:640-644.
- 210. Prosser, J.I., 1989. Autotrophic nitrification in bacteria. Advances in Microbial Physiology 30, 125–180.
- 211. Quince, C., Curtis, T.P., Sloan, W.T., 2008. The rational exploration of microbial diversity. ISME Journal 2, 997–1006.
- 212. Racke, K.D., Coats, J.L. (Eds.), 1990. Enhanced Biodegradation of Pesticides in the Environment. American Chemical Society Symposium Series, vol. 426. p. 302.
- 213. Rebecchi, L., Sabatini, M.A., Cappi, C., Grazioso, P., Vicari, A., Dinelli, G. and Bertolini, D., 2000. Effects of a sulphonylurea herbicide on soil microarthropods. Biol. Fertil. Soils 30: 312-317.
- 214. Reddy, K.N., Singh, M., Alva, A.K.: 1992. 'Sorption and leaching of bromacil and simazine in Florida flatwoods soils. Bull. Environ. Contam.Toxico1. 48:662-670.
- 215. Rejon A, Garcia-Romera I, Ocampo JA, and Bethlenfalvay GJ., 1997. Mycorrhizal fungi influence competition in a wheat-ryegrass association treated with the herbicide diclofop. Appl Soil Ecol 7:51-57.
- 216. Rhodes, R.C., Belasco, LJ., and Pease, H.L.: 1970. Determination of mobility and adsorption of agrochemicals on soils. J. Agric. Food Chem.. 18, 524-528.
- 217. Riepert, F., & Kula, C., 1996. Development of laboratory methods for testing effects of chemicals and pesticides on Collembola and earthworms. Parey, Berlin, 81 pp.
- 218. Riffaldi, R., Saviozzi, A., Levi-Minzi, R., and Cardelli, R.: 2002. Biochemical properties of a Mediterranean soil as affected by long-term crop management systems. Soil Tillage Research 67: 109- 114.
- 219. Rillig M.C., 2004. Arbuscular mycorrhizae, glomalin, and soil aggregation. Can JSoil Sci 84:355–363
- 220. Rillig M.C., and Mummney D., 2006. Mycorrhizas and soil structure. New Phytologist 171:41–53
- 221. Rippka R, & Stanier RY. 1978. The effects of anaerobiosis on nitrogenase synthesis and heterocyst development by nostocacean cyanobacteria. Journal of General Microbiology 105 (1): 83-94.

- 222. Roberts, S.J., Walker, A., Parekh, N.R., Welch, S.J., Waddington, M.J., 1993. Studies on a mixed bacterial culture from soil which degrades the herbicide linuron. Pesticide Science 39, 71-78.
- 223. Roeth, F.W., 1986. Enhanced herbicide degradation in soil with repeat application. Reviews in Weed Science 2: 45-65.
- 224. Romero, E., Fernandez-Bayo, J., Castillo, J.M., and Nogales, D.R., 2010. Enzyme activities and diuron persistence in soil amended with vermicompost derived from spent grape marc and treated with urea. Applied Soil Ecology 44:198–204
- 225. Ros, M., Goberna, M., Moreno, J.L. Hernandez, T. Garcia, C., Insam, H., and Pascual, J.A., 2006. Molecular and physiological bacterial diversity of a semi-arid soil contaminated with different levels of formulated atrazine. Applied Soil Ecology 34;93–102
- 226. Rosner M, Yaasur IT, Hadas A, Russo D, and Yaron B., 1999. Leaching of tebuthylazine and bromacil through field soils. Water Air Soil Pollut. 113: 319-335.
- 227. Ross DJ, Roberts H'S., 1968. A study of activities of enzymes hydrolysing sucrose and starch and of oxygen uptake in a sequence of soils under tussock grassland. J. Soil Sci. 19: 186-196.
- 228. Ross J.A. and Tweedy B.G., 1973, Degradation of four phenylurea herbicides by mixed populations of microorganisms from two soil types, Soil Biol. Biochem., 5:739-745.
- 229. Russo, D., Tauber-Yasur, I., Laufer, A,, Yaron, B.: 1998,. Numerical analysis of fieldscale transport of bromacil. Adv. Water Resources 21,637-647.
- 230. Saiki RK, Gelfand DH, Stoffel S, Scharf SJ, Higuchi R, Horn GT, Mullis KB, Erlich HA., 1988. Primer-directed enzymatic amplification of DNA with a thermostable DNA-polymerase. Science 239:487-491
- 231. Sanders P, Wardle D, Rahman A., 1996. Persistence of bromacil in soils with different management histories. Proc. 49th N.Z. Plant Protection Conf. 1996: 207-211
- 232. Sannino, F. and Gianfreda, L., 2001. Pesticide influence on soil enzymatic activities. Chemosphere 45: 417-425
- 233. Schäffer A., 1993. Pesticide effects on enzyme activities in the soil ecosystem. In: Soil Biochemistry. (Ed. J.M. Bollag, G. Stotzky). M.Dekker, Inc. New York, Basel, Hong Kong, 8, 273-340.

- 234. Schloter, M., Dilly, O., and Munch, J.C.: 2003. Indicators for evaluating soil quality. *Agric. Ecosyst. Environ.* 98: 255-262.
- 235. Scifres, CJ., J.L Mutz, & W.T. Hamilton. 1979. Control of mixed brush with tebuthiuron. J. Range Manage. 32:155-158.
- 236. Sebiomo, A., Ogundero, V.W. & Bankole, S.A. 2011. Effect of four herbicides on microbial population, organic matter and dehydrogenase activity. African Journal of Biotechnology. 10: 770-778.
- Seghers, D., Verthe, K., Reheul, D., Bulcke, R., Siciliano, S.D., Verstraete, W., & Top, E.M., 2003. Effect of long-term herbicide applications on the bacterial community structure and function in an agricultural soil. FEMS Microbiology Ecology 46: 139-146
- 238. Séguin A, & Lalonde M. 1989. Detection of pectolytic activity and pel homologous sequences in Frankia. Plant and Soil 118: 221-229.
- 239. Shelton, D.R., Khader, S., Kams, J.S., & Pogell, B.M., 1996. Metabolism of twelve herbicides by *Streptomyces*. Biodegradation 7: 129-136.
- 240. Sharma, S.R. and Sohi, H.S., 1983. Influence of herbicides on root rot of French beans (*Phaseolus vulgaris* L.), caused by *Rhizoctonia solani*. Zentralbl. Mikrobiol. 138: 357-361.
- 241. Shaxson, T.F.: 1998. Concepts of indicators for assessment of sustainable land use. Adv. Geo. Ecol. 31, 11-19.
- 242. Shelton D.R., Khader S., Kams J.S., & Ogell B.M., 1997. Metabolism of twelve herbicides by Streptomyces. Biodegradation 7, 129-136
- 243. Shetta ND, Al-Shaharani TS, and Abdel-Aal M. 2011. Identification and Characterization of Rhizobium Associated with Woody Legume Trees Grown under Saudi Arabia Condition. American-Eurasian J. Agric. & Environ. Sci. 10 (3): 410-418.
- 244. Shipman, R.D.: 1983, 'Movement and persistence of bromacil in noncultivated soils. Proc. Ann. Meeting of the Northeastern weed Sci. Soc. 37, 110-1 11.
- 245. Siciliano, S.D., Germida, J.J., Banks, K., Greer, C.W., 2003. Changes in microbial community composition and function during a polyaromatic hydrocarbon phytoremediation field trial. Appl. Environ. Microbiol. 69, 483–489.
- 246. Siddiky, Md. Rezaul Karim; Schaller, Jörg; Caruso, Tancredi; Rillig, Matthias C., 2012. Arbuscular mycorrhizal fungi and collembolan non-additively increase soil aggregation. Soil Biology & Biochemistry 47:93-99.

- 247. Singh, M., Achhireddy, N.R., Castle, W.S., 1985. Movement of bromacil and norflurazon in a sandy soil in Florida. B. Environ. Contamin. Toxicol. 35, 279–284.
- 248. Singh HK, Muneer M, Bahneman N., 2002. Photocatalysed degradation of a herbicide derivative, bromacil in aqueous suspension of titanium dioxide. Photochem. Photobiol. Sci. 2: 151-156.
- 249. Singh G. and D. Wright. 1999. Effects of herbicides on nodulation, symbiotic nitrogen fixation, growth and yield of pea (Pisum sativum). J. of Ag. Sci. 133: 21-30.
- 250. Singh G, and Wright D., 2002. *In vitro* studies on the effects of herbicides on the growth of rhizobia. Lett Appl Microbiol 35:12–16
- 251. Singh J, and Singh D K, 2005. Dehydrogenase and phosphomonoesterase activities in groundnut (Arachis hypogaea L.) field after diazinon, imidacloprid and lindane treatments. Chemosphere, 60: 32–42.
- 252. Skujins, J.: 1973. Dehydrogenase: An indicator of biological activities in arid soils. Bull. Ecol. Research Comm. NFR 17,235-241.
- 253. Smith A E and Lanfond G P 1990. Effects of long-term phenoxyalkanoic acid field applications on the rate of microbial degradation. ACS Symposium Series 426: 14-22.
- 254. Staley, J.T., and A. Konopka. 1985. Measurement of in situ activities of nonphotosynthetic microorganisms in aquatic and terrestrial habitats. Annu. Rev. Microbiol. 39:321–346.
- 255. Stepniewski, W., Stepniewska, Z., Wlodarczyk, T., Dabek-Szreniawska, M., Brzezinska, M., Slowinska-Jurkiewicz, A., Przywara, G., 1993. Aeration related properties and their influence on soil biological parameters. International Agrophysics 2–3, 163–173.
- 256. Sommers L. E., Gilmour C. M., Wildung R. E. and Beck S. M. 1981. The effect of water potential on decomposition processes in soils. In Water Potential Relations in Soil Microbiology (J. E. Parr, Ed.), Soil Science Society of America Special.
- 257. Sørensen, S.R. and Aamand, J. 2001. Biodegradation of the phenylurea herbicide isoproturon and its metabolites in agricultural soils. Biodegradation 12, 69-77.
- 258. Sørensen, S.R., Bending, G.D., Jacobsen, C.S., Walker, & Aamand, J., 2003. Microbial degradation of isoproturon and related phenylurea herbicides in and below agricultural fields. FEMS Microbiology Ecology 45 (2003) 1-11.

- 259. Souza, A.P., Ferreira, F.A., Silva, A.A., Cardoso, A.A., Ruiz, H.A., 1999. Respirac\_~ao microbiana do solo sob doses de glyphosate e de imazapyr. Planta Daninha 17:387–398.
- 260. Sprout, S.L., Nelson, L.M. and Germida, J.J.,1992. Influence of metribuzin on the *Rhizobium leguminosarum*-lentil (*Lens culinaris*) symbiosis. Canadian Journal of Microbiology 38, 343–349.
- 261. Tabatabai M.A.,1977. Effect of trace elements on urease activity in soils. Soil Biol. Biochem. 9: 9-13.
- Tabatabai M.A., 1994. Soil enzymes. In: Weaver RW, Angle JS, Bottomley PS (eds) Methods of soil analysis, part 2. Microbiological and biochemical properties. SSSA Book Series No. 5. Soil Sci. Soc. Am. Madison, Wis., pp. 775-833.
- 263. Tejada, M., García-Martínez, A.M., Gómez, I., and Parrado, J., 2010. Application of MCPA herbicide on soils amended with biostimulants: Shorttime effects on soil biological properties. Chemosphere 80:1088–1094.
- 264. Tisdall, J.M., 1994. Possible role of soil microorganisms in aggregation in soils. Plant and Soil 159, 115-121.
- 265. Tisdall JM, Oades JM., 1982. Organic matter and water-stable aggregates. J Soil Sci 33:141–163.
- 266. Tixier, C., Bogaerts, P., Sancelme, M., Bonnemoy, F., Twagilimana, T., Cuer, A., Bohatier, J. and Veschambre, H., 2000. Fungal biodegradation of a phenylurea herbicide, diuron: structure and toxicity of metabolites. Pest Manag. Sci. 56, 455-462.
- 267. Tomlin, C., 1997. The pesticide manual, eleventh edition British Crop Protection Council and the Royal Society of Chemistry, The Bath Press, Bath, UK.
- 268. Torgeson, D.C. and Mee, H., 1967. Microbial degradation of bromacil. Proc. 21<sup>st</sup> Northeastern Weed Control Conf.: 584.
- 269. Torsvik, V., Sorheim, R., and Goksoyr, J., 1996. Total bacterial diversity in soil and sediment communities: a review. Journal of Industrial Microbiology 17, 170–178.
- 270. Trappe, J.M., Molina, R. and Costellano, M., 1984. Reactions of mycorrhizal fungi and mycorrhiza formation to pesticides. Ann. Rev. Phytopathol. 22: 331-359.
- 271. Tu, C.M., 1993. Influence of Ten Herbicides on Activities of Microorganisms and Enzymes in Soil. Bull. Environ. Contam. Toxicol. 51:30-39

- 272. Tu M, Hurd C, and Randall JM. 2001. Weed Control Methods Handbook: Tools and Techniques for Use in Natural Areas. The Nature Conservancy, http://tnc weeds.ucdavis.edu, version: April 2001.
- 273. Tunlid A, and White DC., 1992. Biochemical analysis of biomass, community structure, nutritional status and metabolic activity of microbial communities in soil. Soil Biochem 7:229-262
- 274. Van Driesche, R. G. 1985. Pesticide profiles: Bromacil. Cooperative Extension Service. Department of Entomology, University of Massachusetts. Amherst, MA: Cooperative Extension Service.
- 275. Vargas. R. and Hattori, T (1986) Protozoan predation of bacterial cells in soil aggregates. FEMS Microbiol Ecol 38:233–242
- 276. Vekemans X, Godden B, Pennickx MJ. 1989. Factor analysis of the relationship between several physicochemical and microbial characteristics of some Belgian agricultural soils. Soil Biol. Biochem 21:53-58
- 277. Voets, J.P., Meerschman, P. and Verstraete, W., 1974. Soil microbiological and biochemical effects of long-term atrazine applications. Soil Biol. Biochem. 6: 149-152.
- 278. Vroumsia, T., Steiman, R., Seigle-Murandi, F., Benoit-Guyod, J.-L. and Khadrani, A., 1996. Biodegradation of three substituted phenylurea herbicides (chlortoluron, diuron, and isoproturon) by soil fungi. A comparative study. Chemosphere 33, 2045-2056.
- 279. Walker, A., and Welch, S.J., 1991. Enhanced degradation of some soilapplied herbicides. Weed Research 31, 49-57.
- 280. Walker, A., Welch, S.J., 1992. Further studies of the enhanced biodegradation of some soil-applied herbicides. Weed Research 32:19-27.
- 281. Wall D.H., and Virginia R.A., 1999. Controls on soil biodiversity: insights from extreme environments. Appl Soil Ecol 13:137–150.
- 282. Walley, F., A. Taylor and N. Lupwayi. 2006. Herbicide effects on pulse crop nodulation and nitrogen fixation. Farm Tech 2006 Proceedings. pp. 121-123.
- 283. Wardle D.A., 1995. Impact of disturbance on detritus food webs in agroecosystems of contrasting tillage and weed management practises. Advances in Ecol. Res. 26: 105-185.
- 284. Wardle, D.A., Yeates, G.W., Watson, R.N. and Nicholson, K.S., 1993. Response of the soil microbial biomass and plant litter decomposition to weed management strategies in maize and asparagus cropping systems. Soil Biol. Biochem. 25: 857-868.

- 285. Ware, G.W. 2000. The pesticide book. 5th Edition. Fresno, CA: Thomson Publications. Pp. 193-194.
- 286. Watson AP, van Hook RI, Jackson DR, and Reichle DE 1976. Impact of lead mining and smelting complex on the forest floor litter arthropod fauna in the New Lead Belt Region of Southern Missouri.ORNL/NSF/EATC-30, Oak Ridge National Laboratory.
- 287. Weber, J.B., Best, J.A., Gonese, J.U., 1993. Bioavailability and bioactivity of sorbed organic chemicals. In: Linn, D.M. (Ed.), Sorption and degradation of pesticides and organic chemicals in soil. American Society of Agronomy, Soil Science Society of America, Madison, Wisconsin, USA, pp. 153–196.
- 288. Welp, G. and Brummer, G.W., 1999. Effects of Organic Pollutants on Soil Microbial Activity: The Influence of Sorption, Solubility, and Speciation. Ecotoxicology and Environmental Safety 43, 83-90
- 289. Wenzel WW, Pollak MA, Riedler C, Zischka RR, and Blum WEH., 1995. Influence of site conditions and heavy metals on enzyme activities of forest topsoil. In: Environmental Impact of Soil Component Interactions-Metals, Other Inorganics, and Microbial Activities, (Huang PM, Berthelin J, Bollag JM, McGill WN, Page AL, Eds.) pp. 211-225, CRC, Baton Rouge.
- 290. White, C.S., 1994. Monoterpenes: their effects on ecosystem nutrient cycling. J. Chem. Ecol. 25 20, 1381-1406.
- 291. Whisenant, S.G. and Clary, W.P.: 1987. Tebuthiuron distribution in soils following application., J. Environ. Qual. 16, 397-402.
- 292. Wick B, Kühne RF, and Vlek PLG., 1998. Soil microbiological parameters as indicators of soil quality under improved fallow management systems in southwestern Nigeria. Plant Soil 202: 97-107.
- 293. Widehem, P., Aït-Aïssa, S., Tixier, C., Sancelme, S., Veschambre, H. and Truffaut, N., 2002. Isolation, characterization and diuron transformation capacities of a bacterial strain *Arthrobacter* sp. N2. Chemosphere 46:527-534.
- 294. Wright DA, Killham K, Glover LA, Prosser JI. 1995. Role of pore size location in determining bacterial activity during predation by Protozoa in soil. Appl Environ Microbiol 61:3537–3543.
- 295. Yeomans, J.C. and Bremner, J.M., 1985 Denitrification in soil: Effects of herbicides. Soil Biology and Biochemistry 17:447-452.
- 296. Yang Z, Liu S, Zheng D, and Feng S., 2006. Effects of cadium, zinc and lead on soil enzyme activities. J. Environ. Sci. 18(6): 1135-1141.
- 297. Yueh, L.Y. and Hensley, D.L., 1993. Pesticide effect on acetylene reduction and nodulation by soybean and lima bean. Journal of the American Society for Horticultural Science 118, 73–76.

- 298. Zabaloy, M.C., Garland, J.L. and Gomeza, M.A., 2010. Assessment of the impact of 2,4-dichlorophenoxyacetic acid (2,4-D) on indigenous herbicide-degrading bacteria and microbial community function in an agricultural soil. Applied Soil Ecology 46:240–246.
- 299. Zablotowicz, R.M., Locke, M.A., Gaston, L.A. and Bryson, C.T., 2000. Interactions of tillage and soil depth on £uometuron degradation in a Dundee silt loam soil. Soil Till. Res. 57:61-68.
- 300. Zhang, C., Liu, X., Dong, F., Xu, J., & Zheng, Y., & Li, J., 2010. Soil microbial communities response to herbicide 2,4-dichlorophenoxyacetic acid butyl ester. European Journal of Soil Biology 46:175-180.
- 301. Zhang, C. Xu, J., Liu, X., Dong, F., Kong, Z., Sheng, Y., and Zheng, Y., 2010. Impact of imazethapyr on the microbial community structure in agricultural soils. Chemosphere 81:800–806.
- 302. Zantua, M.I., and Bremmer, J.M., 1975. Production and persistence of urease activity in soils. Soil Biol. Biochem. 8, 369–374.

# 18.3. Publications and references relating to the use of pesticides, their active ingredients and the impact on the environment

- 1 Van Eck, JAJ; Swanepoel, DJ. 2008. Chemical bush control on various invader species, using different arboricides and control methods an analysis. Agricola 2008. Ministry of Agriculture, Water and Forestry. Windhoek, Namibia.
- 2 Bester, FV. 1985. Chemiese Bos-Bestryding. Agricola 1985. Ministry of Agriculture, Water and Forestry. Windhoek, Namibia.
- 3 Honsbein, D; Peacocke, PVC; Joubert, DF. 2009. Incentive scheme for invader bush management A cost benefit analysis (Part 1). Ministry of Agriculture, Water and Forestry. Windhoek, Namibia.
- 4 Bester, FV. Van Wyk, JAP. 1981. Workshop on bush encroachment. Department of Agriculture and Nature Conservation (*Unpublished data*). Windhoek, Namibia.
- 5 Bester, FV. 1999. Major Problem Bush Species and densities in Namibia. Agricola 8:1-3. Ministry of Agriculture, Water and Forestry. Windhoek, Namibia
- 6 Zimmermann, I; Joubert, DF. 2002. A crude quantification of wood that is and can be harvested from bush thickening species in Namibia, Proceedings of the Forestry Research Workshop, Ministry of Environment and Tourism, Windhoek. March 2002.

7	Bester, FV. 2005. <i>Dichapetalum cymosum</i> (Poison-Leaf/Gifblaar) – a never ending problem. Agricola 2005. Ministry of Agriculture, Water and Forestry. P.7-15.
8	AGRA Cooperative, main outlet. 2012. Bessemer Street, Windhoek, Namibia.
9	Lubbe, LG; van Eck, JAJ. 2008. The effectiveness of Chinese Arbroricieds in combating bush encroachment. Agricola 2008. Ministry of Agriculture, Water and Forestry.
10	SABS. 2006. Test Report No. 2418/Z1218.
11	Emmerich, WE. 1985. Tebuthiuron – Environmental Concerns. Journal of Rangelands. Vol. 7, No. 4, February 1985. P. 014-016.
12	Versfeld, WVR. 1988. Die gebruik van Graslan P as onkruiddoder. Agricola 1988. Ministry of Agriculture, Water and Forestry.
1313	ENSR International. 2005. Bromacil, Ecological Risk Assessment, Final Report. Utah State University Digital Commons. Paper 78. http://digitalcommons.usu.edu/govdocs/78
14	EXTONET – Extension Toxicology Network. 1996. Pesticide Information Profiles – Bromacil. Oregon State University.
15	The National Horseracing Authority of Southern Africa, Laborotory. 2009. Contact person: Dr. Schalk de Kock.
16	Pesticide Use by US Federal Agencies in Idaho, Oregon and Washington. June 2005. USA.
17	EXTONET – Extension Toxicology Network. 1993. Pesticide Information Profiles – Tebuthiuron. Oregon State University.
18	ENSR International. 2005. Tebuthiuron, Ecological Risk Assessment, Final Report. Utah State University Digital Commons. Paper 417. http://digitalcommons.usu.edu/govdocs/417
19	Bromacil. 2012 – web search. Toxnet – Toxicolgical Data Network. www.toxnet.nlm.gov
20	Honsbein, D. 2011. Bio-Energy systems for Southern Africa – Benchmarking Namibia and South Africa. PhD Thesis, still unpublished as it is being reviewed. Aston University, Birmingham, UK.
21	Lau, B. Reiner, P. 1993. 100 Years of Agricultural Development in Colonial Namibia – a historical overview of visions and experiments. Archevia 17. The National Archives of Namibia. Windhoek, Namibia. ISBN 0-86976-261-3.

- 22 von Wendorff, G. B. 1985. Gedanken und Vorschläge zur Verminderung der Dornen auf den Südwestafrikanischen Weiden. FAO Expert Report.
- 23 Lubbe, L. 2010. Field Research Findings. Unpublished data. Ministry of Agriculture, Water and Forestry. Windhoek, Namibia.
- 24 University of Hamburg. 2009. Institute of Soil Sciences. Contact person: Prof. Dr Annette Eschenbach.
- 25 US EPA. 1994. RED Facts EPA-738-F-94-006.
- 26 US EPA. 1996. RED Facts EPA-738-F-96-013.
- 27 <u>www.services.gov.za</u>
- 28 Government Gazette of the Republic of Namibia. 1991. Act 21 of 1991. Prevention of Undesirable Residue in Meat Act. Namibia.
- 29 Government Gazette of the Republic of Namibia. 2011. Declaration of Group I substances: Prevention of Undesirable Residue in Meat Act, 1991.
- 30. Dube, S., Lesoli, M.S. and Fatunbi, A.O. 2009. The efficacy and safety of bromacil based herbicide for the control of the invasive bush species in South African rangelands. African Journal of Biotechnology Vol. 8 (9), pp. 1776-1781. <u>http://www.academicjournals.org/AJB. ISSN 1684–5315</u>.
- 31. Chirnside, A.E.M. and Ritter, W.F. 1993. Development of a Solid-Phase Extraction Method for Herbicide Residue Analysis of Soil Samples. Application of Agricultural Analysis in Environmental Studies, ASTM STP 1162. USA. Pp 92-97.
- 32. Cesio, V. Pareja, L. Niell, S. Geis-Asteggiante, L. Böcking, B. García, C. Fernández, Fernández-Alba, R.G. and Heinzen, H. Critical Revision and Development Perspectives of Herbicide Residues Analysis in Agro Ecosystems.
- 33. Tekel, J. And Kovacicova, J. 2001. Chromatographic methods in the determination of herbicide residues in crops, food and environmental samples. Journal of Chromatography. Vol. 643, Issues 1-2, pp. 291-303. Elsevier Publishers.
- 34. Díez1, C. Barrado, E. and Rodríguez, J.A. Chemometric Strategies for the Extraction and Analysis Optimization of Herbicide Residues in Soil Samples.
- 35. Method validation and quality control procedures for herbicide/pesticide residues analysis in food and feed. 2009. European Commission. Document No. SANCO/10684/2009.
- 36. Tebuthiuron Herbicide Fact Sheet. U.S. Department of Energy; Bonneville Power Administration.

- 37. Emmerich, W.E. 1985. Tebuthiuron Environmental Concerns. Journal of Rangelands. Vol. 7, No. 4. pp. 014 016.
- 38. Bromacil Vegetation Management Herbicide Fact Sheet. Washington State, Department of Transportation.
- 39. Reregistration EligibilityDecision (RED) Bromacil. 1996. Prevention, Pesticides and Toxic Substances (7508W). United States Environmental Protection Agency. EPA738-R-96-013.
- 40. www.pesticideinfo.org\chemical\_search.